

Market Operations Report

Rana Mukerji

SENIOR VICE PRESIDENT - MARKET STRUCTURES, NYISO

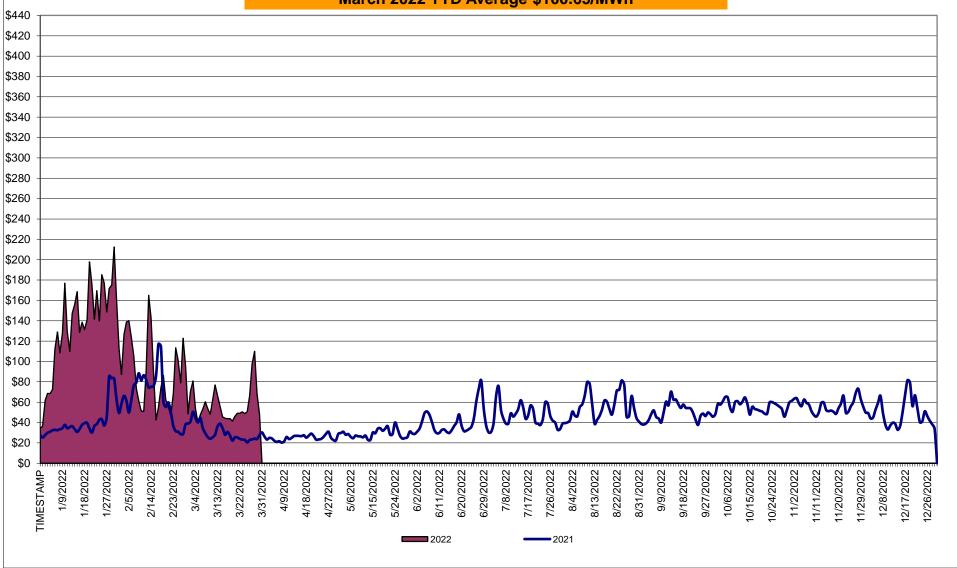
Business Issues Committee Meeting

April 11, 2022 Rensselaer, NY

Market Performance Highlights March 2022

- LBMP for March is \$56.78/MWh; lower than \$94.06/MWh in February 2022 and higher than \$28.59/MWh in March 2021.
 - Day Ahead Load Weighted LBMPs and Real Time Load Weighted LBMPs are lower compared to February.
- March 2022 average year-to-date monthly cost of \$100.65/MWh is a 116% increase from \$46.57/MWh in March 2021.
- Average daily sendout is 390 GWh/day in March; lower than 429 GWh/day in February 2022 and higher than 381 GWh/day in March 2021.
- Natural gas prices are lower and distillate prices are higher compared to the previous month.
 - Natural Gas (Transco Z6 NY) was \$4.47/MMBtu, down from \$6.17/MMBtu in February.
 - Natural gas prices (Transco Z6 NY) are up 99.6% year-over-year.
 - Jet Kerosene Gulf Coast was \$25.68/MMBtu, up from \$19.79/MMBtu in February.
 - Ultra Low Sulfur No.2 Diesel NY Harbor was \$27.02/MMBtu, up from \$20.46/MMBtu in February.
 - Distillate prices are up 105.2% year-over-year.
- Uplift per MWh is higher compared to the previous month.
 - Uplift (not including NYISO cost of operations) is (\$0.09)/MWh; higher than (\$1.77)/MWh in February.
 - Local Reliability Share is \$0.27/MWh, higher than \$0.04/MWh in February.
 - Statewide Share is (\$0.36)/MWh, higher than (\$1.77)/MWh in February.
 - TSA \$ per NYC MWh is \$0.00/MWh.
 - Total uplift costs (Schedule 1 components including NYISO Cost of Operations) are higher than February.

Daily NYISO Average Cost/MWh (Energy & Ancillary Services)* 2021 Annual Average \$47.59/MWh March 2021 YTD Average \$46.57/MWh March 2022 YTD Average \$100.65/MWh

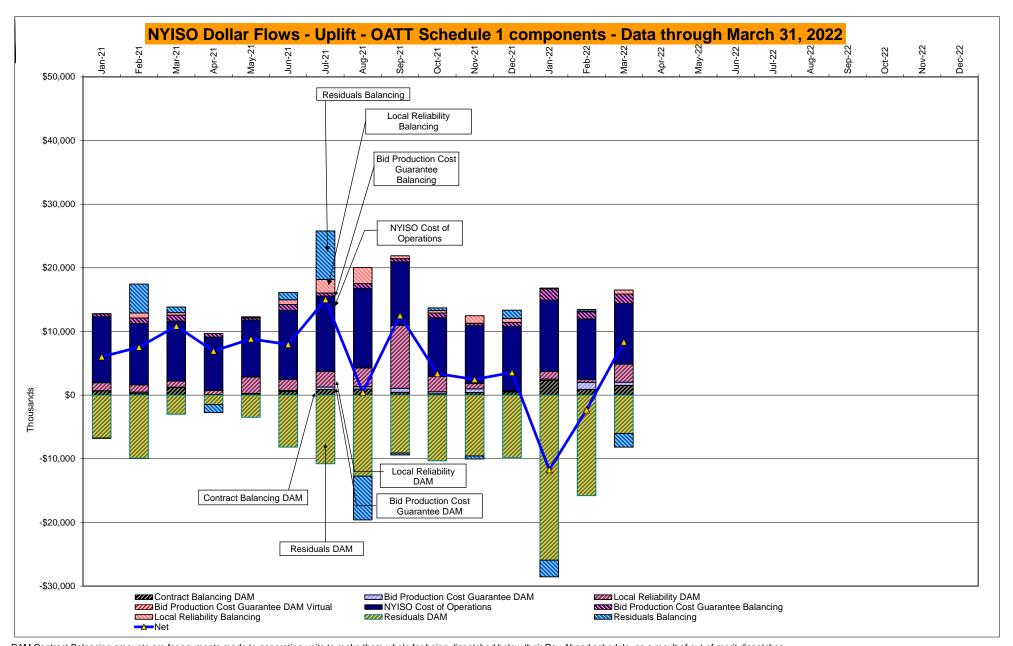


^{*} Excludes ICAP payments.

NYISO Average Cost/MWh (Energy and Ancillary Services) * from the LBMP Customer point of view

LBMP NTAC Reserve Regulation NYISO Cost of Operations FERC Fee Recovery Uplift Uplift: Local Reliability Share Uplift: Statewide Share Voltage Support and Black Start Avg Monthly Cost	January 134.79 1.43 1.26 0.27 0.73 0.07 (1.50) 0.09 (1.59) 0.42	February 94.06 0.95 1.21 0.19 0.72 0.08 (1.73) 0.04 (1.77) 0.41 95.82	March 56.78 1.48 0.83 0.17 0.74 0.09 (0.09) 0.27 (0.36) 0.43 60.34	<u>April</u>	<u>May</u>	<u>June</u>	<u>July</u>	<u>August</u>	September	October	November	December
Avg YTD Cost	137.49	118.36	100.65									
TSA \$ per NYC MWh	0.00	2.98	0.00									
2021	<u>January</u>	<u>February</u>	<u>March</u>	<u>April</u>	<u>May</u>	<u>June</u>	<u>July</u>	August	September	October	November	December
LBMP	37.83	63.70	28.59	22.79	25.72	39.37	45.16	55.48	47.68	52.97	53.92	47.99
NTAC	1.35	1.20	1.26	1.54	2.09	2.05	2.01	1.37	1.23	1.67	2.03	1.40
Reserve	0.49	0.81	0.57	0.56	0.54	0.45	0.44	0.44	0.50	0.75	0.70	0.57
Regulation	0.07	0.13	0.09	0.10	0.08	0.07	0.06	0.05	0.09	0.13	0.15	0.11
NYISO Cost of Operations	0.74	0.74	0.74	0.74	0.76	0.76	0.76	0.76	0.75	0.74	0.75	0.73
FERC Fee Recovery	0.08	0.09	0.09	0.11	0.10	0.08	0.07	0.06	0.08	0.09	0.09	0.08
Uplift	(0.31)	(0.15)	0.11	(0.12)	(0.19)	(0.50)	(0.09)	(0.81)	0.00	(0.59)	(0.58)	(0.48)
Uplift: Local Reliability Share	0.09	0.15	0.11	0.06	0.22	0.17	0.30	0.33	0.78	0.23	0.16	0.05
Uplift: Statewide Share	(0.40)	(0.30)	0.00	(0.18)	(0.41)	(0.68)	(0.39)	(1.14)	(0.78)	(0.81)	(0.74)	(0.53)
Voltage Support and Black Start	0.43	0.43	0.43	0.44	0.44	0.44	0.44	0.44	0.44	0.43	0.44	0.42
Avg Monthly Cost	40.61	66.87	31.81	26.06	29.45	42.65	48.79	57.73	50.70	56.11	57.43	50.76
Avg YTD Cost	40.69	52.99	46.57	42.41	40.10	40.59	42.05	44.63	45.34	46.35	47.29	47.59
TSA \$ per NYC MWh	0.00	0.00	0.00	0.00	0.52	0.90	0.93	0.24	0.56	0.39	0.10	0.00

^{*} Excludes ICAP payments. Market Mitigation and Analysis Prepared: 4/7/2022 12:44 PM



DAM Contract Balancing amounts are for payments made to generating units to make them whole for being dispatched below their Day-Ahead schedule, as a result of out-of-merit dispatches.

DAM Bid Production Cost Guarantees for Virtual Transactions are included in the chart and are shown from the inception of Virtual Transactions. These values are small and cannot be identified on the chart.

DAM residuals consist of both energy and loss revenue collections and payments. By design, there is a net over collection of revenues due to the difference between the marginal losses paid to generation and the average losses charged to loads.

NYISO Markets Transactions

<u>April</u>

May

<u>June</u>

July

August September

March

January February

<u>2022</u>	January	rebluary	Maich	Apili	iviay	Julie	July	August	September	October	Movember	December
Day Ahead Market MWh	14,327,101	12,477,485	12,137,757									
DAM LSE Internal LBMP Energy Sales	57%	56%	59%									
DAM External TC LBMP Energy Sales	7%	8%	3%									
DAM Bilateral - Internal Bilaterals	28%	28%	29%									
DAM Bilateral - Importl/Non-LBMP Market Bilaterals	4%	4%	4%									
DAM Bilateral - Export/Non-LBMP Market Bilaterals	2%	2%	2%									
DAM Bilateral - Wheel Through Bilaterals	2%	2%	2%									
Balancing Energy Market MWh	942,823	742,449	758,386									
Balancing Energy LSE Internal LBMP Energy Sales	88%	83%	76%									
Balancing Energy External TC LBMP Energy Sales	16%	19%	24%									
Balancing Energy Bilateral - Internal Bilaterals	1%	2%	2%									
Balancing Energy Bilateral - Importl/Non-LBMP Market Bilaterals	0%	0%	0%									
Balancing Energy Bilateral - Export/Non-LBMP Market Bilaterals	4%	9%	8%									
Balancing Energy Bilateral - Wheel Through Bilaterals	-9%	-13%	-10%									
Transactions Summary												
LBMP	67%	66%	65%									
Internal Bilaterals	26%	27%	27%									
Import Bilaterals	3%	4%	4%									
Export Bilaterals	2%	2%	2%									
Wheels Through	1%	1%	2%									
Market Share of Total Load	170	1 70	270									
Day Ahead Market	93.8%	94.4%	94.1%									
Balancing Energy +	6.2%	5.6%	5.9%									
Total MWH												
	451	13,219,933 429										
Average Daily Energy Sendout/Month GWh	431	429	390									
2021	lanuary	February	March	Δnril	May	luna	luly	August	Sentember	October	November	December
2021 Day Ahaad Mayket MWh	January	February	<u>March</u>	<u>April</u>	<u>May</u>	<u>June</u>	<u>July</u>	August	September	October	November	December
Day Ahead Market MWh	14,108,848	13,325,329	12,843,278	11,204,262	11,854,214	14,120,662	15,843,724	16,032,238	12,759,550	11,852,213	11,496,431	13,068,538
Day Ahead Market MWh DAM LSE Internal LBMP Energy Sales	14,108,848 60%	13,325,329 59%	12,843,278 56%	11,204,262 55%	11,854,214 56%	14,120,662 61%	15,843,724 65%	16,032,238 64%	12,759,550 61%	11,852,213 59%	11,496,431 60%	13,068,538 57%
Day Ahead Market MWh DAM LSE Internal LBMP Energy Sales DAM External TC LBMP Energy Sales	14,108,848 60% 5%	13,325,329 59% 4%	12,843,278 56% 3%	11,204,262 55% 2%	11,854,214 56% 2%	14,120,662 61% 3%	15,843,724 65% 2%	16,032,238 64% 4%	12,759,550 61% 3%	11,852,213 59% 4%	11,496,431 60% 3%	13,068,538 57% 6%
Day Ahead Market MWh DAM LSE Internal LBMP Energy Sales DAM External TC LBMP Energy Sales DAM Bilateral - Internal Bilaterals	14,108,848 60% 5% 31%	13,325,329 59% 4% 30%	12,843,278 56% 3% 32%	11,204,262 55% 2% 35%	11,854,214 56% 2% 35%	14,120,662 61% 3% 29%	15,843,724 65% 2% 27%	16,032,238 64% 4% 26%	12,759,550 61% 3% 29%	11,852,213 59% 4% 30%	11,496,431 60% 3% 32%	13,068,538 57% 6% 30%
Day Ahead Market MWh DAM LSE Internal LBMP Energy Sales DAM External TC LBMP Energy Sales DAM Bilateral - Internal Bilaterals DAM Bilateral - Importl/Non-LBMP Market Bilaterals	14,108,848 60% 5% 31% 1%	13,325,329 59% 4% 30% 4%	12,843,278 56% 3% 32% 4%	11,204,262 55% 2% 35% 5%	11,854,214 56% 2% 35% 4%	14,120,662 61% 3% 29% 4%	15,843,724 65% 2% 27% 3%	16,032,238 64% 4% 26% 3%	12,759,550 61% 3% 29% 4%	11,852,213 59% 4% 30% 4%	11,496,431 60% 3% 32% 3%	13,068,538 57% 6% 30% 3%
Day Ahead Market MWh DAM LSE Internal LBMP Energy Sales DAM External TC LBMP Energy Sales DAM Bilateral - Internal Bilaterals DAM Bilateral - Importl/Non-LBMP Market Bilaterals DAM Bilateral - Export/Non-LBMP Market Bilaterals	14,108,848 60% 5% 31% 1% 2%	13,325,329 59% 4% 30% 4% 2%	12,843,278 56% 3% 32% 4% 2%	11,204,262 55% 2% 35% 5% 2%	11,854,214 56% 2% 35% 4% 2%	14,120,662 61% 3% 29% 4% 1%	15,843,724 65% 2% 27% 3% 1%	16,032,238 64% 4% 26% 3% 1%	12,759,550 61% 3% 29% 4% 2%	11,852,213 59% 4% 30% 4% 2%	11,496,431 60% 3% 32% 3% 2%	13,068,538 57% 6% 30% 3% 2%
Day Ahead Market MWh DAM LSE Internal LBMP Energy Sales DAM External TC LBMP Energy Sales DAM Bilateral - Internal Bilaterals DAM Bilateral - Importl/Non-LBMP Market Bilaterals DAM Bilateral - Export/Non-LBMP Market Bilaterals DAM Bilateral - Wheel Through Bilaterals	14,108,848 60% 5% 31% 1% 2% 2%	13,325,329 59% 4% 30% 4% 2% 2%	12,843,278 56% 3% 32% 4% 2% 3%	11,204,262 55% 2% 35% 5% 2% 2%	11,854,214 56% 2% 35% 4% 2% 2%	14,120,662 61% 3% 29% 4% 1% 2%	15,843,724 65% 2% 27% 3% 1% 2%	16,032,238 64% 4% 26% 3% 1% 2%	12,759,550 61% 3% 29% 4% 2% 2%	11,852,213 59% 4% 30% 4% 2% 2%	11,496,431 60% 3% 32% 3% 2% 1%	13,068,538 57% 6% 30% 3% 2% 2%
Day Ahead Market MWh DAM LSE Internal LBMP Energy Sales DAM External TC LBMP Energy Sales DAM Bilateral - Internal Bilaterals DAM Bilateral - Importl/Non-LBMP Market Bilaterals DAM Bilateral - Export/Non-LBMP Market Bilaterals DAM Bilateral - Wheel Through Bilaterals Balancing Energy Market MWh	14,108,848 60% 5% 31% 1% 2% 2% 29,179	13,325,329 59% 4% 30% 4% 2% 2% -308,157	12,843,278 56% 3% 32% 4% 2% 3% -70,279	11,204,262 55% 2% 35% 5% 2% 2% 30,603	11,854,214 56% 2% 35% 4% 2% 2% -36,350	14,120,662 61% 3% 29% 4% 1% 2%	15,843,724 65% 2% 27% 3% 1% 2%	16,032,238 64% 4% 26% 3% 1% 2% 454,982	12,759,550 61% 3% 29% 4% 2% 2% 543,392	11,852,213 59% 4% 30% 4% 2% 2% 511,553	11,496,431 60% 3% 32% 3% 2% 1% 639,571	13,068,538 57% 6% 30% 3% 2% 2% 675,223
Day Ahead Market MWh DAM LSE Internal LBMP Energy Sales DAM External TC LBMP Energy Sales DAM Bilateral - Internal Bilaterals DAM Bilateral - Importl/Non-LBMP Market Bilaterals DAM Bilateral - Export/Non-LBMP Market Bilaterals DAM Bilateral - Wheel Through Bilaterals Balancing Energy Market MWh Balancing Energy LSE Internal LBMP Energy Sales	14,108,848 60% 5% 31% 1% 2% 2% 29,179 -215%	13,325,329 59% 4% 30% 4% 2% 2% -308,157 -151%	12,843,278 56% 3% 32% 4% 2% 3% -70,279 -367%	11,204,262 55% 2% 35% 5% 2% 2% 30,603 -456%	11,854,214 56% 2% 35% 4% 2% 2% -36,350 -398%	14,120,662 61% 3% 29% 4% 1% 2% 247,874 53%	15,843,724 65% 2% 27% 3% 1% 2% -367,232 -135%	16,032,238 64% 4% 26% 3% 1% 2% 454,982 82%	12,759,550 61% 3% 29% 4% 2% 2% 543,392 65%	11,852,213 59% 4% 30% 4% 2% 2% 511,553 63%	11,496,431 60% 3% 32% 3% 2% 1% 639,571 74%	13,068,538 57% 6% 30% 3% 2% 2% 675,223 87%
Day Ahead Market MWh DAM LSE Internal LBMP Energy Sales DAM External TC LBMP Energy Sales DAM Bilateral - Internal Bilaterals DAM Bilateral - Importl/Non-LBMP Market Bilaterals DAM Bilateral - Export/Non-LBMP Market Bilaterals DAM Bilateral - Wheel Through Bilaterals Balancing Energy Market MWh Balancing Energy LSE Internal LBMP Energy Sales Balancing Energy External TC LBMP Energy Sales	14,108,848 60% 5% 31% 1% 2% 2% 29,179 -215% 374%	13,325,329 59% 4% 30% 4% 2% 2% -308,157 -151% 59%	12,843,278 56% 3% 32% 4% 2% 3% -70,279 -367% 365%	11,204,262 55% 2% 35% 5% 2% 2% 30,603 -456% 578%	11,854,214 56% 2% 35% 4% 2% 2% -36,350 -398% 440%	14,120,662 61% 3% 29% 4% 1% 2% 247,874 53% 60%	15,843,724 65% 2% 27% 3% 1% 2% -367,232 -135% 41%	16,032,238 64% 4% 26% 3% 1% 2% 454,982 82% 34%	12,759,550 61% 3% 29% 4% 2% 2% 543,392 65% 40%	11,852,213 59% 4% 30% 4% 2% 2% 511,553 63% 39%	11,496,431 60% 3% 32% 3% 2% 1% 639,571 74% 26%	13,068,538 57% 6% 30% 3% 2% 2% 675,223 87% 18%
Day Ahead Market MWh DAM LSE Internal LBMP Energy Sales DAM External TC LBMP Energy Sales DAM Bilateral - Internal Bilaterals DAM Bilateral - Importi/Non-LBMP Market Bilaterals DAM Bilateral - Export/Non-LBMP Market Bilaterals DAM Bilateral - Wheel Through Bilaterals Balancing Energy Market MWh Balancing Energy LSE Internal LBMP Energy Sales Balancing Energy External TC LBMP Energy Sales Balancing Energy Bilateral - Internal Bilaterals	14,108,848 60% 5% 31% 1% 2% 29,179 -215% 374% 49%	13,325,329 59% 4% 30% 4% 2% 2% -308,157 -151% 59% 4%	12,843,278 56% 3% 32% 4% 2% -70,279 -367% 365% 27%	11,204,262 55% 2% 35% 5% 2% 2% 30,603 -456% 578% 34%	11,854,214 56% 2% 35% 4% 2% 2% -36,350 -398% 440% 0%	14,120,662 61% 3% 29% 4% 1% 2% 247,874 53% 60% -1%	15,843,724 65% 2% 27% 3% 1% 2% -367,232 -135% 41% 3%	16,032,238 64% 4% 26% 3% 1% 2% 454,982 82% 34% 3%	12,759,550 61% 3% 29% 4% 2% 2% 543,392 65% 40% 1%	11,852,213 59% 4% 30% 4% 2% 2% 511,553 63% 39% 2%	11,496,431 60% 3% 32% 3% 2% 1% 639,571 74% 26% 2%	13,068,538 57% 6% 30% 3% 2% 2% 675,223 87% 18% 2%
Day Ahead Market MWh DAM LSE Internal LBMP Energy Sales DAM External TC LBMP Energy Sales DAM Bilateral - Internal Bilaterals DAM Bilateral - Importi/Non-LBMP Market Bilaterals DAM Bilateral - Export/Non-LBMP Market Bilaterals DAM Bilateral - Export/Non-LBMP Bilaterals DAM Bilateral - Wheel Through Bilaterals Balancing Energy Market MWh Balancing Energy LSE Internal LBMP Energy Sales Balancing Energy External TC LBMP Energy Sales Balancing Energy Bilateral - Internal Bilaterals Balancing Energy Bilateral - Internal Bilaterals	14,108,848 60% 5% 31% 1% 2% 29,179 -215% 374% 49% 0%	13,325,329 59% 4% 30% 4% 2% 2% -308,157 -151% 59% 4% 0%	12,843,278 56% 3% 32% 4% 2% -70,279 -365% 37% 0%	11,204,262 55% 2% 35% 5% 2% 2% 30,603 -456% 578% 34% 0%	11,854,214 56% 2% 35% 4% 2% 2% -36,350 -398% 440% 0% 0%	14,120,662 61% 3% 29% 4% 1% 2% 247,874 53% 60% -1% 0%	15,843,724 65% 2% 27% 3% 1% 2% -367,232 -135% 41% 3% 0%	16,032,238 64% 4% 26% 3% 1% 2% 454,982 82% 34% 3% 0%	12,759,550 61% 3% 29% 4% 2% 543,392 65% 40% 1% 0%	11,852,213 59% 4% 30% 4% 2% 2% 511,553 63% 39% 2% 1%	11,496,431 60% 3% 32% 32% 2% 1% 639,571 74% 26% 2% 0%	13,068,538 57% 6% 30% 3% 2% 2% 675,223 87% 18%
Day Ahead Market MWh DAM LSE Internal LBMP Energy Sales DAM External TC LBMP Energy Sales DAM Bilateral - Internal Bilaterals DAM Bilateral - Importl/Non-LBMP Market Bilaterals DAM Bilateral - Export/Non-LBMP Market Bilaterals DAM Bilateral - Wheel Through Bilaterals Balancing Energy Market MWh Balancing Energy LSE Internal LBMP Energy Sales Balancing Energy External TC LBMP Energy Sales Balancing Energy Bilateral - Internal Bilaterals Balancing Energy Bilateral - Importl/Non-LBMP Market Bilaterals Balancing Energy Bilateral - Export/Non-LBMP Market Bilaterals	14,108,848 60% 5% 31% 1% 2% 29,179 -215% 374% 49% 0% 50%	13,325,329 59% 4% 30% 4% 2% 2% -308,157 -151% 59% 4% 0% 5%	12,843,278 56% 3% 32% 4% 2% 3-70,279 -367% 365% 27% 0% 32%	11,204,262 55% 2% 35% 5% 2% 2% 30,603 -456% 578% 34% 0% 34%	11,854,214 56% 2% 35% 4% 2% -36,350 -398% 440% 0% 0% 21%	14,120,662 61% 3% 29% 4% 1% 2% 247,874 53% 60% -1% 0% 5%	15,843,724 65% 2% 27% 3% 1% -367,232 -135% 41% 3% 0% 3%	16,032,238 64% 4% 26% 3% 1% 2% 454,982 82% 34% 3% 0% 2%	12,759,550 61% 3% 29% 4% 2% 543,392 65% 40% 1% 0% 4%	11,852,213 59% 4% 30% 4% 2% 511,553 63% 39% 2% 1% 5%	11,496,431 60% 3% 32% 3% 2% 1% 639,571 74% 26% 2% 0% 7%	13,068,538 57% 6% 30% 3% 2% 2% 675,223 87% 18% 2% 0% 8%
Day Ahead Market MWh DAM LSE Internal LBMP Energy Sales DAM External TC LBMP Energy Sales DAM Bilateral - Internal Bilaterals DAM Bilateral - Importi/Non-LBMP Market Bilaterals DAM Bilateral - Export/Non-LBMP Market Bilaterals DAM Bilateral - Export/Non-LBMP Bilaterals DAM Bilateral - Wheel Through Bilaterals Balancing Energy Market MWh Balancing Energy LSE Internal LBMP Energy Sales Balancing Energy External TC LBMP Energy Sales Balancing Energy Bilateral - Internal Bilaterals Balancing Energy Bilateral - Internal Bilaterals	14,108,848 60% 5% 31% 1% 2% 29,179 -215% 374% 49% 0%	13,325,329 59% 4% 30% 4% 2% 2% -308,157 -151% 59% 4% 0%	12,843,278 56% 3% 32% 4% 2% -70,279 -365% 37% 0%	11,204,262 55% 2% 35% 5% 2% 2% 30,603 -456% 578% 34% 0%	11,854,214 56% 2% 35% 4% 2% 2% -36,350 -398% 440% 0% 0%	14,120,662 61% 3% 29% 4% 1% 2% 247,874 53% 60% -1% 0%	15,843,724 65% 2% 27% 3% 1% 2% -367,232 -135% 41% 3% 0%	16,032,238 64% 4% 26% 3% 1% 2% 454,982 82% 34% 3% 0%	12,759,550 61% 3% 29% 4% 2% 543,392 65% 40% 1% 0%	11,852,213 59% 4% 30% 4% 2% 2% 511,553 63% 39% 2% 1%	11,496,431 60% 3% 32% 32% 2% 1% 639,571 74% 26% 2% 0%	13,068,538 57% 6% 30% 3% 2% 2% 675,223 87% 18% 2% 0%
Day Ahead Market MWh DAM LSE Internal LBMP Energy Sales DAM External TC LBMP Energy Sales DAM Bilateral - Internal Bilaterals DAM Bilateral - Importl/Non-LBMP Market Bilaterals DAM Bilateral - Export/Non-LBMP Market Bilaterals DAM Bilateral - Export/Non-LBMP Market Bilaterals DAM Bilateral - Wheel Through Bilaterals Balancing Energy Market MWh Balancing Energy LSE Internal LBMP Energy Sales Balancing Energy External TC LBMP Energy Sales Balancing Energy Bilateral - Internal Bilaterals Balancing Energy Bilateral - Importl/Non-LBMP Market Bilaterals Balancing Energy Bilateral - Export/Non-LBMP Market Bilaterals Balancing Energy Bilateral - Wheel Through Bilaterals Transactions Summary	14,108,848 60% 5% 31% 1% 2% 29,179 -215% 374% 49% 0% 50%	13,325,329 59% 4% 30% 4% 2% 2% -308,157 -151% 59% 4% 0% 5%	12,843,278 56% 3% 32% 4% 2% 3-70,279 -367% 365% 27% 0% 32%	11,204,262 55% 2% 35% 5% 2% 2% 30,603 -456% 578% 34% 0% 34%	11,854,214 56% 2% 35% 4% 2% -36,350 -398% 440% 0% 0% 21%	14,120,662 61% 3% 29% 4% 1% 2% 247,874 53% 60% -1% 0% 5%	15,843,724 65% 2% 27% 3% 1% -367,232 -135% 41% 3% 0% 3%	16,032,238 64% 4% 26% 3% 1% 2% 454,982 82% 34% 3% 0% 2%	12,759,550 61% 3% 29% 4% 2% 543,392 65% 40% 1% 0% 4%	11,852,213 59% 4% 30% 4% 2% 511,553 63% 39% 2% 1% 5%	11,496,431 60% 3% 32% 3% 2% 1% 639,571 74% 26% 2% 0% 7%	13,068,538 57% 6% 30% 3% 2% 2% 675,223 87% 18% 2% 0% 8%
Day Ahead Market MWh DAM LSE Internal LBMP Energy Sales DAM External TC LBMP Energy Sales DAM Bilateral - Internal Bilaterals DAM Bilateral - Importl/Non-LBMP Market Bilaterals DAM Bilateral - Export/Non-LBMP Market Bilaterals DAM Bilateral - Export/Non-LBMP Market Bilaterals DAM Bilateral - Wheel Through Bilaterals Balancing Energy Market MWh Balancing Energy LSE Internal LBMP Energy Sales Balancing Energy External TC LBMP Energy Sales Balancing Energy Bilateral - Internal Bilaterals Balancing Energy Bilateral - Importl/Non-LBMP Market Bilaterals Balancing Energy Bilateral - Export/Non-LBMP Market Bilaterals Balancing Energy Bilateral - Wheel Through Bilaterals	14,108,848 60% 5% 31% 1% 2% 29,179 -215% 374% 49% 0% 50%	13,325,329 59% 4% 30% 4% 2% 2% -308,157 -151% 59% 4% 0% 5%	12,843,278 56% 3% 32% 4% 2% 3-70,279 -367% 365% 27% 0% 32%	11,204,262 55% 2% 35% 5% 2% 2% 30,603 -456% 578% 34% 0% 34%	11,854,214 56% 2% 35% 4% 2% -36,350 -398% 440% 0% 0% 21%	14,120,662 61% 3% 29% 4% 1% 2% 247,874 53% 60% -1% 0% 5%	15,843,724 65% 2% 27% 3% 1% -367,232 -135% 41% 3% 0% 3%	16,032,238 64% 4% 26% 3% 1% 2% 454,982 82% 34% 3% 0% 2%	12,759,550 61% 3% 29% 4% 2% 543,392 65% 40% 1% 0% 4%	11,852,213 59% 4% 30% 4% 2% 511,553 63% 39% 2% 1% 5%	11,496,431 60% 3% 32% 3% 2% 1% 639,571 74% 26% 2% 0% 7%	13,068,538 57% 6% 30% 3% 2% 2% 675,223 87% 18% 2% 0% 8%
Day Ahead Market MWh DAM LSE Internal LBMP Energy Sales DAM External TC LBMP Energy Sales DAM Bilateral - Internal Bilaterals DAM Bilateral - Importl/Non-LBMP Market Bilaterals DAM Bilateral - Export/Non-LBMP Market Bilaterals DAM Bilateral - Export/Non-LBMP Market Bilaterals DAM Bilateral - Wheel Through Bilaterals Balancing Energy Market MWh Balancing Energy LSE Internal LBMP Energy Sales Balancing Energy External TC LBMP Energy Sales Balancing Energy Bilateral - Internal Bilaterals Balancing Energy Bilateral - Importl/Non-LBMP Market Bilaterals Balancing Energy Bilateral - Export/Non-LBMP Market Bilaterals Balancing Energy Bilateral - Wheel Through Bilaterals Transactions Summary	14,108,848 60% 5% 31% 1% 2% 29,179 -215% 374% 49% 0% 50% -158%	13,325,329 59% 4% 30% 4% 2% 2% -308,157 -151% 59% 4% 0% 5% -17%	12,843,278 56% 3% 32% 4% 2% 3% -70,279 -367% 365% 27% 0% 32% -158%	11,204,262 55% 2% 35% 5% 2% 2% 30,603 -456% 578% 34% 0% 34% -90%	11,854,214 56% 2% 35% 4% 2% -36,350 -398% 440% 0% 0% 21% -163%	14,120,662 61% 3% 29% 4% 1% 2% 247,874 53% 60% -1% 0% 5%	15,843,724 65% 2% 27% 3% 1% 2% -367,232 -135% 41% 3% 0% 3% -11%	16,032,238 64% 4% 26% 3% 1% 2% 454,982 82% 34% 3% 0% 2% -21%	12,759,550 61% 3% 29% 4% 2% 2% 543,392 65% 40% 1% 0% 4% -9%	11,852,213 59% 4% 30% 4% 2% 2% 511,553 63% 39% 2% 1% 5% -10%	11,496,431 60% 3% 32% 3% 2% 1% 639,571 74% 26% 2% 0% 7% -8%	13,068,538 57% 6% 30% 3% 2% 2% 675,223 87% 18% 2% 0% 8% -15%
Day Ahead Market MWh DAM LSE Internal LBMP Energy Sales DAM External TC LBMP Energy Sales DAM Bilateral - Internal Bilaterals DAM Bilateral - Importl/Non-LBMP Market Bilaterals DAM Bilateral - Export/Non-LBMP Market Bilaterals DAM Bilateral - Export/Non-LBMP Market Bilaterals DAM Bilateral - Wheel Through Bilaterals Balancing Energy Market MWh Balancing Energy LSE Internal LBMP Energy Sales Balancing Energy External TC LBMP Energy Sales Balancing Energy Bilateral - Internal Bilaterals Balancing Energy Bilateral - Importl/Non-LBMP Market Bilaterals Balancing Energy Bilateral - Export/Non-LBMP Market Bilaterals Balancing Energy Bilateral - Wheel Through Bilaterals Transactions Summary LBMP	14,108,848 60% 5% 31% 1% 2% 29,179 -215% 374% 49% 0% -158%	13,325,329 59% 4% 30% 4% 2% 2% -308,157 -151% 59% 4% 0% 5% -17%	12,843,278 56% 3% 32% 4% 2% 3% -70,279 -367% 365% 27% 0% 32% -158%	11,204,262 55% 2% 35% 5% 2% 2% 30,603 -456% 578% 34% -90%	11,854,214 56% 2% 35% 4% 2% 2% -36,350 -398% 440% 0% 0% 21% -163%	14,120,662 61% 3% 29% 4% 1% 2% 247,874 53% 60% -1% 0% 5% -17%	15,843,724 65% 2% 27% 3% 1% 2% -367,232 -135% 41% 3% 0% 3% -11%	16,032,238 64% 4% 26% 3% 1% 2% 454,982 82% 34% 3% 0% -21%	12,759,550 61% 3% 29% 4% 2% 2% 543,392 65% 40% 1% 0% 4% -9%	11,852,213 59% 4% 30% 4% 2% 2% 511,553 63% 39% 2% 1% 5% -10%	11,496,431 60% 3% 32% 3% 2% 1% 639,571 74% 26% 2% 0% 7% -8%	13,068,538 57% 6% 30% 3% 2% 2% 675,223 87% 18% 2% 0% 8% -15%
Day Ahead Market MWh DAM LSE Internal LBMP Energy Sales DAM External TC LBMP Energy Sales DAM Bilateral - Internal Bilaterals DAM Bilateral - Importl/Non-LBMP Market Bilaterals DAM Bilateral - Export/Non-LBMP Market Bilaterals DAM Bilateral - Wheel Through Bilaterals Balancing Energy Market MWh Balancing Energy LSE Internal LBMP Energy Sales Balancing Energy External TC LBMP Energy Sales Balancing Energy Bilateral - Internal Bilaterals Balancing Energy Bilateral - Export/Non-LBMP Market Bilaterals Balancing Energy Bilateral - Export/Non-LBMP Market Bilaterals Balancing Energy Bilateral - Wheel Through Bilaterals Transactions Summary LBMP Internal Bilaterals	14,108,848 60% 5% 31% 1% 2% 29,179 -215% 374% 49% 0% -158%	13,325,329 59% 4% 30% 4% 2% 2% -308,157 -151% 59% 4% 0% 5% -17% 62% 31%	12,843,278 56% 3% 32% 4% 2% 3% -70,279 -367% 365% 27% 0% 32% -158% 59% 33%	11,204,262 55% 2% 35% 5% 2% 2% 30,603 -456% 578% 34% -90%	11,854,214 56% 2% 35% 4% 2% 2% -36,350 -398% 440% 0% 0% 21% -163%	14,120,662 61% 3% 29% 4% 1% 2% 247,874 53% 60% -1% 0% 5% -17%	15,843,724 65% 2% 27% 3% 1% 2% -367,232 -135% 41% 3% 0% 3% -11%	16,032,238 64% 4% 26% 3% 1% 2% 454,982 82% 34% 0% -21% 69% 25%	12,759,550 61% 3% 29% 4% 2% 2% 543,392 65% 40% 1% 0% 4% -9%	11,852,213 59% 4% 30% 4% 2% 2% 511,553 63% 39% 2% 1% 56 -10%	11,496,431 60% 3% 32% 3% 2% 1% 639,571 74% 26% 2% 0% 7% -8%	13,068,538 57% 6% 30% 3% 2% 2% 675,223 87% 18% 2% 0% 8% -15%
Day Ahead Market MWh DAM LSE Internal LBMP Energy Sales DAM External TC LBMP Energy Sales DAM Bilateral - Internal Bilaterals DAM Bilateral - Importl/Non-LBMP Market Bilaterals DAM Bilateral - Export/Non-LBMP Market Bilaterals DAM Bilateral - Wheel Through Bilaterals Balancing Energy Market MWh Balancing Energy LSE Internal LBMP Energy Sales Balancing Energy External TC LBMP Energy Sales Balancing Energy Bilateral - Internal Bilaterals Balancing Energy Bilateral - Importl/Non-LBMP Market Bilaterals Balancing Energy Bilateral - Export/Non-LBMP Market Bilaterals Balancing Energy Bilateral - Wheel Through Bilaterals Transactions Summary LBMP Internal Bilaterals Import Bilaterals	14,108,848 60% 5% 31% 1% 2% 29,179 -215% 374% 49% 0% -158%	13,325,329 59% 4% 30% 4% 2% 2% -308,157 -151% 59% 4% 0% 5% -17% 62% 31% 4%	12,843,278 56% 3% 32% 4% 2% 3% -70,279 -367% 365% 27% 0% -158% 59% 33% 4%	11,204,262 55% 2% 35% 5% 2% 2% 30,603 -456% 578% 34% 0% 34% -90% 57% 35% 5%	11,854,214 56% 2% 35% 4% 2% 2% -36,350 -398% 440% 0% 0% 21% -163% 58% 35% 4%	14,120,662 61% 3% 29% 4% 1% 2% 247,874 53% 60% -1% 0% 5% -17%	15,843,724 65% 2% 27% 3% 1% 2% -367,232 -135% 41% 3% 0% 3% -11%	16,032,238 64% 4% 26% 3% 1% 2% 454,982 82% 34% 0% -21% 69% 25% 3%	12,759,550 61% 3% 29% 4% 2% 2% 543,392 65% 40% 1% 0% 4% -9%	11,852,213 59% 4% 30% 4% 2% 2% 511,553 63% 39% 2% 1% 5% -10% 64% 28% 4%	11,496,431 60% 3% 32% 3% 2% 1% 639,571 74% 26% 2% 0% 7% -8%	13,068,538 57% 6% 30% 3% 2% 2% 675,223 87% 18% 2% 0% 8% -15% 65% 28% 3%
Day Ahead Market MWh DAM LSE Internal LBMP Energy Sales DAM External TC LBMP Energy Sales DAM Bilateral - Internal Bilaterals DAM Bilateral - Importi/Non-LBMP Market Bilaterals DAM Bilateral - Export/Non-LBMP Market Bilaterals DAM Bilateral - Wheel Through Bilaterals DAM Bilateral - Wheel Through Bilaterals Balancing Energy Market MWh Balancing Energy LSE Internal LBMP Energy Sales Balancing Energy External TC LBMP Energy Sales Balancing Energy Bilateral - Internal Bilaterals Balancing Energy Bilateral - Importi/Non-LBMP Market Bilaterals Balancing Energy Bilateral - Export/Non-LBMP Market Bilaterals Balancing Energy Bilateral - Wheel Through Bilaterals Transactions Summary LBMP Internal Bilaterals Import Bilaterals Export Bilaterals	14,108,848 60% 5% 31% 1% 2% 29,179 -215% 374% 49% 0% 50% -158% 65% 31% 1% 2%	13,325,329 59% 4% 30% 4% 2% 2% -308,157 -151% 59% 4% 0% 5% -17% 62% 31% 4% 2%	12,843,278 56% 3% 32% 4% 2% -70,279 -367% 365% 27% 0% 32% -158% 59% 33% 4% 2%	11,204,262 55% 2% 35% 5% 2% 2% 30,603 -456% 578% 34% 0% 34% -90% 57% 35% 5% 2%	11,854,214 56% 2% 35% 4% 2% -36,350 -398% 440% 0% 0% 21% -163% 58% 35% 4% 2%	14,120,662 61% 3% 29% 4% 1% 247,874 53% 60% -1% 0% 5% -17%	15,843,724 65% 2% 27% 3% 1% 2% -367,232 -135% 41% 3% 0% 31% -11%	16,032,238 64% 4% 26% 3% 1% 454,982 82% 34% 3% 0% -21% 69% 25% 3% 1%	12,759,550 61% 3% 29% 4% 2% 2% 543,392 65% 40% 1% 0% 4% -9%	11,852,213 59% 4% 30% 4% 2% 2% 511,553 63% 39% 2% 1% 5% -10% 64% 28% 4% 2%	11,496,431 60% 3% 32% 3% 2% 1% 639,571 74% 26% 2% 0% 7% -8%	13,068,538 57% 6% 30% 3% 2% 2% 675,223 87% 18% 2% 0% 8% -15% 65% 28% 3% 2%
Day Ahead Market MWh DAM LSE Internal LBMP Energy Sales DAM External TC LBMP Energy Sales DAM Bilateral - Internal Bilaterals DAM Bilateral - Importi/Non-LBMP Market Bilaterals DAM Bilateral - Export/Non-LBMP Market Bilaterals DAM Bilateral - Wheel Through Bilaterals BAI Bilateral - Wheel Through Bilaterals Balancing Energy Market MWh Balancing Energy External TC LBMP Energy Sales Balancing Energy External TC LBMP Energy Sales Balancing Energy Bilateral - Internal Bilaterals Balancing Energy Bilateral - Importi/Non-LBMP Market Bilaterals Balancing Energy Bilateral - Export/Non-LBMP Market Bilaterals Balancing Energy Bilateral - Wheel Through Bilaterals Transactions Summary LBMP Internal Bilaterals Import Bilaterals Export Bilaterals Wheels Through	14,108,848 60% 5% 31% 1% 2% 29,179 -215% 374% 49% 0% 50% -158% 65% 31% 1% 2%	13,325,329 59% 4% 30% 4% 2% 2% -308,157 -151% 59% 4% 0% 5% -17% 62% 31% 4% 2%	12,843,278 56% 3% 32% 4% 2% -70,279 -367% 365% 27% 0% 32% -158% 59% 33% 4% 2%	11,204,262 55% 2% 35% 5% 2% 2% 30,603 -456% 578% 34% 0% 34% -90% 57% 35% 5% 2%	11,854,214 56% 2% 35% 4% 2% -36,350 -398% 440% 0% 0% 21% -163% 58% 35% 4% 2%	14,120,662 61% 3% 29% 4% 1% 247,874 53% 60% -1% 0% 5% -17%	15,843,724 65% 2% 27% 3% 1% 2% -367,232 -135% 41% 3% 0% 31% -11%	16,032,238 64% 4% 26% 3% 1% 454,982 82% 34% 3% 0% -21% 69% 25% 3% 1%	12,759,550 61% 3% 29% 4% 2% 2% 543,392 65% 40% 1% 0% 4% -9%	11,852,213 59% 4% 30% 4% 2% 2% 511,553 63% 39% 2% 1% 5% -10% 64% 28% 4% 2%	11,496,431 60% 3% 32% 3% 2% 1% 639,571 74% 26% 2% 0% 7% -8%	13,068,538 57% 6% 30% 3% 2% 2% 675,223 87% 18% 2% 0% 8% -15% 65% 28% 3% 2%
Day Ahead Market MWh DAM LSE Internal LBMP Energy Sales DAM External TC LBMP Energy Sales DAM Bilateral - Internal Bilaterals DAM Bilateral - Importi/Non-LBMP Market Bilaterals DAM Bilateral - Export/Non-LBMP Market Bilaterals DAM Bilateral - Wheel Through Bilaterals DAM Bilateral - Wheel Through Bilaterals Balancing Energy Market MWh Balancing Energy LSE Internal LBMP Energy Sales Balancing Energy External TC LBMP Energy Sales Balancing Energy Bilateral - Internal Bilaterals Balancing Energy Bilateral - Importi/Non-LBMP Market Bilaterals Balancing Energy Bilateral - Export/Non-LBMP Market Bilaterals Balancing Energy Bilateral - Wheel Through Bilaterals Transactions Summary LBMP Internal Bilaterals Import Bilaterals Export Bilaterals Export Bilaterals Wheels Through	14,108,848 60% 5% 31% 1% 2% 29,179 -215% 374% 49% 0% 50% -158% 65% 31% 1% 2% 2%	13,325,329 59% 4% 30% 4% 2% 2% -308,157 -151% 59% 4% 0% 5% -17% 62% 31% 4% 2% 2%	12,843,278 56% 3% 32% 4% 2% -70,279 -367% 365% 27% 0% 32% -158% 59% 33% 4% 2% 2%	11,204,262 55% 2% 35% 5% 2% 2% 30,603 -456% 578% 34% -90% 57% 35% 5% 2% 2%	11,854,214 56% 2% 35% 4% 2% 2% -36,350 -398% 440% 0% 0% 21% -163% 58% 35% 4% 2% 2%	14,120,662 61% 3% 29% 4% 1% 247,874 53% 60% -1% 0% 5% -17% 65% 29% 3% 2% 1%	15,843,724 65% 2% 27% 3% 1% 26 -367,232 -135% 41% 3% 0% 3% -11% 66% 28% 3% 1%	16,032,238 64% 4% 26% 3% 1% 2% 454,982 82% 34% 3% 0% -21% 69% 25% 3% 1% 1%	12,759,550 61% 3% 29% 4% 2% 2% 543,392 65% 40% 1% 0% 4% -9%	11,852,213 59% 4% 30% 4% 2% 2% 511,553 63% 39% 2% 1% 5% -10% 64% 28% 4% 2% 2%	11,496,431 60% 3% 32% 32% 2% 1% 639,571 74% 26% 2% 0% 7% -8%	13,068,538 57% 6% 30% 3% 2% 675,223 87% 18% 2% 0% 8% -15% 65% 28% 3% 2% 1%
Day Ahead Market MWh DAM LSE Internal LBMP Energy Sales DAM External TC LBMP Energy Sales DAM Bilateral - Internal Bilaterals DAM Bilateral - Importi/Non-LBMP Market Bilaterals DAM Bilateral - Export/Non-LBMP Market Bilaterals DAM Bilateral - Wheel Through Bilaterals DAM Bilateral - Wheel Through Bilaterals Balancing Energy Market MWh Balancing Energy LSE Internal LBMP Energy Sales Balancing Energy External TC LBMP Energy Sales Balancing Energy Bilateral - Internal Bilaterals Balancing Energy Bilateral - Importi/Non-LBMP Market Bilaterals Balancing Energy Bilateral - Export/Non-LBMP Market Bilaterals Balancing Energy Bilateral - Wheel Through Bilaterals Transactions Summary LBMP Internal Bilaterals Import Bilaterals Export Bilaterals Wheels Through Market Share of Total Load Day Ahead Market	14,108,848 60% 5% 31% 1% 2% 29,179 -215% 374% 49% 0% -158% 65% 31% 1% 2% 2%	13,325,329 59% 4% 30% 4% 2% 2% -308,157 -151% 59% 4% 0% 5% -17% 62% 31% 4% 2% 2% 2%	12,843,278 56% 3% 32% 4% 2% -70,279 -367% 365% 27% 0% 32% -158% 59% 33% 4% 2% 2%	11,204,262 55% 2% 35% 5% 2% 2% 30,603 -456% 578% 34% -90% 57% 35% 5% 2% 2% 99.7%	11,854,214 56% 2% 35% 4% 2% -36,350 -398% 440% 0% 21% -163% 58% 35% 4% 2% 2% 100.3% -0.3%	14,120,662 61% 3% 29% 4% 1% 247,874 53% 60% -1% 0% 5% -17% 65% 29% 3% 2% 1%	15,843,724 65% 2% 27% 3% 1% 2% -367,232 -135% 41% 3% 0% 3% -11% 66% 28% 3% 1% 1%	16,032,238 64% 4% 26% 3% 1% 2% 454,982 82% 34% 3% 0% 22% -21% 69% 25% 3% 1% 1%	12,759,550 61% 3% 29% 4% 2% 543,392 65% 40% 4% -9% 66% 27% 4% 2% 2%	11,852,213 59% 4% 30% 4% 2% 2% 511,553 63% 39% 2% 1% 5% -10% 64% 28% 4% 2% 2% 95.9%	11,496,431 60% 3% 32% 32% 3% 2% 1% 639,571 74% 26% 2% 0% 7% -8% 65% 30% 3% 2% 0% 2% 55% 30% 3% 2% 55% 30% 3% 2% 30% 3% 30% 30% 30% 30% 30% 30% 30% 30%	13,068,538 57% 6% 30% 3% 2% 675,223 87% 18% 2% 0% 8% -15% 65% 28% 3% 2% 1% 95.1% 4.9%
Day Ahead Market MWh DAM LSE Internal LBMP Energy Sales DAM External TC LBMP Energy Sales DAM Bilateral - Internal Bilaterals DAM Bilateral - Importi/Non-LBMP Market Bilaterals DAM Bilateral - Export/Non-LBMP Market Bilaterals DAM Bilateral - Export/Non-LBMP Market Bilaterals DAM Bilateral - Wheel Through Bilaterals Balancing Energy Market MWh Balancing Energy LSE Internal LBMP Energy Sales Balancing Energy External TC LBMP Energy Sales Balancing Energy Bilateral - Internal Bilaterals Balancing Energy Bilateral - Importi/Non-LBMP Market Bilaterals Balancing Energy Bilateral - Export/Non-LBMP Market Bilaterals Balancing Energy Bilateral - Wheel Through Bilaterals Transactions Summary LBMP Internal Bilaterals Import Bilaterals Export Bilaterals Wheels Through Market Share of Total Load Day Ahead Market Balancing Energy +	14,108,848 60% 5% 31% 1% 2% 29,179 -215% 374% 49% 0% -158% 65% 31% 1% 2% 2%	13,325,329 59% 4% 30% 4% 2% 2% -308,157 -151% 59% 4% 0% 5% -17% 62% 31% 4% 2% 2% 102.4% -2.4%	12,843,278 56% 3% 32% 4% 2% -70,279 -367% 365% 27% 0% 32% -158% 59% 33% 4% 2% 2%	11,204,262 55% 2% 35% 5% 2% 2% 30,603 -456% 578% 34% -90% 57% 35% 5% 2% 2% 99.7% 0.3%	11,854,214 56% 2% 35% 4% 2% -36,350 -398% 440% 0% 21% -163% 58% 35% 4% 2% 2% 100.3% -0.3%	14,120,662 61% 3% 29% 4% 1% 247,874 53% 60% -1% 0% 5% -17% 65% 29% 3% 2% 1%	15,843,724 65% 2% 27% 3% 1% -367,232 -135% 41% 3% 0% 31% -11% 66% 28% 3% 1% 1%	16,032,238 64% 4% 26% 3% 1% 2% 454,982 82% 34% 3% 0% 22% -21% 69% 25% 3% 1% 1% 25% 3% 1% 25% 25% 3% 1% 25% 25% 25% 25% 25% 25% 25% 25	12,759,550 61% 3% 29% 4% 2% 543,392 65% 40% 4% -9% 66% 27% 4% 2% 2%	11,852,213 59% 4% 30% 4% 2% 511,553 63% 39% 2% 1% 5% -10% 64% 28% 4% 2% 2% 44% 2% 44% 2% 44% 2% 44% 44	11,496,431 60% 3% 32% 32% 3% 2% 1% 639,571 74% 26% 2% 0% 7% -8% 65% 30% 3% 2% 0% 2% 55% 30% 3% 2% 55% 30% 3% 2% 30% 3% 30% 30% 30% 30% 30% 30% 30% 30%	13,068,538 57% 6% 30% 3% 2% 675,223 87% 18% 2% 0% 8% -15% 65% 28% 3% 2% 1% 95.1% 4.9%

Notes: Percent totals may not equal 100% due to rounding. Virtual Transactions are not reflected in this chart.

October November December

2022

⁺ Balancing Energy: Load(MW) purchased at Real Time LBMP.

* The signs for the detail section intuitively reflect the direction of power flow eliminating the use of double negatives when Balancing Energy is negative.

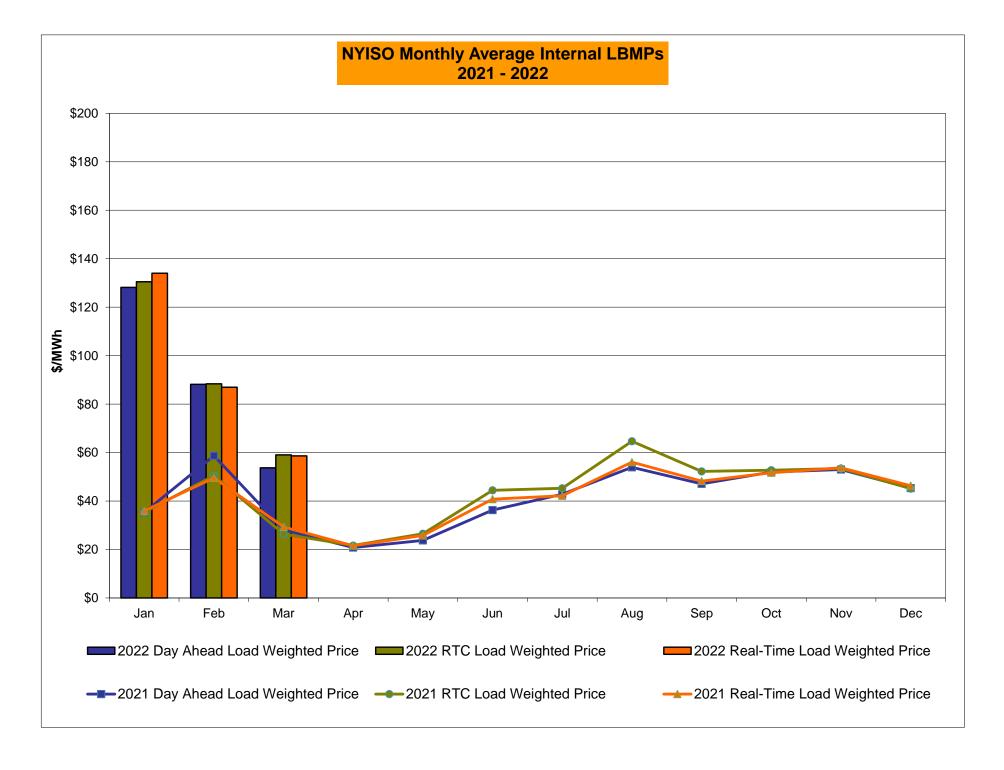
NYISO Markets 2022 Energy Statistics

	<u>January</u>	<u>February</u>	<u>March</u>	<u>April</u>	<u>May</u>	<u>June</u>	<u>July</u>	August September	October November December
DAY AHEAD LBMP									
Price *	\$124.39	\$85.98	\$52.41						
Standard Deviation	\$51.94	\$39.56	\$18.64						
Load Weighted Price **	\$128.16	\$88.17	\$53.69						
RTC LBMP									
Price *	\$127.16	\$85.48	\$57.58						
Standard Deviation	\$77.62	\$55.20	\$38.62						
Load Weighted Price **	\$130.45	\$88.33	\$59.03						
REAL TIME LBMP									
Price *	\$130.43	\$83.85	\$57.00						
Standard Deviation	\$93.35	\$57.99	\$44.52						
Load Weighted Price **	\$133.98	\$86.99	\$58.64						
Average Daily Energy Sendout/Month GWh	451	429	390						

NYISO Markets 2021 Energy Statistics

	<u>January</u>	<u>February</u>	<u>March</u>	<u>April</u>	<u>May</u>	<u>June</u>	<u>July</u>	August	<u>September</u>	October	November	December
DAY AHEAD LBMP	#04.07	#57.00	007.47	000.40	# 00.05	# 00.00	0 40.00	# 50.00	0.45.40	# 50.00	054.00	04404
Price *	\$34.37	\$57.30	\$27.47	\$20.46	\$22.95	\$33.36	\$40.38	\$50.30	\$45.48	\$50.66	\$51.90	\$44.24
Standard Deviation	\$14.58	\$24.48	\$8.23	\$4.58	\$6.28	\$15.88	\$15.56	\$22.37	\$12.42	\$11.04	\$11.83	\$13.72
Load Weighted Price **	\$35.31	\$58.67	\$28.12	\$20.81	\$23.75	\$36.28	\$42.84	\$53.93	\$47.08	\$51.92	\$52.98	\$45.33
RTC LBMP												
Price *	\$34.32	\$49.25	\$25.59	\$21.30	\$25.36	\$39.69	\$42.25	\$58.87	\$50.07	\$51.41	\$52.37	\$44.16
Standard Deviation	\$20.93	\$23.34	\$12.67	\$7.91	\$11.17	\$34.08	\$47.97	\$47.79	\$22.24	\$13.96	\$16.97	\$17.49
Load Weighted Price **	\$35.40	\$50.48	\$26.37	\$21.67	\$26.50	\$44.41	\$45.27	\$64.66	\$52.21	\$52.71	\$53.44	\$45.12
REAL TIME LBMP												
Price *	\$34.59	\$48.22	\$28.06	\$21.10	\$24.62	\$36.58	\$39.61	\$51.46	\$46.37	\$50.41	\$52.52	\$45.13
Standard Deviation	\$29.47	\$26.46	\$26.13	\$10.07	\$10.91	\$25.43	\$26.73	\$37.53	\$18.08	\$14.93	\$20.97	\$23.65
Load Weighted Price **	\$35.89	\$49.57	\$29.33	\$21.55	\$25.78	\$40.76	\$42.20	\$56.04	\$48.21	\$51.66	\$53.68	\$46.29
Average Daily Energy Sendout/Month GWh	427	434	381	354	365	458	483	504	420	373	387	408

<sup>Average zonal load weighted prices.
Average zonal load weighted prices, load weighted in each hour.</sup>

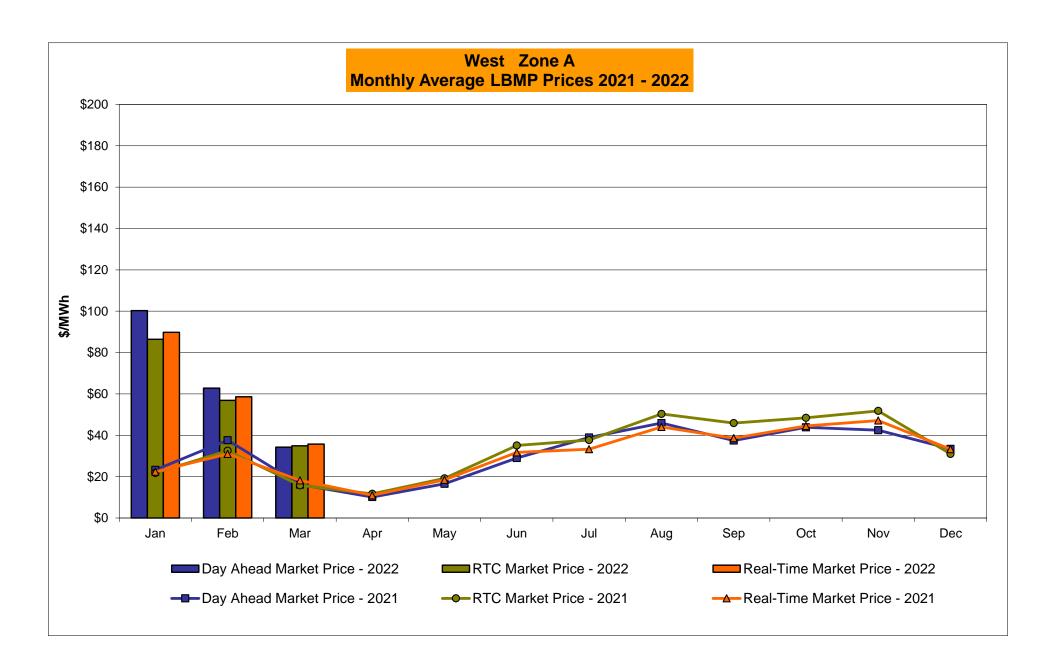


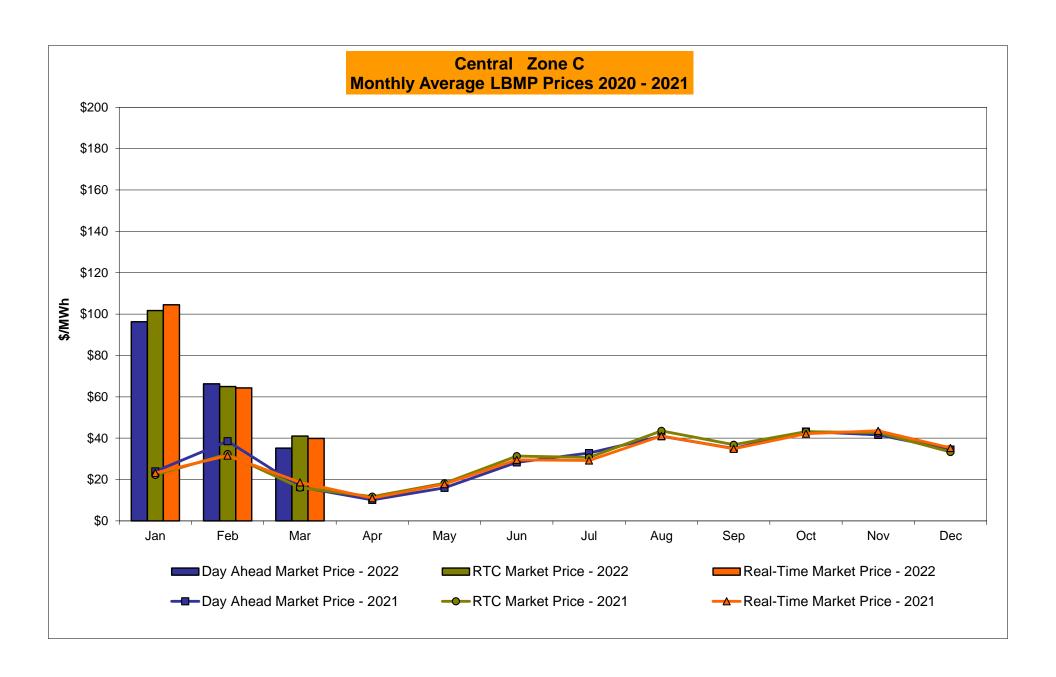
March 2022 Zonal LBMP Statistics for NYISO (\$/MWh)

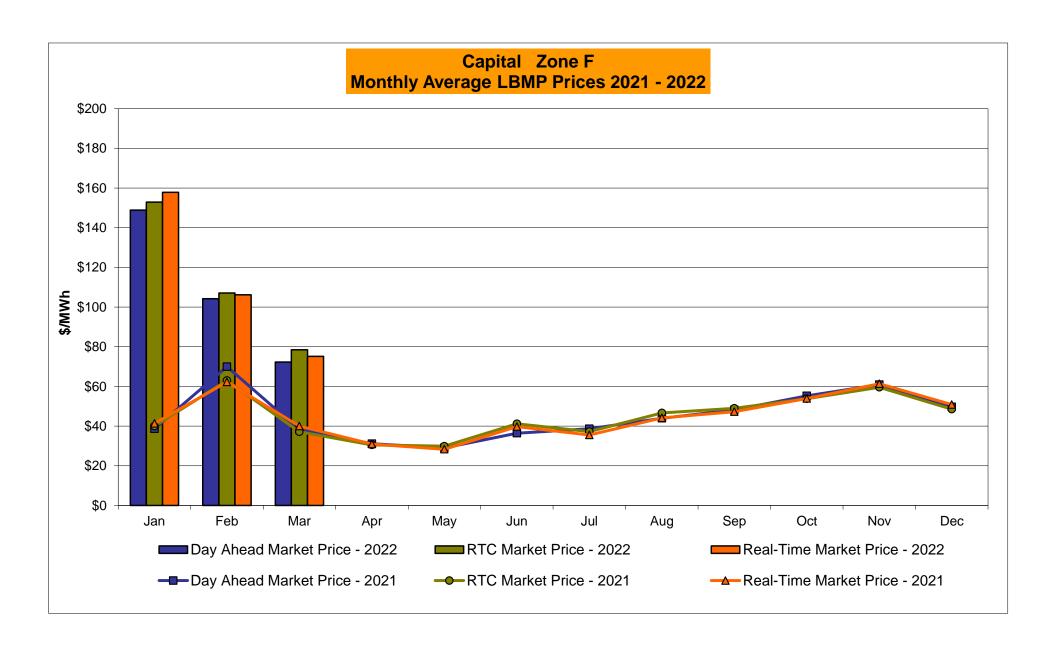
	WEST Zone A	GENESEE Zone B	NORTH Zone D	CENTRAL Zone C	MOHAWK VALLEY Zone E	CAPITAL Zone F	HUDSON VALLEY Zone G	MILLWOOD Zone H	DUNWOODIE Zone I	NEW YORK CITY Zone J	LONG ISLAND Zone K
DAY AHEAD LBMP	<u> </u>					<u> </u>					
Unweighted Price *	34.27	33.55	28.62	35.21	36.66	72.32	59.34	59.53	59.43	59.23	69.38
Standard Deviation	13.40	15.03	16.53	15.22	15.52	33.01	21.74	21.80	21.65	21.17	29.63
RTC LBMP											
Unweighted Price *	34.88	38.45	33.50	41.03	41.57	78.52	62.14	62.45	62.38	61.56	86.26
Standard Deviation	27.16	28.33	29.14	28.85	29.12	93.92	45.34	45.17	44.98	43.77	83.68
REAL TIME LBMP											
Unweighted Price *	35.74	37.67	32.34	39.88	40.73	75.13	62.88	63.56	63.50	62.45	83.03
Standard Deviation	34.62	35.50	36.51	35.77	36.33	76.19	53.36	53.91	53.77	52.47	79.66
		HYDRO	HYDRO			CROSS					
	ONTARIO	QUEBEC	QUEBEC		NEW	SOUND	NORTHPORT-				
	ONTARIO IESO	QUEBEC	_	PJM	NEW ENGLAND	SOUND CABLE	NORWALK	NEPTUNE	LINDEN VFT	HUDSON	Dennison
	IESO	QUEBEC (Wheel)	QUEBEC (Import/Export)	_	ENGLAND	SOUND CABLE Controllable	NORWALK Controllable	Controllable	Controllable	Controllable	Controllable
DAY AUEAD I DMD		QUEBEC	QUEBEC	PJM <u>Zone P</u>		SOUND CABLE	NORWALK				
DAY AHEAD LBMP	IESO Zone O	QUEBEC (Wheel)	QUEBEC (Import/Export) Zone M	Zone P	ENGLAND Zone N	SOUND CABLE Controllable Line	NORWALK Controllable Line	Controllable Line	Controllable Line	Controllable Line	Controllable Line
Unweighted Price *	Zone O 33.02	QUEBEC (Wheel) Zone M	QUEBEC (Import/Export) Zone M 28.89	Zone P 45.82	ENGLAND Zone N 67.14	SOUND CABLE Controllable Line	NORWALK Controllable Line 63.16	Controllable Line 68.54	Controllable Line 50.94	Controllable Line 58.85	Controllable Line 28.40
	IESO Zone O	QUEBEC (Wheel)	QUEBEC (Import/Export) Zone M	Zone P	ENGLAND Zone N	SOUND CABLE Controllable Line	NORWALK Controllable Line	Controllable Line	Controllable Line	Controllable Line	Controllable Line
Unweighted Price *	Zone O 33.02	QUEBEC (Wheel) Zone M	QUEBEC (Import/Export) Zone M 28.89	Zone P 45.82	ENGLAND Zone N 67.14	SOUND CABLE Controllable Line	NORWALK Controllable Line 63.16	Controllable Line 68.54	Controllable Line 50.94	Controllable Line 58.85	Controllable Line 28.40
Unweighted Price * Standard Deviation	Zone O 33.02	QUEBEC (Wheel) Zone M	QUEBEC (Import/Export) Zone M 28.89	Zone P 45.82	ENGLAND Zone N 67.14	SOUND CABLE Controllable Line	NORWALK Controllable Line 63.16	Controllable Line 68.54	Controllable Line 50.94	Controllable Line 58.85	Controllable Line 28.40
Unweighted Price * Standard Deviation RTC LBMP	Zone O 33.02 12.97	QUEBEC (Wheel) Zone M 28.89 16.34	QUEBEC (Import/Export) Zone M 28.89 16.34	Zone P 45.82 12.56	Zone N 67.14 30.33	SOUND CABLE Controllable Line 69.16 30.19	NORWALK Controllable Line 63.16 28.42	Controllable Line 68.54 29.13	Controllable Line 50.94 14.44	Controllable Line 58.85 21.64	Controllable Line 28.40 16.35
Unweighted Price * Standard Deviation RTC LBMP Unweighted Price *	Zone O 33.02 12.97	QUEBEC (Wheel) Zone M 28.89 16.34	QUEBEC (Import/Export) Zone M 28.89 16.34	Zone P 45.82 12.56	ENGLAND Zone N 67.14 30.33	SOUND CABLE Controllable Line 69.16 30.19	NORWALK Controllable Line 63.16 28.42 82.07	Controllable Line 68.54 29.13	Controllable Line 50.94 14.44	Controllable	Controllable Line 28.40 16.35
Unweighted Price * Standard Deviation RTC LBMP Unweighted Price * Standard Deviation	Zone O 33.02 12.97	QUEBEC (Wheel) Zone M 28.89 16.34	QUEBEC (Import/Export) Zone M 28.89 16.34	Zone P 45.82 12.56	ENGLAND Zone N 67.14 30.33	SOUND CABLE Controllable Line 69.16 30.19	NORWALK Controllable Line 63.16 28.42 82.07	Controllable Line 68.54 29.13	Controllable Line 50.94 14.44	Controllable	Controllable Line 28.40 16.35

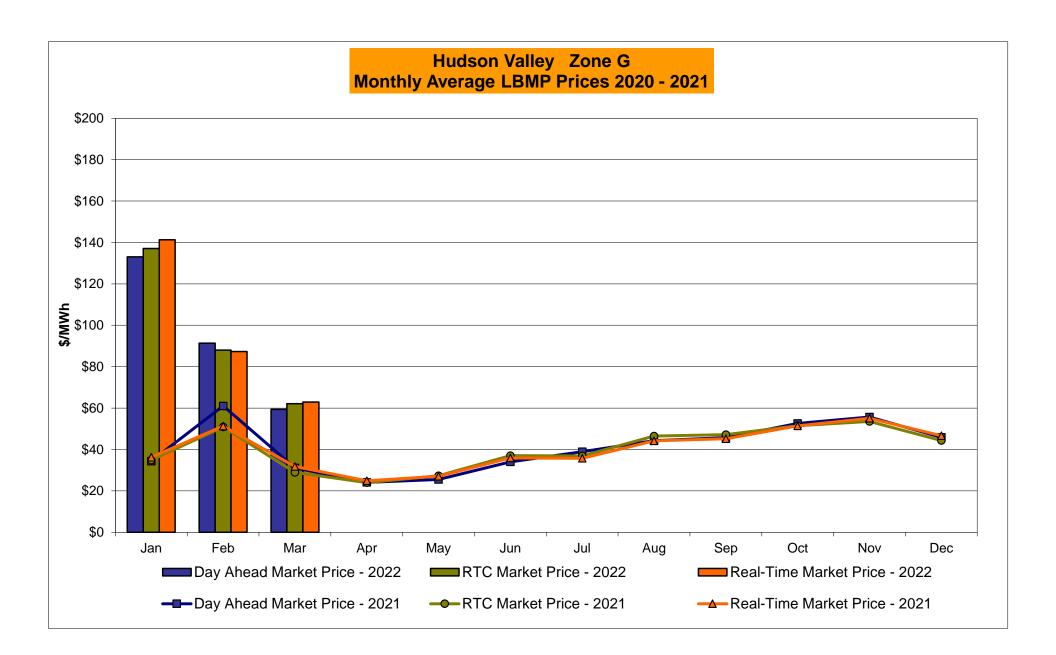
Market Mitigation and Analysis Prepared: 4/7/2022 12:42 PM

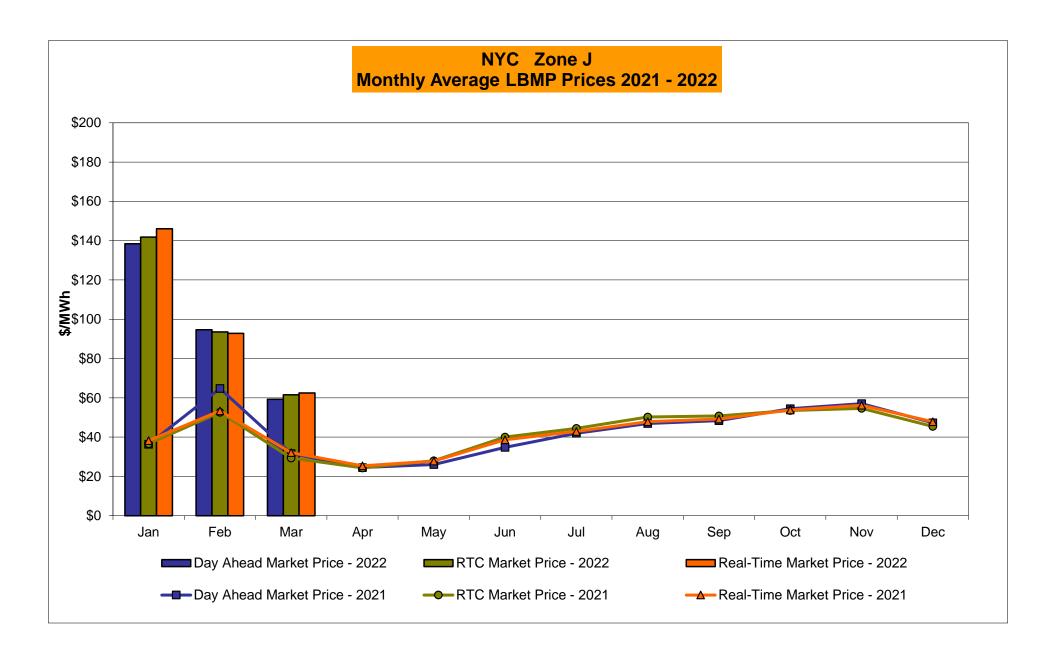
^{*} Straight LBMP averages

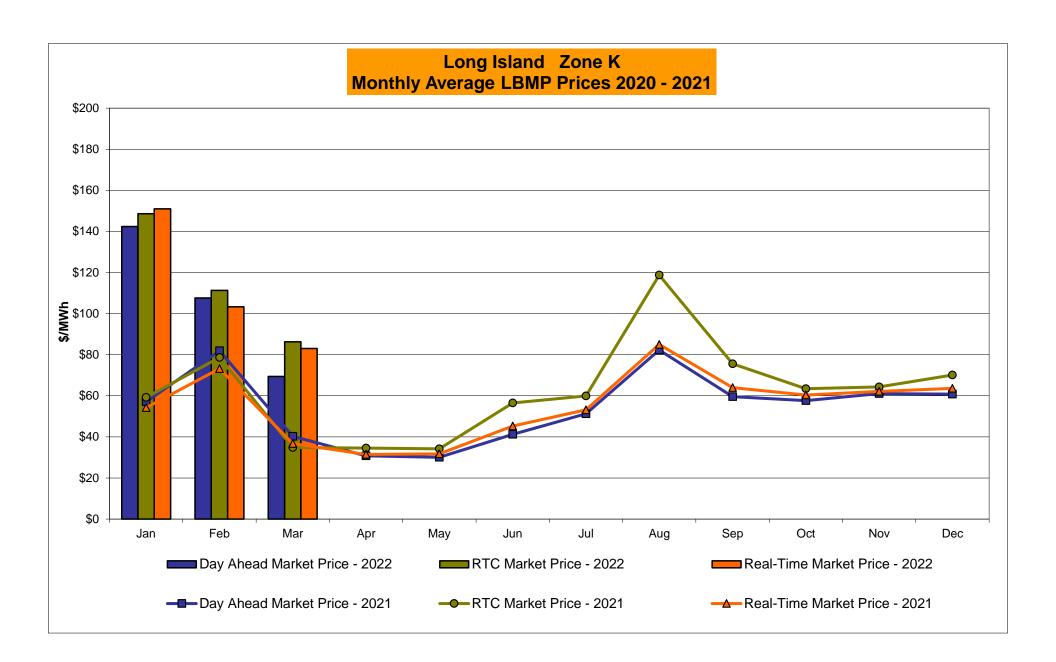


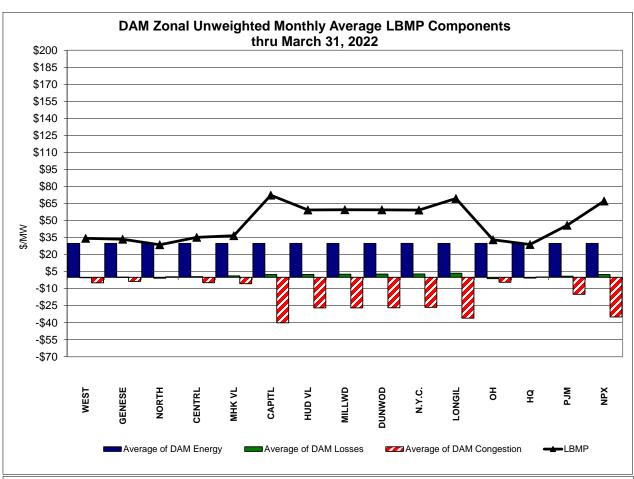


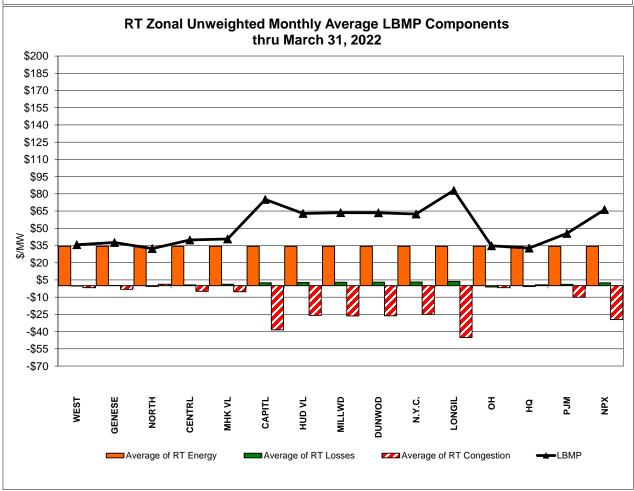




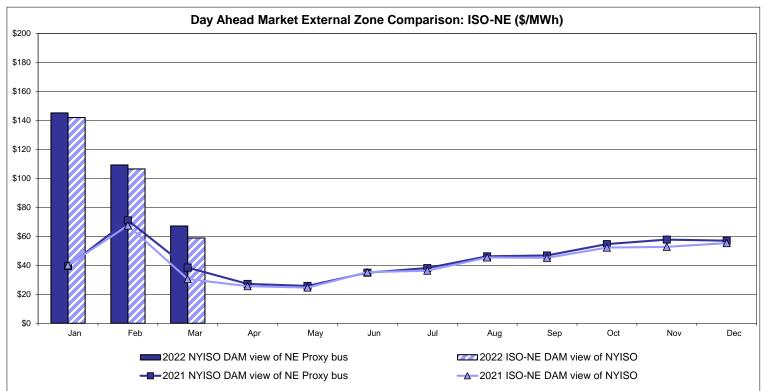


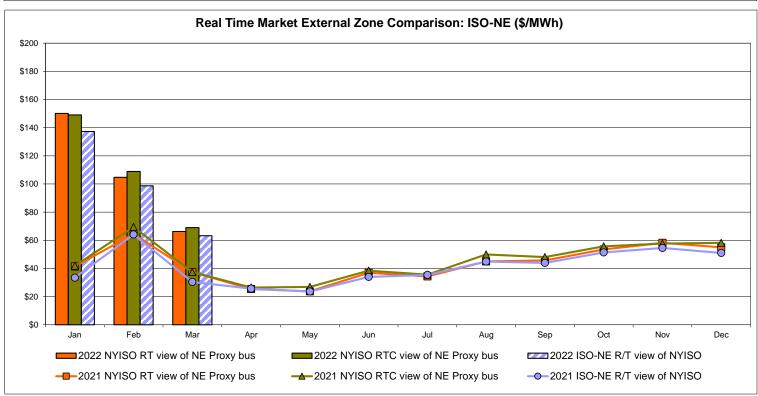




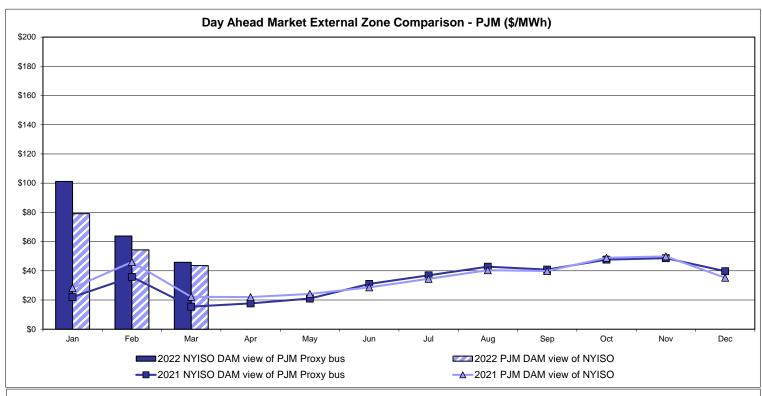


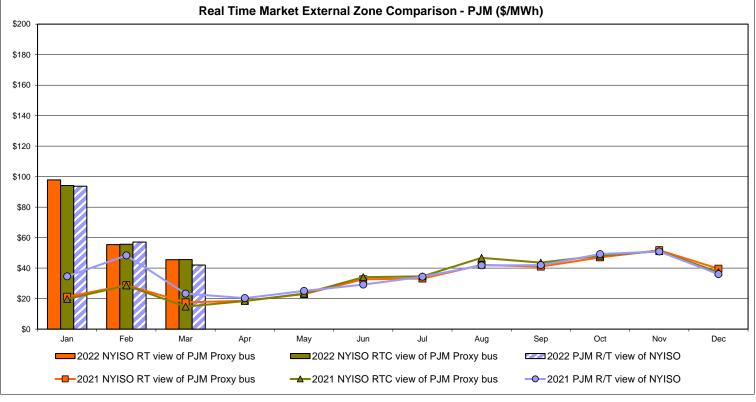
External Comparison ISO-New England



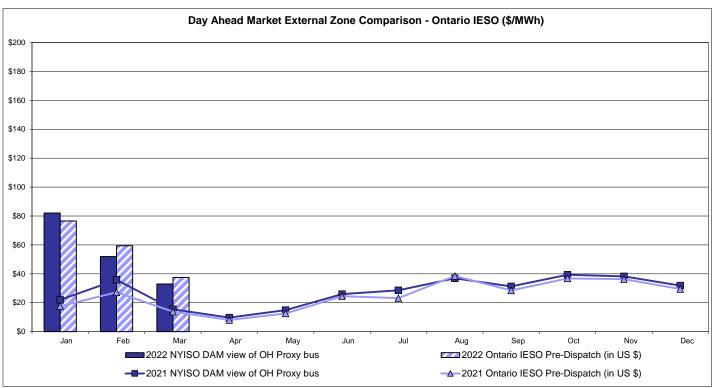


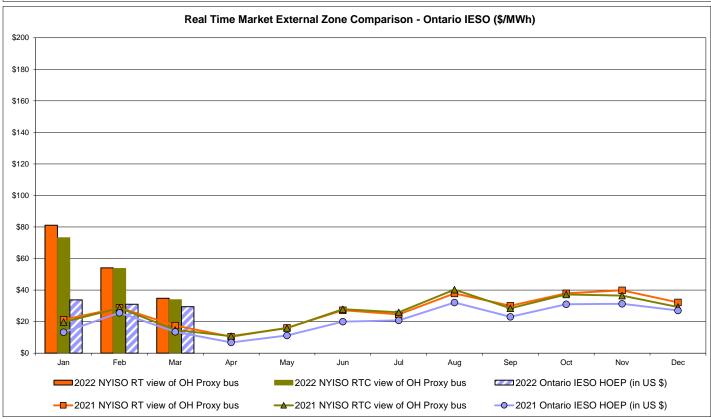
External Comparison PJM





External Comparison Ontario IESO

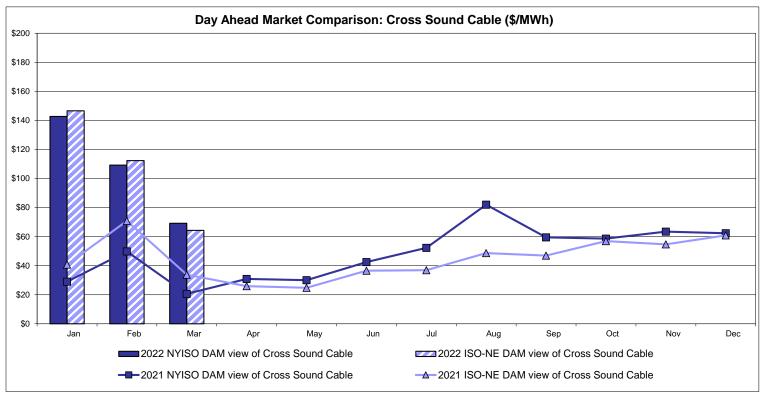


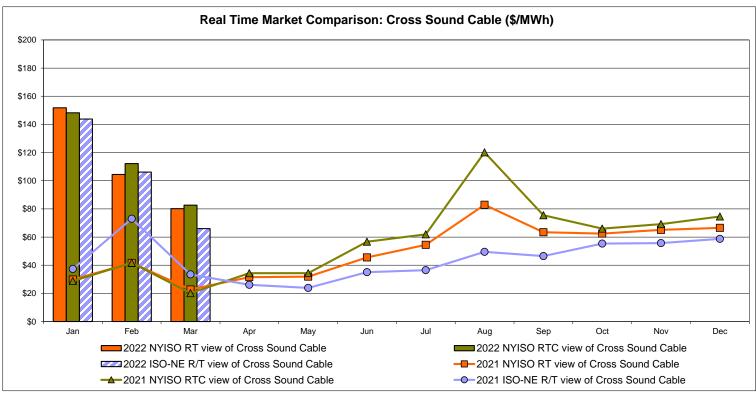


Notes: Exchange factor used for March 2022 was 0.789889415481833 to US

HOEP: Hourly Ontario Energy Price Pre-Dispatch: Projected Energy Price

External Controllable Line: Cross Sound Cable (New England)





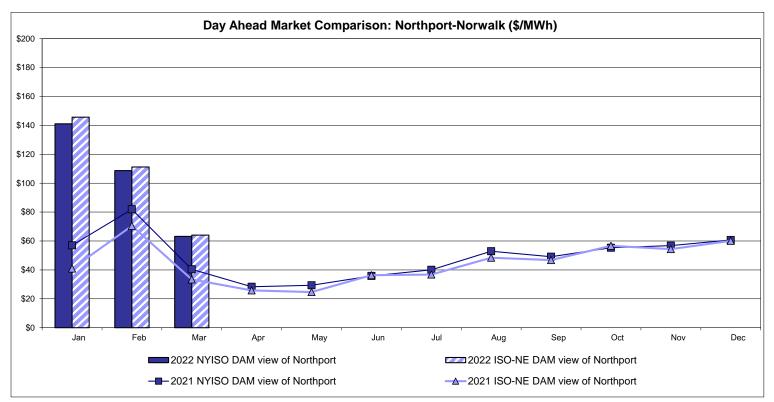
Note:

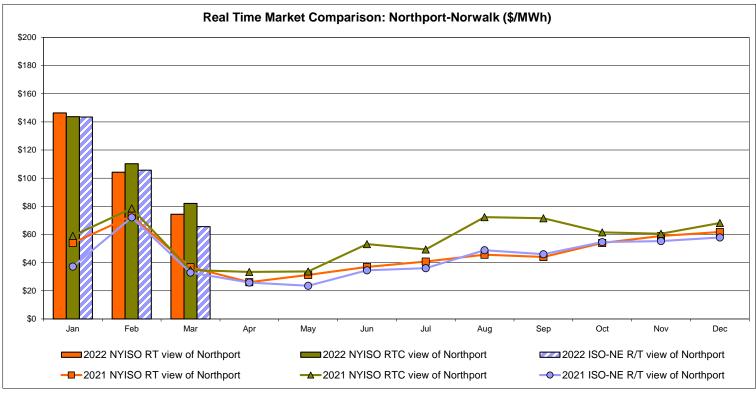
ISO-NE Forecast is an advisory posting @ 18:00 day before.

The DAM and R/T prices at the Shorham 13899 interface are used for ISO-NE.

The DAM and R/T prices at the CSC interface are used for NYISO.

External Controllable Line: Northport - Norwalk (New England)





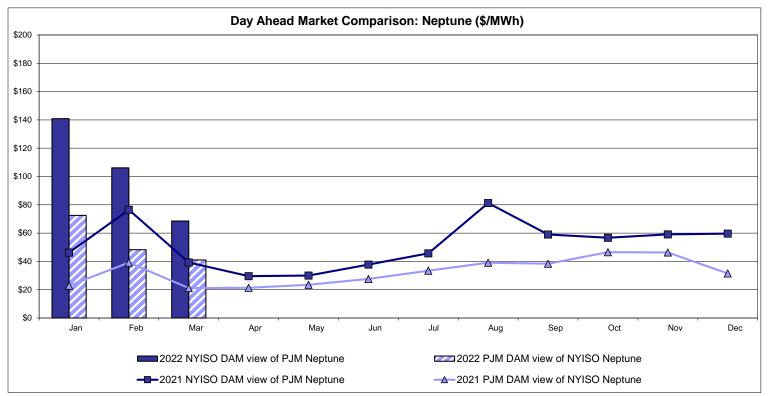
Note:

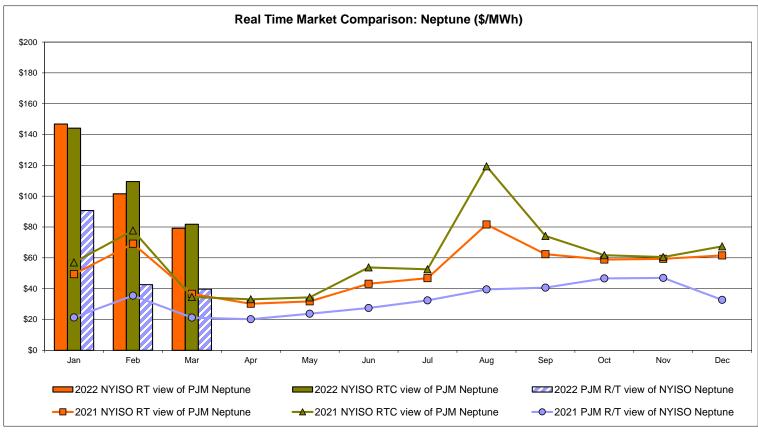
ISO-NE Forecast is an advisory posting @ 18:00 day before.

The DAM and R/T prices at the Northport 138 interface are used for ISO-NE.

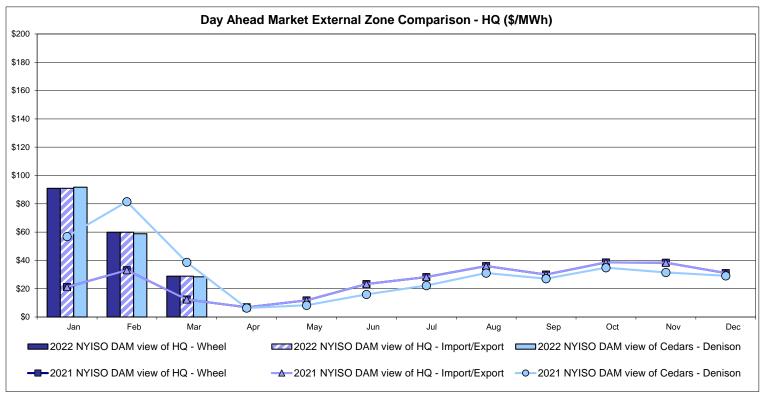
The DAM and R/T prices at the 1385 interface are used for NYISO.

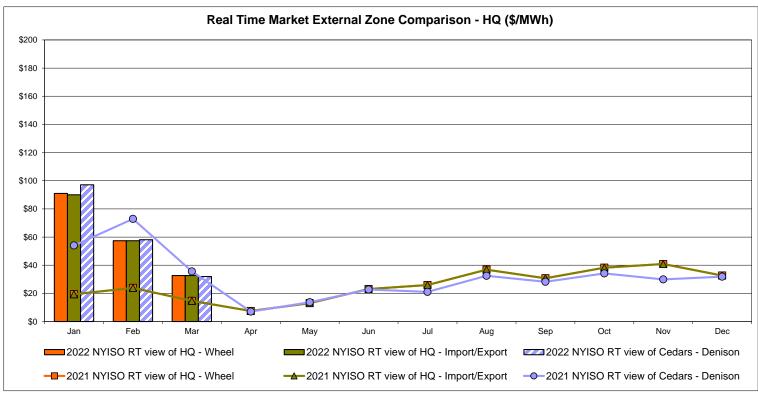
External Controllable Line: Neptune (PJM)





External Comparison Hydro-Quebec

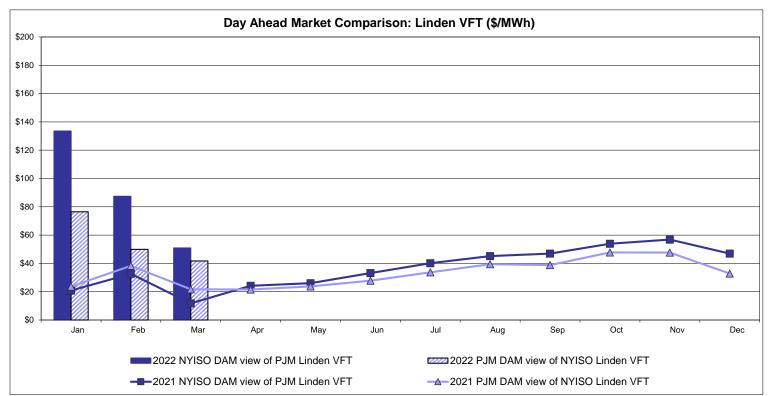


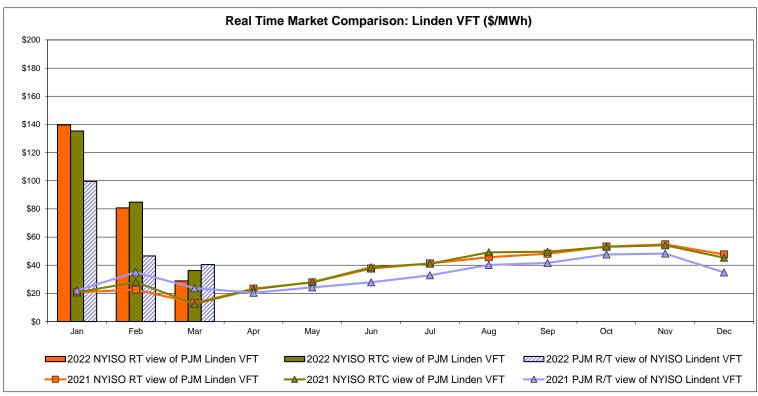


Note:

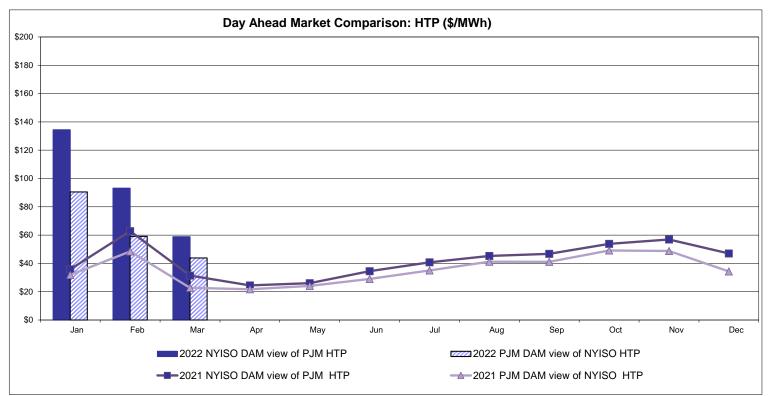
Hydro-Quebec Prices are unavailable.

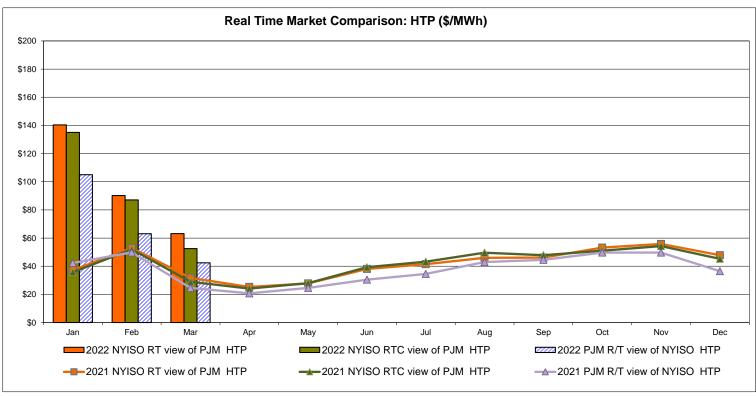
External Controllable Line: Linden VFT (PJM)





External Controllable Line: Hudson (PJM)

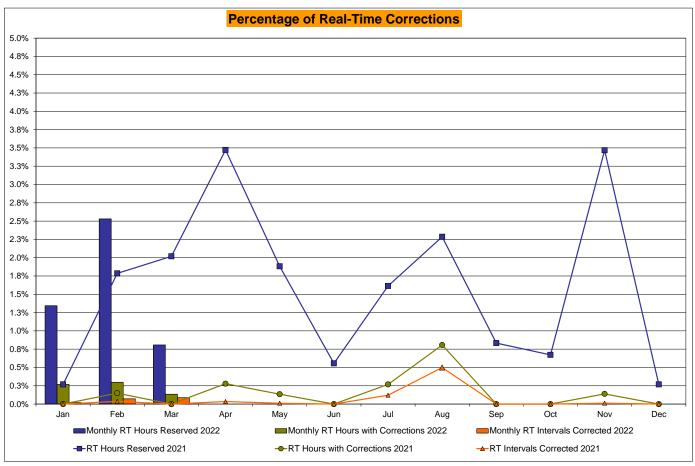




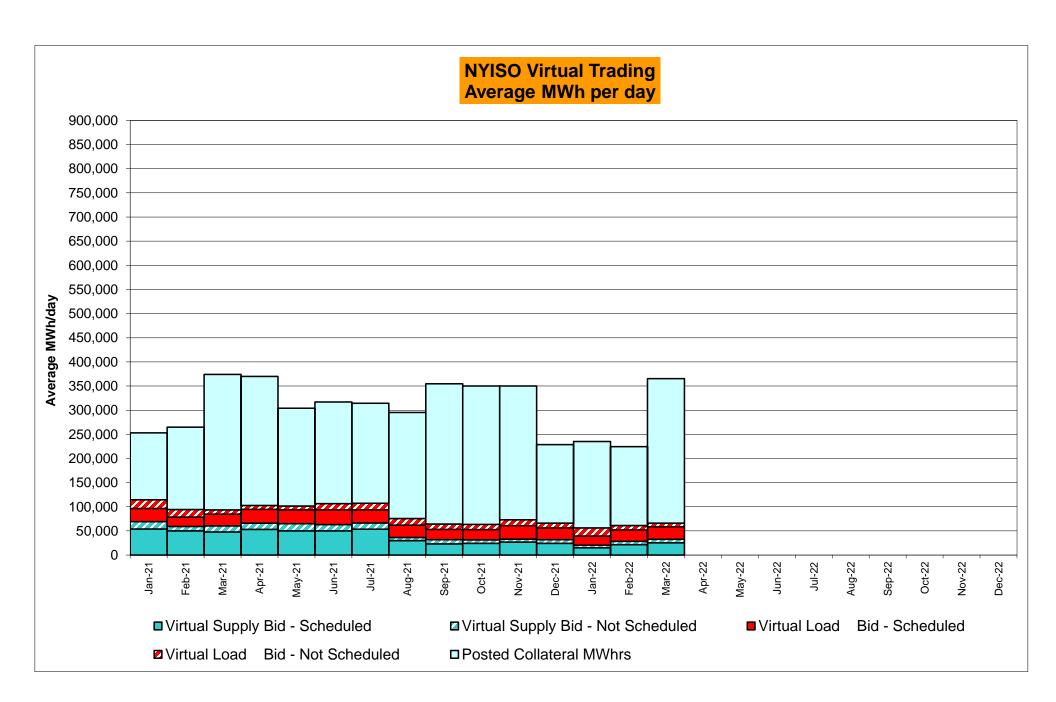
NYISO Real Time Price Correction Statistics

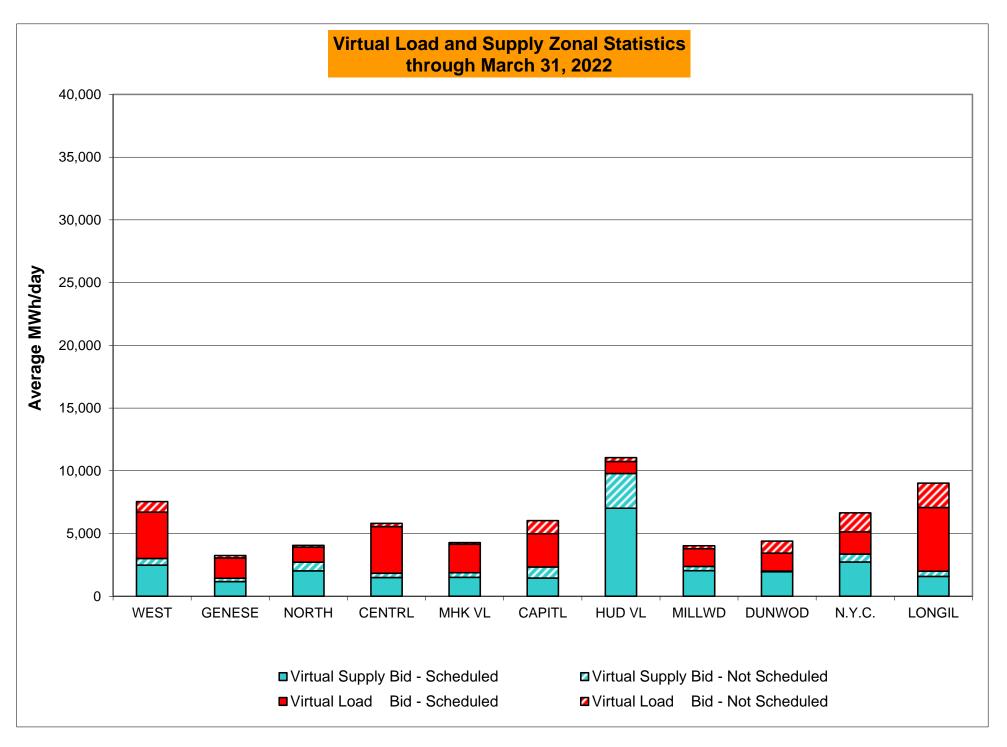
						1110 1 1100							
2022 Hour Corrections		<u>January</u>	<u>February</u>	<u>March</u>	<u>April</u>	<u>May</u>	<u>June</u>	<u>July</u>	<u>August</u>	September	<u>October</u>	November	December
Number of hours with corrections	in the month	2	2	1									
Number of hours	in the month	744	672	743									
% of hours with corrections	in the month	0.27%	0.30%	0.13%									
% of hours with corrections	vear-to-date	0.27%	0.28%	0.23%									
Interval Corrections	your to date	0.21 70	0.2070	0.2070									
Number of intervals corrected	in the month	2	6	8									
Number of intervals	in the month	9,258	8,338	9,118									
% of intervals corrected	in the month	0.02%	0.07%	0.09%									
% of intervals corrected Hours Reserved	year-to-date	0.02%	0.05%	0.06%									
	:	10	17	6									
Number of hours reserved	in the month	744	17 672	743									
Number of hours	in the month												
% of hours reserved	in the month	1.34%	2.53%	0.81%									
% of hours reserved	year-to-date	1.34%	1.91%	1.53%									
Days to Correction *													
Avg. number of days to correction	in the month	3.00	2.00	2.50									
Avg. number of days to correction	year-to-date	3.00	2.50	2.50									
Days Without Corrections													
Days without corrections	in the month	30	27	29									
Days without corrections	year-to-date	30	57	86									
2021		lanuary	February	March	April	May	lune	luly	August	Santamhar	October	November	December
2021 Hour Corrections		<u>January</u>	<u>February</u>	March	<u>April</u>	<u>May</u>	<u>June</u>	<u>July</u>	<u>August</u>	September	<u>October</u>	November	December
Hour Corrections	in the month		· · · · · · · · · · · · · · · · · · ·			<u> </u>							
Hour Corrections Number of hours with corrections	in the month	0	1	0	2	1	0	2	6	0	0	1	0
Hour Corrections Number of hours with corrections Number of hours	in the month	0 744	1 672	0 743	2 720	1 744	0 720	2 744	6 744	0 720	0 744	1 721	0 744
Hour Corrections Number of hours with corrections Number of hours % of hours with corrections	in the month in the month	0 744 0.00%	1 672 0.15%	0 743 0.00%	2 720 0.28%	1 744 0.13%	0 720 0.00%	2 744 0.27%	6 744 0.81%	0 720 0.00%	0 744 0.00%	1 721 0.14%	0 744 0.00%
Hour Corrections Number of hours with corrections Number of hours % of hours with corrections % of hours with corrections	in the month	0 744	1 672	0 743	2 720	1 744	0 720	2 744	6 744	0 720	0 744	1 721	0 744
Hour Corrections Number of hours with corrections Number of hours % of hours with corrections % of hours with corrections Interval Corrections	in the month in the month year-to-date	0 744 0.00% 0.00%	1 672 0.15% 0.07%	0 743 0.00% 0.05%	2 720 0.28% 0.10%	1 744 0.13% 0.11%	0 720 0.00% 0.09%	2 744 0.27% 0.12%	6 744 0.81% 0.21%	0 720 0.00% 0.18%	0 744 0.00% 0.16%	1 721 0.14% 0.16%	0 744 0.00% 0.15%
Hour Corrections Number of hours with corrections Number of hours % of hours with corrections % of hours with corrections Interval Corrections Number of intervals corrected	in the month in the month year-to-date in the month	0 744 0.00% 0.00%	1 672 0.15% 0.07%	0 743 0.00% 0.05%	2 720 0.28% 0.10%	1 744 0.13% 0.11%	0 720 0.00% 0.09%	2 744 0.27% 0.12%	6 744 0.81% 0.21%	0 720 0.00% 0.18%	0 744 0.00% 0.16%	1 721 0.14% 0.16%	0 744 0.00% 0.15%
Hour Corrections Number of hours with corrections Number of hours % of hours with corrections % of hours with corrections Interval Corrections Number of intervals corrected Number of intervals	in the month in the month year-to-date in the month in the month in the month	0 744 0.00% 0.00% 0 9,095	1 672 0.15% 0.07% 3 8,236	0 743 0.00% 0.05% 0 9,100	2 720 0.28% 0.10% 3 8,827	1 744 0.13% 0.11% 1 9,157	0 720 0.00% 0.09% 0 8,813	2 744 0.27% 0.12% 11 9,084	6 744 0.81% 0.21% 45 9,024	0 720 0.00% 0.18% 0 8,783	0 744 0.00% 0.16% 0 9,133	1 721 0.14% 0.16% 1 8,802	0 744 0.00% 0.15% 0 9,063
Hour Corrections Number of hours with corrections Number of hours % of hours with corrections % of hours with corrections Interval Corrections Number of intervals corrected	in the month in the month year-to-date in the month	0 744 0.00% 0.00%	1 672 0.15% 0.07%	0 743 0.00% 0.05%	2 720 0.28% 0.10%	1 744 0.13% 0.11%	0 720 0.00% 0.09%	2 744 0.27% 0.12%	6 744 0.81% 0.21%	0 720 0.00% 0.18%	0 744 0.00% 0.16%	1 721 0.14% 0.16%	0 744 0.00% 0.15%
Hour Corrections Number of hours with corrections Number of hours % of hours with corrections % of hours with corrections Interval Corrections Number of intervals corrected Number of intervals % of intervals corrected % of intervals corrected	in the month in the month year-to-date in the month in the month in the month	0 744 0.00% 0.00% 0 9,095	1 672 0.15% 0.07% 3 8,236	0 743 0.00% 0.05% 0 9,100	2 720 0.28% 0.10% 3 8,827	1 744 0.13% 0.11% 1 9,157	0 720 0.00% 0.09% 0 8,813	2 744 0.27% 0.12% 11 9,084	6 744 0.81% 0.21% 45 9,024	0 720 0.00% 0.18% 0 8,783	0 744 0.00% 0.16% 0 9,133	1 721 0.14% 0.16% 1 8,802	0 744 0.00% 0.15% 0 9,063
Hour Corrections Number of hours with corrections Number of hours % of hours with corrections % of hours with corrections Interval Corrections Number of intervals corrected Number of intervals % of intervals corrected	in the month in the month year-to-date in the month in the month in the month	0 744 0.00% 0.00% 0 9,095 0.00% 0.00%	1 672 0.15% 0.07% 3 8,236 0.04% 0.02%	0 743 0.00% 0.05% 0 9,100 0.00% 0.01%	2 720 0.28% 0.10% 3 8,827 0.03%	1 744 0.13% 0.11% 1 9,157 0.01% 0.02%	0 720 0.00% 0.09% 0 8,813 0.00%	2 744 0.27% 0.12% 11 9,084 0.12% 0.03%	6 744 0.81% 0.21% 45 9,024 0.50% 0.09%	0 720 0.00% 0.18% 0 8,783 0.00% 0.08%	0 744 0.00% 0.16% 0 9,133 0.00% 0.07%	1 721 0.14% 0.16% 1 8,802 0.01% 0.07%	0 744 0.00% 0.15% 0 9,063 0.00% 0.06%
Hour Corrections Number of hours with corrections Number of hours % of hours with corrections % of hours with corrections Interval Corrections Number of intervals corrected Number of intervals % of intervals corrected % of intervals corrected	in the month in the month year-to-date in the month in the month in the month	0 744 0.00% 0.00% 0 9,095 0.00%	1 672 0.15% 0.07% 3 8,236 0.04% 0.02%	0 743 0.00% 0.05% 0 9,100 0.00% 0.01%	2 720 0.28% 0.10% 3 8,827 0.03%	1 744 0.13% 0.11% 1 9,157 0.01%	0 720 0.00% 0.09% 0 8,813 0.00% 0.01%	2 744 0.27% 0.12% 11 9,084 0.12%	6 744 0.81% 0.21% 45 9,024 0.50% 0.09%	0 720 0.00% 0.18% 0 8,783 0.00%	0 744 0.00% 0.16% 0 9,133 0.00%	1 721 0.14% 0.16% 1 8,802 0.01%	0 744 0.00% 0.15% 0 9,063 0.00%
Hour Corrections Number of hours with corrections Number of hours % of hours with corrections % of hours with corrections Interval Corrections Number of intervals corrected Number of intervals % of intervals corrected % of intervals corrected Hours Reserved	in the month in the month year-to-date in the month in the month in the month year-to-date	0 744 0.00% 0.00% 0 9,095 0.00% 0.00%	1 672 0.15% 0.07% 3 8,236 0.04% 0.02%	0 743 0.00% 0.05% 0 9,100 0.00% 0.01%	2 720 0.28% 0.10% 3 8,827 0.03% 0.02%	1 744 0.13% 0.11% 1 9,157 0.01% 0.02%	0 720 0.00% 0.09% 0 8,813 0.00% 0.01%	2 744 0.27% 0.12% 11 9,084 0.12% 0.03%	6 744 0.81% 0.21% 45 9,024 0.50% 0.09%	0 720 0.00% 0.18% 0 8,783 0.00% 0.08%	0 744 0.00% 0.16% 0 9,133 0.00% 0.07%	1 721 0.14% 0.16% 1 8,802 0.01% 0.07%	0 744 0.00% 0.15% 0 9,063 0.00% 0.06%
Hour Corrections Number of hours with corrections Number of hours % of hours with corrections % of hours with corrections Interval Corrections Number of intervals corrected Number of intervals % of intervals corrected % of intervals corrected Hours Reserved Number of hours reserved	in the month in the month year-to-date in the month in the month in the month year-to-date in the month	0 744 0.00% 0.00% 0 9,095 0.00% 0.00%	1 672 0.15% 0.07% 3 8,236 0.04% 0.02%	0 743 0.00% 0.05% 0 9,100 0.00% 0.01%	2 720 0.28% 0.10% 3 8,827 0.03% 0.02%	1 744 0.13% 0.11% 1 9,157 0.01% 0.02%	0 720 0.00% 0.09% 0 8,813 0.00% 0.01%	2 744 0.27% 0.12% 11 9,084 0.12% 0.03%	6 744 0.81% 0.21% 45 9,024 0.50% 0.09%	0 720 0.00% 0.18% 0 8,783 0.00% 0.08%	0 744 0.00% 0.16% 0 9,133 0.00% 0.07%	1 721 0.14% 0.16% 1 8,802 0.01% 0.07%	0 744 0.00% 0.15% 0 9,063 0.00% 0.06%
Hour Corrections Number of hours with corrections Number of hours % of hours with corrections % of hours with corrections Interval Corrections Number of intervals corrected Number of intervals % of intervals corrected % of intervals corrected Hours Reserved Number of hours reserved Number of hours	in the month in the month year-to-date in the month in the month in the month year-to-date in the month	0 744 0.00% 0.00% 0 9,095 0.00% 0.00%	1 672 0.15% 0.07% 3 8,236 0.04% 0.02%	0 743 0.00% 0.05% 0 9,100 0.00% 0.01%	2 720 0.28% 0.10% 3 8,827 0.03% 0.02%	1 744 0.13% 0.11% 1 9,157 0.01% 0.02%	0 720 0.00% 0.09% 0 8,813 0.00% 0.01%	2 744 0.27% 0.12% 11 9,084 0.12% 0.03%	6 744 0.81% 0.21% 45 9,024 0.50% 0.09%	0 720 0.00% 0.18% 0 8,783 0.00% 0.08%	0 744 0.00% 0.16% 0 9,133 0.00% 0.07%	1 721 0.14% 0.16% 1 8,802 0.01% 0.07%	0 744 0.00% 0.15% 0 9,063 0.00% 0.06%
Hour Corrections Number of hours with corrections Number of hours % of hours with corrections % of hours with corrections Interval Corrections Number of intervals corrected Number of intervals % of intervals corrected % of intervals corrected Hours Reserved Number of hours reserved Number of hours % of hours reserved	in the month in the month year-to-date in the month in the month in the month year-to-date in the month	0 744 0.00% 0.00% 0 9,095 0.00% 0.00% 2 744 0.27%	1 672 0.15% 0.07% 3 8,236 0.04% 0.02% 12 672 1.79%	0 743 0.00% 0.05% 0 9,100 0.00% 0.01% 15 743 2.02%	2 720 0.28% 0.10% 3 8,827 0.03% 0.02% 25 720 3.47%	1 744 0.13% 0.11% 1 9,157 0.01% 0.02% 14 744 1.88%	0 720 0.00% 0.09% 0 8,813 0.00% 0.01% 4 720 0.56%	2 744 0.27% 0.12% 11 9,084 0.12% 0.03% 12 744 1.61%	6 744 0.81% 0.21% 45 9,024 0.50% 0.09% 17 744 2.28%	0 720 0.00% 0.18% 0 8,783 0.00% 0.08% 6 720 0.83%	0 744 0.00% 0.16% 0 9,133 0.00% 0.07% 5 744 0.67%	1 721 0.14% 0.16% 1 8,802 0.01% 0.07% 25 721 3.47%	0 744 0.00% 0.15% 0 9,063 0.00% 0.06% 2 744 0.27%
Hour Corrections Number of hours with corrections Number of hours % of hours with corrections % of hours with corrections Interval Corrections Number of intervals corrected Number of intervals % of intervals corrected % of intervals corrected Hours Reserved Number of hours reserved Number of hours % of hours reserved	in the month in the month year-to-date in the month in the month in the month year-to-date in the month	0 744 0.00% 0.00% 0 9,095 0.00% 0.00% 2 744 0.27%	1 672 0.15% 0.07% 3 8,236 0.04% 0.02% 12 672 1.79%	0 743 0.00% 0.05% 0 9,100 0.00% 0.01% 15 743 2.02%	2 720 0.28% 0.10% 3 8,827 0.03% 0.02% 25 720 3.47%	1 744 0.13% 0.11% 1 9,157 0.01% 0.02% 14 744 1.88%	0 720 0.00% 0.09% 0 8,813 0.00% 0.01% 4 720 0.56%	2 744 0.27% 0.12% 11 9,084 0.12% 0.03% 12 744 1.61%	6 744 0.81% 0.21% 45 9,024 0.50% 0.09% 17 744 2.28%	0 720 0.00% 0.18% 0 8,783 0.00% 0.08% 6 720 0.83%	0 744 0.00% 0.16% 0 9,133 0.00% 0.07% 5 744 0.67%	1 721 0.14% 0.16% 1 8,802 0.01% 0.07% 25 721 3.47%	0 744 0.00% 0.15% 0 9,063 0.00% 0.06% 2 744 0.27%
Hour Corrections Number of hours with corrections Number of hours % of hours with corrections % of hours with corrections Interval Corrections Number of intervals corrected Number of intervals % of intervals corrected % of intervals corrected Hours Reserved Number of hours reserved Number of hours % of hours reserved % of hours reserved Days to Correction *	in the month in the month year-to-date in the month in the month in the month year-to-date in the month in the month in the month in the month year-to-date	0 744 0.00% 0.00% 0 9,095 0.00% 0.00% 2 744 0.27% 0.27%	1 672 0.15% 0.07% 3 8,236 0.04% 0.02% 12 672 1.79% 0.99%	0 743 0.00% 0.05% 0 9,100 0.00% 0.01% 15 743 2.02% 1.34%	2 720 0.28% 0.10% 3 8,827 0.03% 0.02% 25 720 3.47% 1.88%	1 744 0.13% 0.11% 1 9,157 0.01% 0.02% 14 744 1.88% 1.88%	0 720 0.00% 0.09% 0 8,813 0.00% 0.01% 4 720 0.56% 1.66%	2 744 0.27% 0.12% 11 9,084 0.12% 0.03% 12 744 1.61% 1.65%	6 744 0.81% 0.21% 45 9,024 0.50% 0.09% 17 744 2.28% 1.73%	0 720 0.00% 0.18% 0 8,783 0.00% 0.08% 6 720 0.83% 1.63%	0 744 0.00% 0.16% 0 9,133 0.00% 0.07% 5 744 0.67% 1.54%	1 721 0.14% 0.16% 1 8,802 0.01% 0.07% 25 721 3.47% 1.71%	0 744 0.00% 0.15% 0 9,063 0.00% 0.06% 2 744 0.27% 1.59%
Hour Corrections Number of hours with corrections Number of hours % of hours with corrections % of hours with corrections Interval Corrections Number of intervals corrected Number of intervals % of intervals corrected % of intervals corrected Hours Reserved Number of hours reserved Number of hours % of hours reserved % of hours reserved % of hours reserved Days to Correction * Avg. number of days to corrections	in the month in the month year-to-date in the month in the month in the month year-to-date in the month year-to-date in the month	0 744 0.00% 0.00% 0 9,095 0.00% 0.00% 2 744 0.27% 0.27%	1 672 0.15% 0.07% 3 8,236 0.04% 0.02% 12 672 1.79% 0.99%	0 743 0.00% 0.05% 0 9,100 0.00% 0.01% 15 743 2.02% 1.34%	2 720 0.28% 0.10% 3 8,827 0.03% 0.02% 25 720 3.47% 1.88%	1 744 0.13% 0.11% 1 9,157 0.01% 0.02% 14 744 1.88% 1.88%	0 720 0.00% 0.09% 0 8,813 0.00% 0.01% 4 720 0.56% 1.66%	2 744 0.27% 0.12% 11 9,084 0.12% 0.03% 12 744 1.61% 1.65%	6 744 0.81% 0.21% 45 9,024 0.50% 0.09% 17 744 2.28% 1.73%	0 720 0.00% 0.18% 0 8,783 0.00% 0.08% 6 720 0.83% 1.63%	0 744 0.00% 0.16% 0 9,133 0.00% 0.07% 5 744 0.67% 1.54%	1 721 0.14% 0.16% 1 8,802 0.01% 0.07% 25 721 3.47% 1.71%	0 744 0.00% 0.15% 0 9,063 0.00% 0.06% 2 744 0.27% 1.59%
Hour Corrections Number of hours with corrections Number of hours % of hours with corrections % of hours with corrections Interval Corrections Number of intervals corrected Number of intervals % of intervals corrected % of intervals corrected Hours Reserved Number of hours reserved Number of hours % of hours reserved % of hours reserved Days to Correction Avg. number of days to correction Avg. number of days to correction	in the month in the month year-to-date in the month in the month in the month year-to-date in the month year-to-date in the month	0 744 0.00% 0.00% 0 9,095 0.00% 0.00% 2 744 0.27% 0.27%	1 672 0.15% 0.07% 3 8,236 0.04% 0.02% 12 672 1.79% 0.99%	0 743 0.00% 0.05% 0 9,100 0.00% 0.01% 15 743 2.02% 1.34%	2 720 0.28% 0.10% 3 8,827 0.03% 0.02% 25 720 3.47% 1.88%	1 744 0.13% 0.11% 1 9,157 0.01% 0.02% 14 744 1.88% 1.88%	0 720 0.00% 0.09% 0 8,813 0.00% 0.01% 4 720 0.56% 1.66%	2 744 0.27% 0.12% 11 9,084 0.12% 0.03% 12 744 1.61% 1.65%	6 744 0.81% 0.21% 45 9,024 0.50% 0.09% 17 744 2.28% 1.73%	0 720 0.00% 0.18% 0 8,783 0.00% 0.08% 6 720 0.83% 1.63%	0 744 0.00% 0.16% 0 9,133 0.00% 0.07% 5 744 0.67% 1.54%	1 721 0.14% 0.16% 1 8,802 0.01% 0.07% 25 721 3.47% 1.71%	0 744 0.00% 0.15% 0 9,063 0.00% 0.06% 2 744 0.27% 1.59%
Hour Corrections Number of hours with corrections Number of hours % of hours with corrections % of hours with corrections Meterval Corrections Number of intervals corrected Number of intervals % of intervals corrected % of intervals corrected Hours Reserved Number of hours reserved Number of hours reserved % of hours reserved y, of hours reserved Avg. number of days to correction Avg. number of days to correction Days Without Corrections	in the month in the month year-to-date in the month in the month in the month year-to-date in the month in the month in the month in the month year-to-date in the month year-to-date	0 744 0.00% 0.00% 0 9,095 0.00% 0.00% 2 744 0.27% 0.27% 0.00	1 672 0.15% 0.07% 3 8,236 0.04% 0.02% 12 672 1.79% 0.99% 3.00 3.00	0 743 0.00% 0.05% 0 9,100 0.00% 0.01% 15 743 2.02% 1.34% 0.00 3.00	2 720 0.28% 0.10% 3 8,827 0.03% 0.02% 25 720 3.47% 1.88% 3.00 3.00	1 744 0.13% 0.11% 1 9,157 0.01% 0.02% 14 744 1.88% 2.00 2.75	0 720 0.00% 0.09% 0 8,813 0.00% 0.01% 4 720 0.56% 1.66% 0.00 2.75	2 744 0.27% 0.12% 11 9,084 0.12% 0.03% 12 744 1.61% 1.65% 3.00 2.80	6 744 0.81% 0.21% 45 9,024 0.50% 0.09% 17 744 2.28% 1.73% 2.67 2.75	0 720 0.00% 0.18% 0 8,783 0.00% 0.08% 6 720 0.83% 1.63% 0.00 2.75	0 744 0.00% 0.16% 0 9,133 0.00% 0.07% 5 744 0.67% 1.54% 0.00 2.75	1 721 0.14% 0.16% 1 8,802 0.01% 0.07% 25 721 3.47% 1.71% 3.00 2.78	0 744 0.00% 0.15% 0 9,063 0.00% 0.06% 2 744 0.27% 1.59% 0.00 2.78

^{*}Calendar days from reservation date; for June 2018 forward, business days from market date

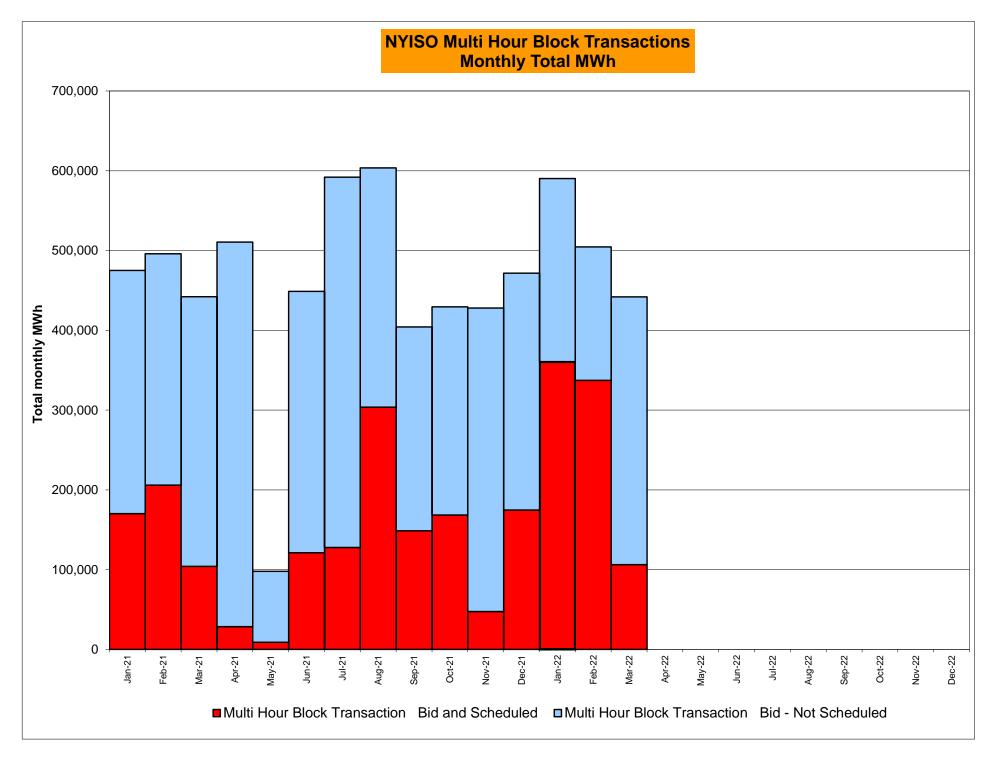


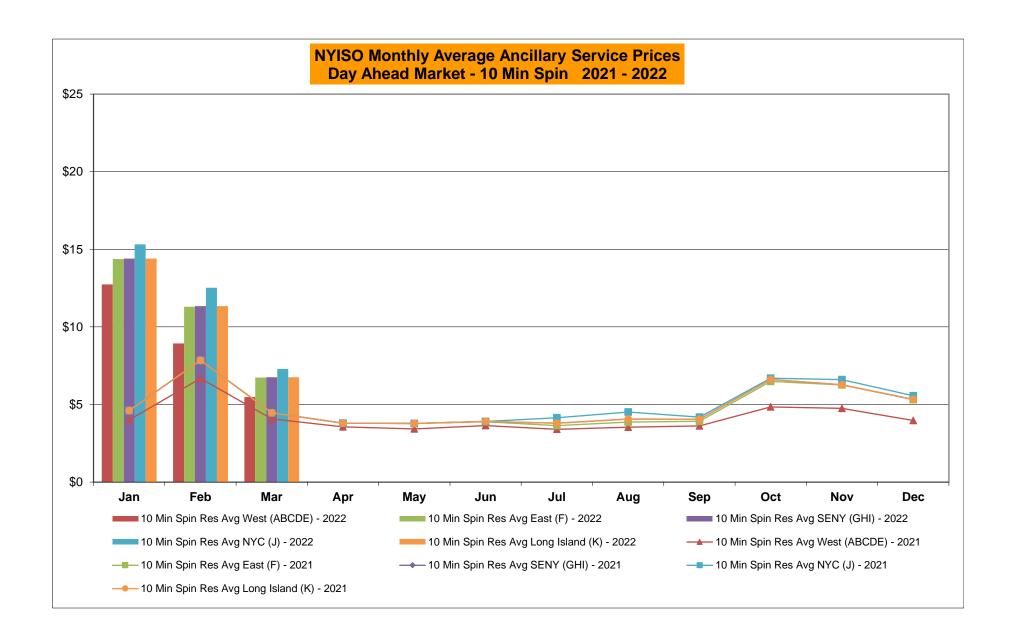


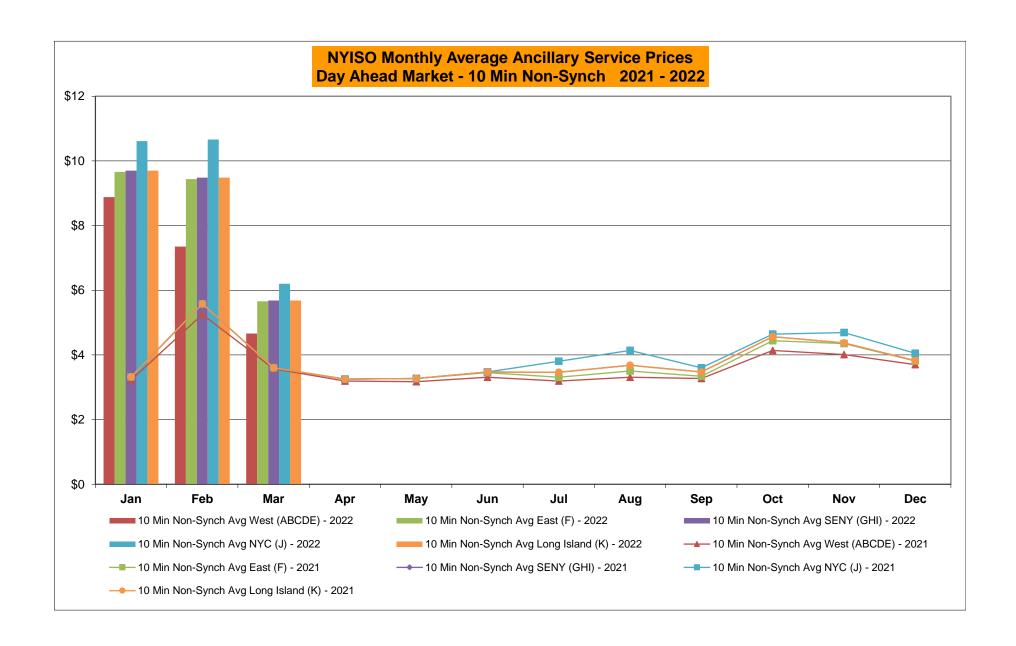


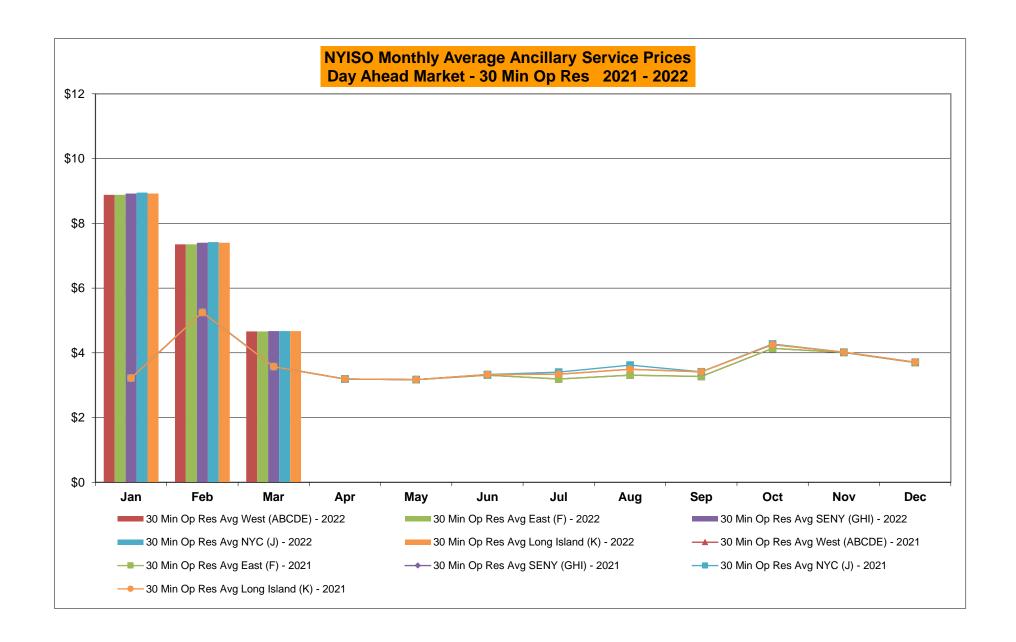


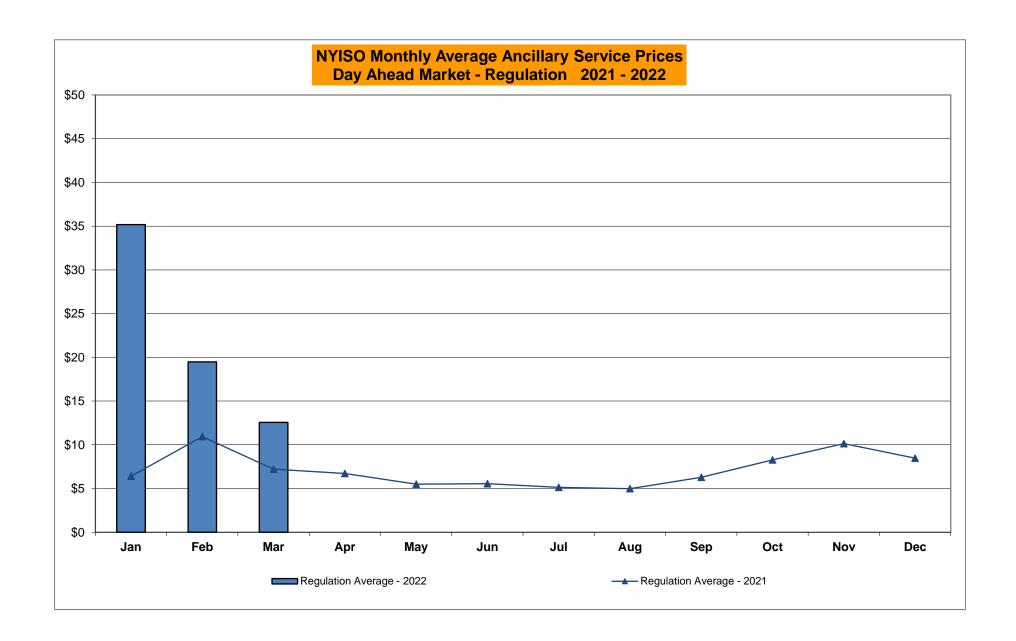
					Virtual Lo	ad and	Supp	ly Zonal	Statistic	s (Avera	ge MWh/c	lay) - 2022	<u> </u>				
		Virtual L		Virtual S	irtual Supply Bid			Virtual L		Virtual Su	upply Bid			Virtual Load Bid		Virtual Supply Bid	
Zone	Date	Scheduled	Not Scheduled	Scheduled	Not Scheduled	Zone	Date	Scheduled	Not Scheduled	Scheduled	Not Scheduled	Zone	Date	Scheduled	Not Scheduled	Scheduled	Not Scheduled
WEST	Jan-22	2,754	1,900	2,076	1,276	MHK VL		722	621	1,245	204	DUNWOD	Jan-22	1,376		652	54
	Feb-22	2,773	1,170	3,027	908	WITH VE	Feb-22	1,830	386	1,518		Боллов	Feb-22			1,218	
	Mar-22	3,702	830	2,480	526		Mar-22		131	1,506	371		Mar-22	1,427	954	1,944	
	Apr-22	0,7.02		2,.00	020		Apr-22	2,200		1,000	0		Apr-22	.,		.,0	
İ	May-22						May-22						May-22				
	Jun-22						Jun-22						Jun-22				
	Jul-22						Jul-22						Jul-22				
	Aug-22						Aug-22						Aug-22				
[Sep-22						Sep-22						Sep-22				
	Oct-22						Oct-22						Oct-22				
	Nov-22						Nov-22						Nov-22				
	Dec-22						Dec-22						Dec-22				
CENTOR	lon 00	700	464	4.050	240	CARITI	lon 20	0.500	0.457	740	605	NVC	lon 00	0.044	0.070	4 455	0.40
GENESE	Jan-22 Feb-22	722 853	464 293	1,058	319 395	CAPITL	Jan-22 Feb-22	2,536 3,700	2,157	749 1,075	695 785	N.Y.C.	Jan-22 Feb-22	2,341 2,889	3,279	1,155 1,938	349 607
	Mar-22	1,615	190	1,560 1,176		-	Mar-22	2,660	1,211 1,045	1,075 1,450	785 879	_	Mar-22	1,769	1,668 1,526	1,938 2,728	
-	Apr-22	1,015	190	1,170	200	-	Apr-22	2,000	1,045	1,450	0/9		Apr-22	1,769	1,526	2,720	028
1	May-22						May-22						May-22				
ŀ	Jun-22					_	Jun-22						Jun-22				
	Jul-22						Jul-22						Jul-22				
ŀ	Aug-22						Aug-22						Aug-22				
	Sep-22						Sep-22						Sep-22				
	Oct-22						Oct-22						Oct-22				
l	Nov-22						Nov-22						Nov-22				
	Dec-22						Dec-22						Dec-22				
NORTH	Jan-22	938	469	1,778	643	HUD VL	Jan-22	1,062	1,130	3,738	1,083	LONGIL	Jan-22	4,217	2,685	601	241
	Feb-22	1,019	231	1,899	887		Feb-22	1,288	390	5,143			Feb-22	4,110	1,658	1,021	355
	Mar-22	1,192	148	2,020	699	_	Mar-22	960	308	7,017	2,760		Mar-22 Apr-22	5,091	1,935	1,581	408
-	Apr-22					_	Apr-22						May-22				
ŀ	May-22 Jun-22					_	May-22 Jun-22						Jun-22				
	Jul-22					_	Jul-22						Jul-22				
ŀ	Aug-22					-	Aug-22						Aug-22				
	Sep-22						Sep-22						Sep-22				
}	Oct-22					\dashv	Oct-22						Oct-22				
ŀ	Nov-22						Nov-22					\neg	Nov-22				
	Dec-22						Dec-22						Dec-22				
CENTRL	Jan-22		1,284	1,104	364	MILLWD		1,104	654	867	262	NYISO	Jan-22	19,089	16,494	15,023	5,489
	Feb-22	1,665	499	1,780	409		Feb-22	1,805	462	1,367	312		Feb-22	23,629	8,972	21,545	6,898
	Mar-22	3,731	251	1,490	338		Mar-22	1,413	234	2,038	338		Mar-22	25,823	7,554	25,430	7,281
	Apr-22					_	Apr-22						Apr-22				
	May-22						May-22						May-22				
	Jun-22						Jun-22						Jun-22				
	Jul-22						Jul-22						Jul-22				
-	Aug-22 Sep-22					_	Aug-22 Sep-22						Aug-22 Sep-22				
-	Oct-22					\dashv	Oct-22						Oct-22				
}	Nov-22					\dashv	Nov-22					_	Nov-22				
	Dec-22					-	Dec-22						Dec-22	-			

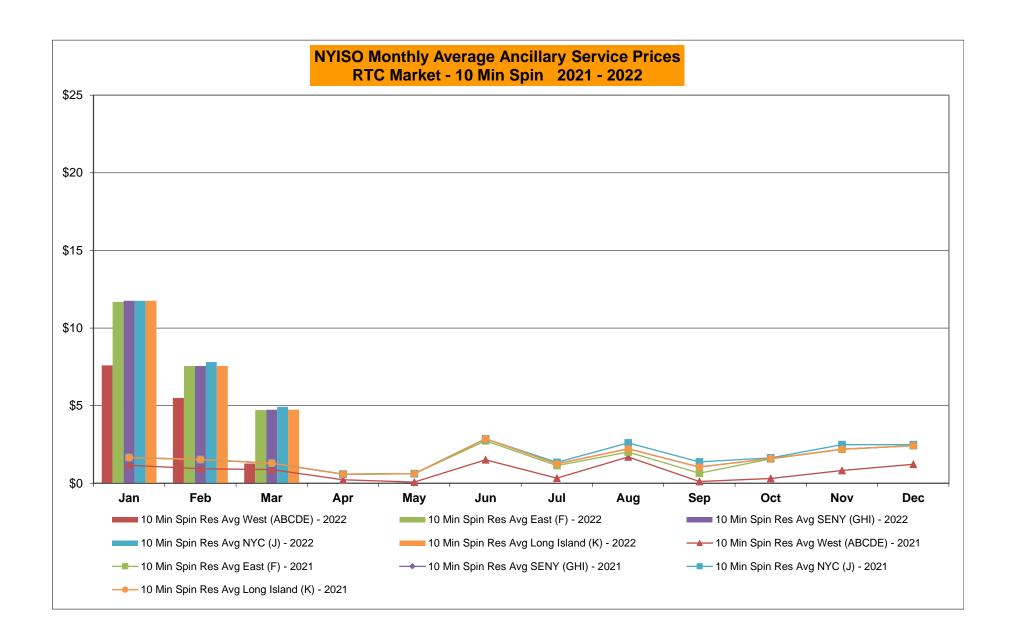


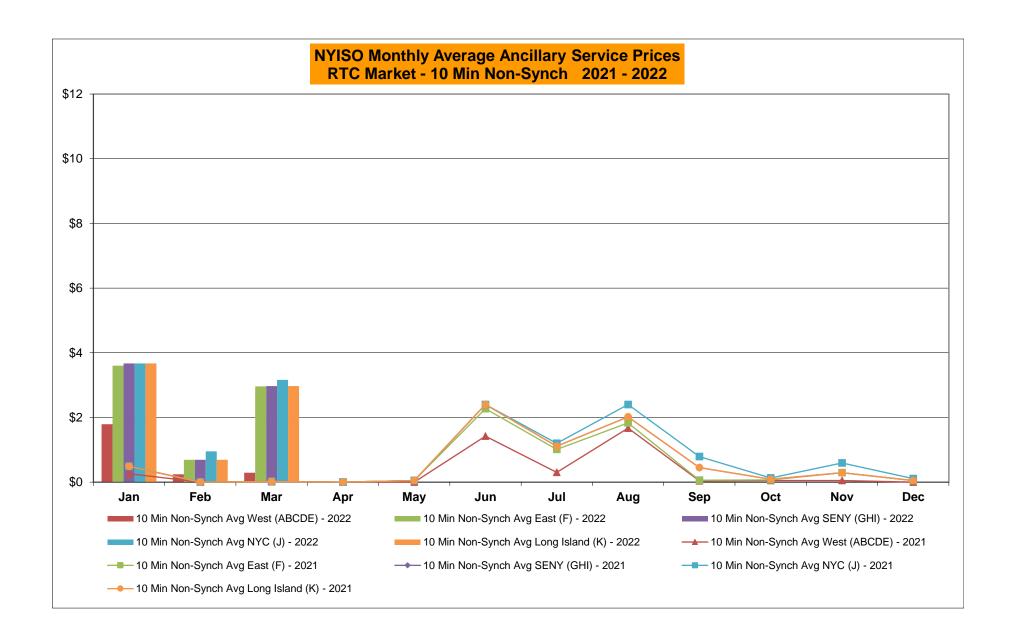


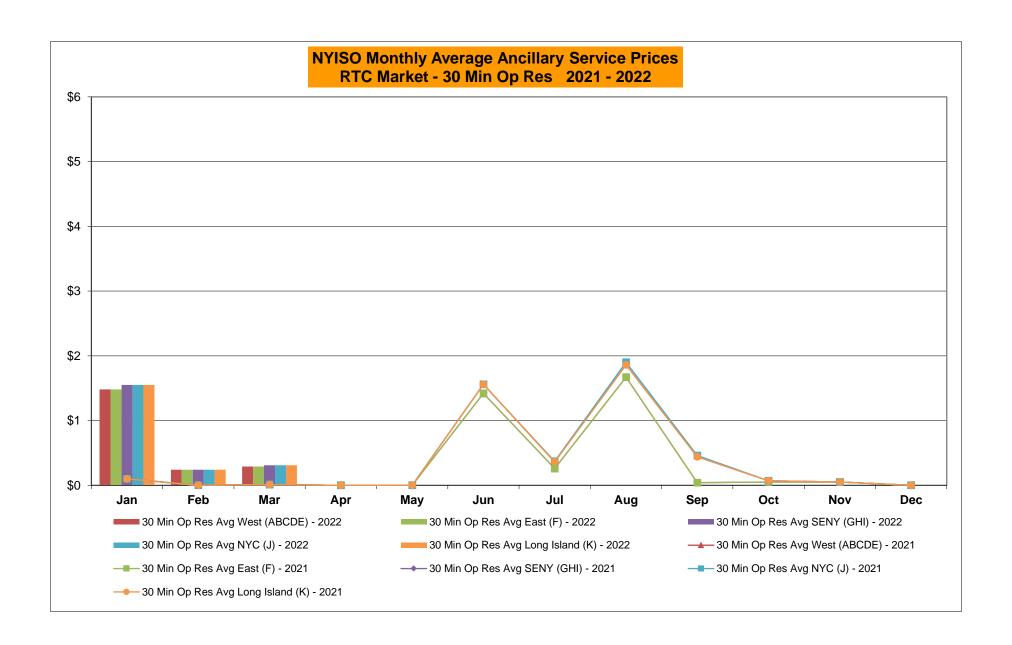


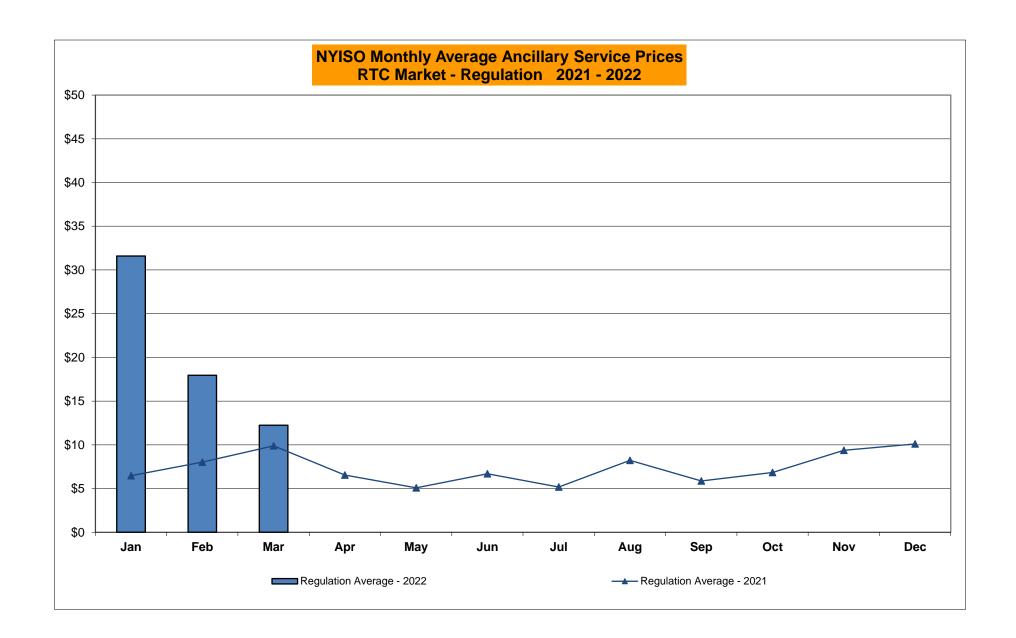


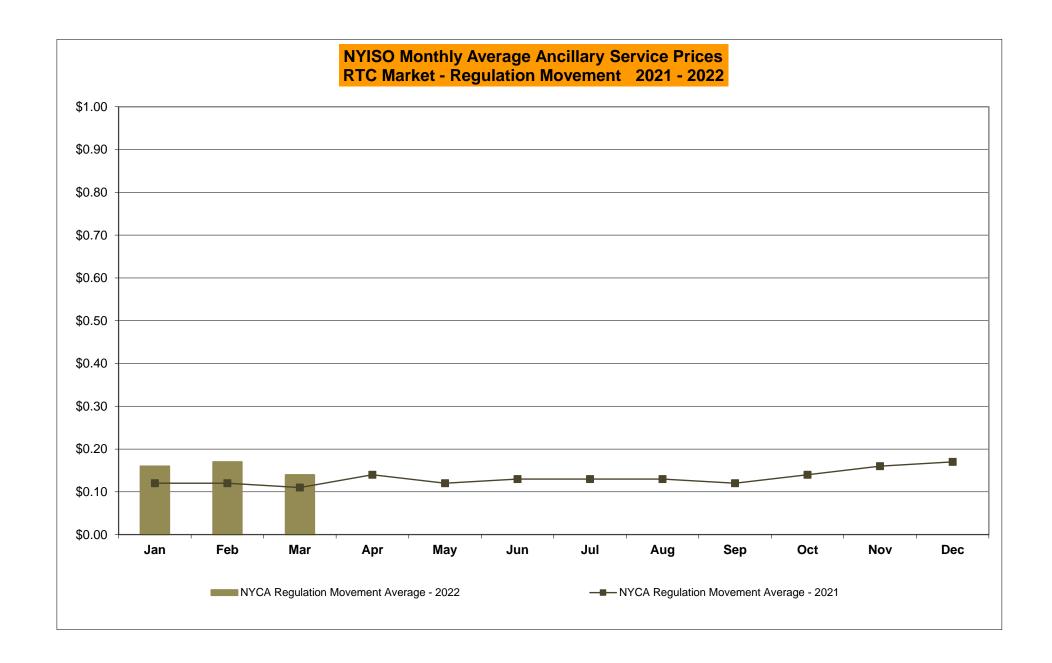


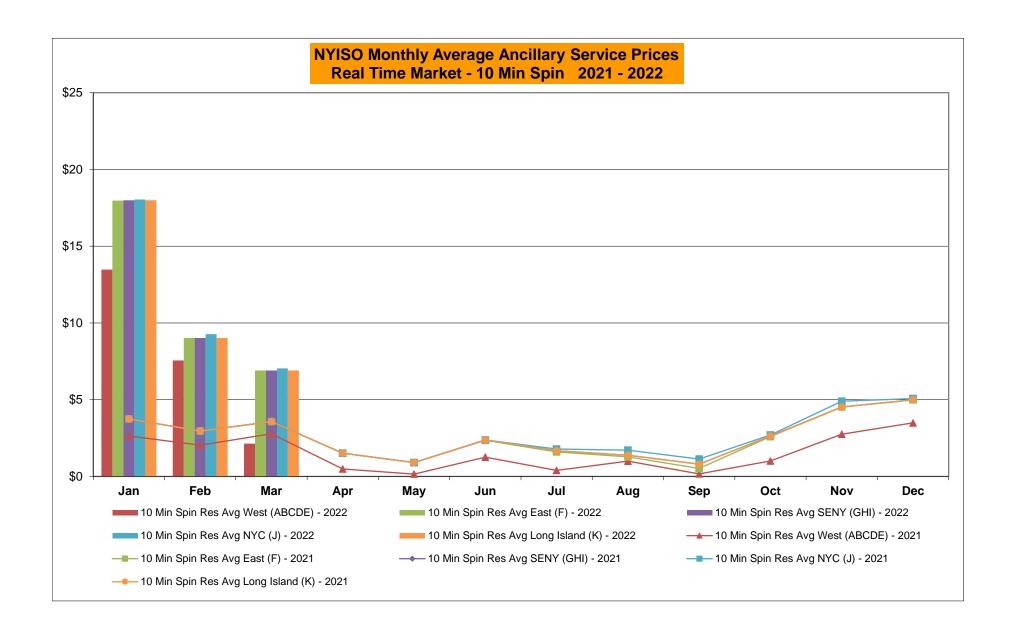


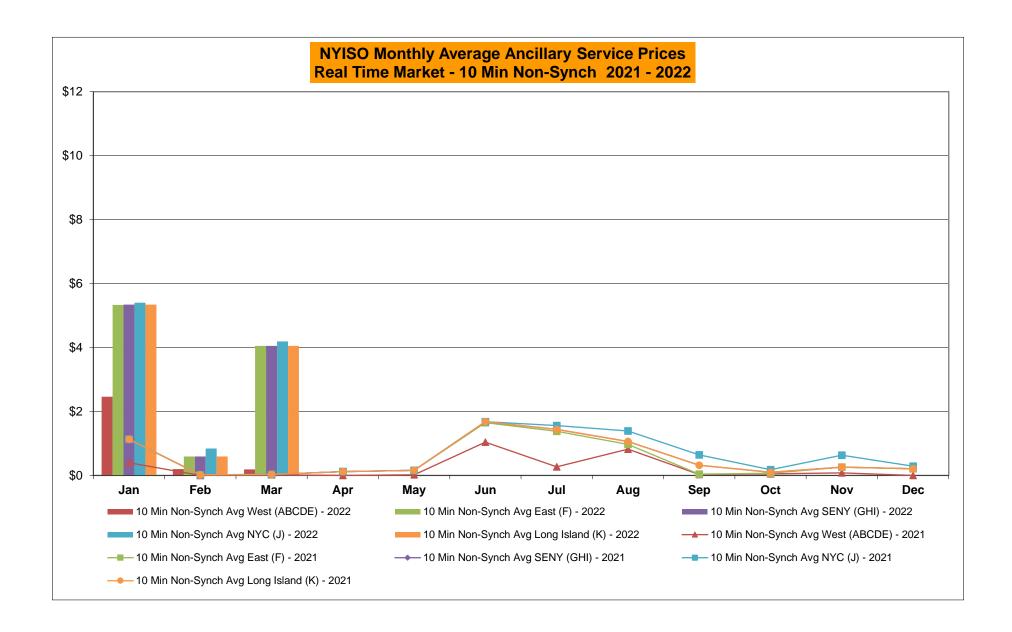


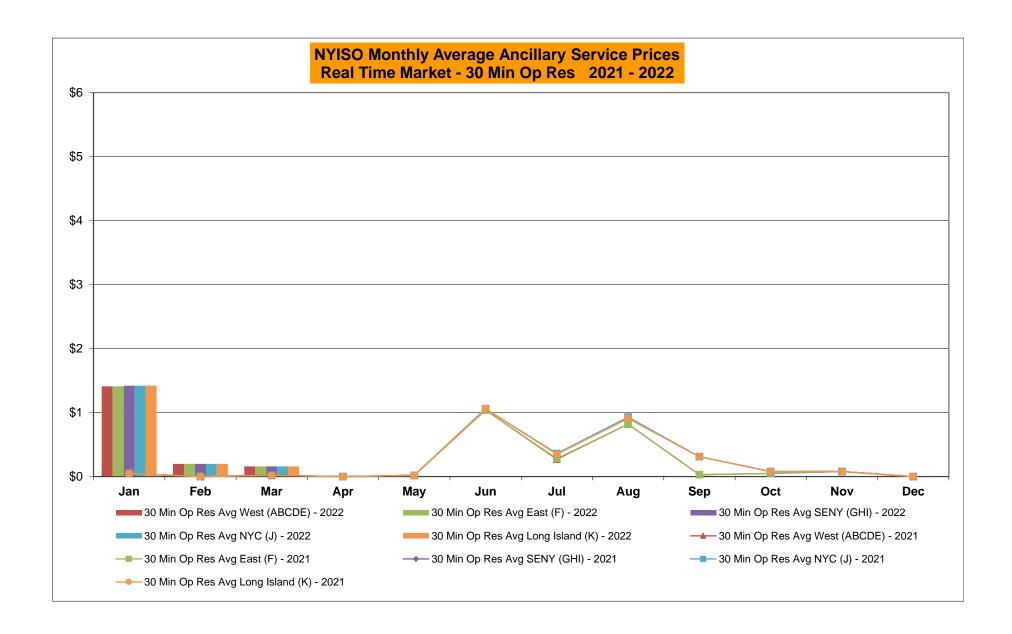


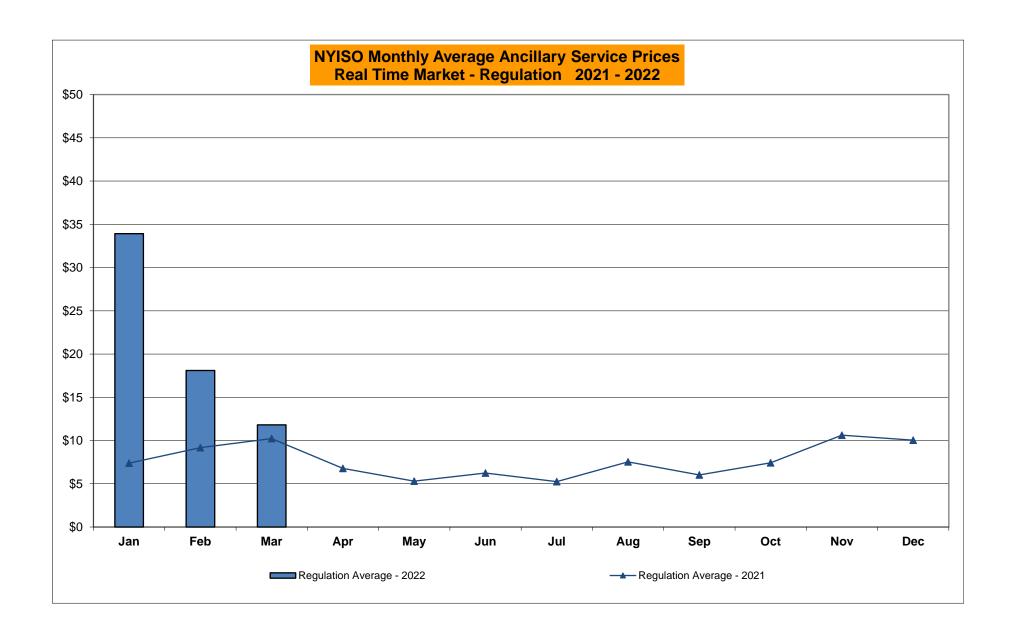


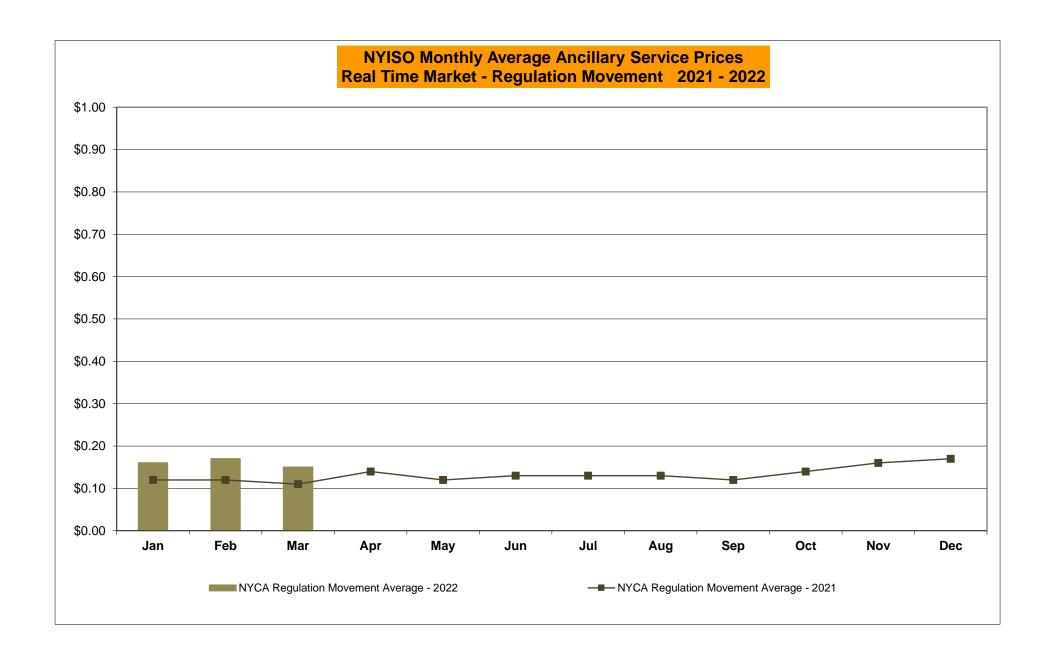












NYISO Markets Ancillary Services Statistics - Unweighted Price (\$/MWH) - DAM

2022	<u>January</u>	<u>February</u>	March	<u>April</u>	May	<u>June</u>	<u>July</u>	August	September	October	November	December
Day Ahead Market												
10 Min Spin Long Island (K)	14.40	11.34	6.76									
10 Min Spin NYC (J)	15.32	12.52	7.29									
10 Min Spin SENY (GHI)	14.40	11.34	6.76									
10 Min Spin East (F)	14.37	11.30	6.74									
10 Min Spin West (ABCDE)	12.74	8.93	5.48									
10 Min Non Synch Long Island (K)	9.70	9.48	5.68									
10 Min Non Synch NYC (J)	10.61	10.66	6.20									
10 Min Non Synch SENY (GHI)	9.70	9.48	5.68									
10 Min Non Synch East (F)	9.66	9.44	5.66									
10 Min Non Synch West (ABCDE)	8.88	7.35	4.66									
30 Min Long Island (K)	8.92	7.40	4.67									
30 Min NYC (J)	8.95	7.42	4.67									
30 Min SENY (GHI)	8.92	7.40	4.67									
30 Min East (F)	8.88	7.35	4.66									
30 Min West (ABCDE)	8.88	7.35	4.66									
Regulation	35.17	19.48	12.56									
<u>2021</u>	<u>January</u>	<u>February</u>	<u>March</u>	<u>April</u>	<u>May</u>	<u>June</u>	<u>July</u>	August	September	October	November	December
2021 Day Ahead Market	<u>January</u>	<u>February</u>	<u>March</u>	<u>April</u>	<u>May</u>	<u>June</u>	<u>July</u>	<u>August</u>	<u>September</u>	<u>October</u>	November	<u>December</u>
	<u>January</u> 4.61	February 7.85	<u>March</u> 4.46	<u>April</u> 3.80	<u>May</u> 3.78	<u>June</u> 3.91	<u>July</u> 3.80	August 4.06	September 4.05	October 6.61	November 6.27	December 5.33
Day Ahead Market	<u> </u>		· <u></u>	<u> </u>	<u> </u>	· 				· <u></u>		
Day Ahead Market 10 Min Spin Long Island (K) 10 Min Spin NYC (J)	4.61	7.85	4.46	3.80	3.78	3.91	3.80	4.06	4.05	6.61	6.27	5.33
<u>Day Ahead Market</u> 10 Min Spin Long Island (K)	4.61 4.68	7.85 8.01	4.46 4.46	3.80 3.81	3.78 3.80	3.91 4.38	3.80 4.14	4.06 4.51	4.05 4.19	6.61 6.69	6.27 6.60	5.33 5.56
Day Ahead Market 10 Min Spin Long Island (K) 10 Min Spin NYC (J) 10 Min Spin SENY (GHI)	4.61 4.68 4.61	7.85 8.01 7.85	4.46 4.46 4.46	3.80 3.81 3.80 3.80	3.78 3.80 3.78	3.91 4.38 3.91 3.89	3.80 4.14 3.80	4.06 4.51 4.06	4.05 4.19 4.05	6.61 6.69 6.61	6.27 6.60 6.27	5.33 5.56 5.33
Day Ahead Market 10 Min Spin Long Island (K) 10 Min Spin NYC (J) 10 Min Spin SENY (GHI) 10 Min Spin East (F)	4.61 4.68 4.61 4.61	7.85 8.01 7.85 7.85 6.68	4.46 4.46 4.46 4.46	3.80 3.81 3.80 3.80 3.56	3.78 3.80 3.78 3.78	3.91 4.38 3.91	3.80 4.14 3.80 3.64	4.06 4.51 4.06 3.87	4.05 4.19 4.05 3.92	6.61 6.69 6.61 6.49	6.27 6.60 6.27 6.26	5.33 5.56 5.33 5.32 3.97
Day Ahead Market 10 Min Spin Long Island (K) 10 Min Spin NYC (J) 10 Min Spin SENY (GHI) 10 Min Spin East (F) 10 Min Spin West (ABCDE) 10 Min Non Synch Long Island (K)	4.61 4.68 4.61 4.61 4.01 3.32	7.85 8.01 7.85 7.85 6.68 5.58	4.46 4.46 4.46 4.46 4.07 3.60	3.80 3.81 3.80 3.80 3.56 3.25	3.78 3.80 3.78 3.78 3.43 3.27	3.91 4.38 3.91 3.89 3.64 3.47	3.80 4.14 3.80 3.64 3.40 3.46	4.06 4.51 4.06 3.87 3.54 3.68	4.05 4.19 4.05 3.92 3.62 3.47	6.61 6.69 6.61 6.49 4.84 4.56	6.27 6.60 6.27 6.26 4.75 4.37	5.33 5.56 5.33 5.32 3.97 3.82
Day Ahead Market 10 Min Spin Long Island (K) 10 Min Spin NYC (J) 10 Min Spin SENY (GHI) 10 Min Spin East (F) 10 Min Spin West (ABCDE) 10 Min Non Synch Long Island (K) 10 Min Non Synch NYC (J)	4.61 4.68 4.61 4.61 4.01 3.32 3.40	7.85 8.01 7.85 7.85 6.68 5.58 5.74	4.46 4.46 4.46 4.46 4.07 3.60 3.60	3.80 3.81 3.80 3.80 3.56 3.25 3.26	3.78 3.80 3.78 3.78 3.43 3.27 3.30	3.91 4.38 3.91 3.89 3.64 3.47 3.93	3.80 4.14 3.80 3.64 3.40 3.46 3.80	4.06 4.51 4.06 3.87 3.54 3.68 4.14	4.05 4.19 4.05 3.92 3.62 3.47 3.60	6.61 6.69 6.61 6.49 4.84 4.56 4.64	6.27 6.60 6.27 6.26 4.75 4.37	5.33 5.56 5.33 5.32 3.97 3.82 4.05
Day Ahead Market 10 Min Spin Long Island (K) 10 Min Spin NYC (J) 10 Min Spin SENY (GHI) 10 Min Spin East (F) 10 Min Spin West (ABCDE) 10 Min Non Synch Long Island (K) 10 Min Non Synch NYC (J) 10 Min Non Synch SENY (GHI)	4.61 4.68 4.61 4.61 4.01 3.32 3.40 3.32	7.85 8.01 7.85 7.85 6.68 5.58 5.74 5.58	4.46 4.46 4.46 4.07 3.60 3.60 3.60	3.80 3.81 3.80 3.80 3.56 3.25 3.26 3.25	3.78 3.80 3.78 3.78 3.43 3.27 3.30 3.27	3.91 4.38 3.91 3.89 3.64 3.47 3.93 3.47	3.80 4.14 3.80 3.64 3.40 3.46 3.80 3.46	4.06 4.51 4.06 3.87 3.54 3.68 4.14 3.68	4.05 4.19 4.05 3.92 3.62 3.47 3.60 3.47	6.61 6.69 6.61 6.49 4.84 4.56 4.64 4.56	6.27 6.60 6.27 6.26 4.75 4.37 4.69 4.37	5.33 5.56 5.33 5.32 3.97 3.82 4.05 3.82
Day Ahead Market 10 Min Spin Long Island (K) 10 Min Spin NYC (J) 10 Min Spin SENY (GHI) 10 Min Spin East (F) 10 Min Spin West (ABCDE) 10 Min Non Synch Long Island (K) 10 Min Non Synch NYC (J) 10 Min Non Synch SENY (GHI) 10 Min Non Synch East (F)	4.61 4.68 4.61 4.61 4.01 3.32 3.40 3.32 3.32	7.85 8.01 7.85 7.85 6.68 5.58 5.74 5.58 5.58	4.46 4.46 4.46 4.46 4.07 3.60 3.60 3.60 3.60	3.80 3.81 3.80 3.56 3.25 3.26 3.25 3.25 3.25	3.78 3.80 3.78 3.78 3.43 3.27 3.30 3.27 3.27	3.91 4.38 3.91 3.89 3.64 3.47 3.93 3.47 3.45	3.80 4.14 3.80 3.64 3.40 3.46 3.80 3.46 3.31	4.06 4.51 4.06 3.87 3.54 3.68 4.14 3.68 3.50	4.05 4.19 4.05 3.92 3.62 3.47 3.60 3.47 3.34	6.61 6.69 6.61 6.49 4.84 4.56 4.64 4.56	6.27 6.60 6.27 6.26 4.75 4.37 4.69 4.37 4.35	5.33 5.56 5.33 5.32 3.97 3.82 4.05 3.82 3.81
Day Ahead Market 10 Min Spin Long Island (K) 10 Min Spin NYC (J) 10 Min Spin SENY (GHI) 10 Min Spin East (F) 10 Min Spin West (ABCDE) 10 Min Non Synch Long Island (K) 10 Min Non Synch NYC (J) 10 Min Non Synch SENY (GHI) 10 Min Non Synch East (F) 10 Min Non Synch West (ABCDE)	4.61 4.68 4.61 4.61 4.01 3.32 3.40 3.32 3.32 3.22	7.85 8.01 7.85 7.85 6.68 5.58 5.74 5.58 5.58 5.58	4.46 4.46 4.46 4.07 3.60 3.60 3.60 3.57	3.80 3.81 3.80 3.56 3.25 3.26 3.25 3.25 3.19	3.78 3.80 3.78 3.78 3.43 3.27 3.30 3.27 3.27 3.17	3.91 4.38 3.91 3.89 3.64 3.47 3.93 3.47 3.45 3.31	3.80 4.14 3.80 3.64 3.40 3.46 3.80 3.46 3.31 3.19	4.06 4.51 4.06 3.87 3.54 3.68 4.14 3.68 3.50 3.31	4.05 4.19 4.05 3.92 3.62 3.47 3.60 3.47 3.34 3.27	6.61 6.69 6.61 6.49 4.84 4.56 4.64 4.56 4.44	6.27 6.60 6.27 6.26 4.75 4.37 4.69 4.37 4.35 4.01	5.33 5.56 5.33 5.32 3.97 3.82 4.05 3.82 3.81 3.70
Day Ahead Market 10 Min Spin Long Island (K) 10 Min Spin NYC (J) 10 Min Spin SENY (GHI) 10 Min Spin East (F) 10 Min Spin West (ABCDE) 10 Min Non Synch Long Island (K) 10 Min Non Synch NYC (J) 10 Min Non Synch SENY (GHI) 10 Min Non Synch East (F) 10 Min Non Synch West (ABCDE) 30 Min Long Island (K)	4.61 4.68 4.61 4.61 4.01 3.32 3.40 3.32 3.32 3.22 3.22	7.85 8.01 7.85 7.85 6.68 5.58 5.74 5.58 5.58 5.25	4.46 4.46 4.46 4.07 3.60 3.60 3.60 3.57 3.57	3.80 3.81 3.80 3.56 3.25 3.26 3.25 3.25 3.19 3.19	3.78 3.80 3.78 3.78 3.43 3.27 3.30 3.27 3.27 3.17 3.17	3.91 4.38 3.91 3.89 3.64 3.47 3.93 3.47 3.45 3.31 3.33	3.80 4.14 3.80 3.64 3.40 3.46 3.80 3.46 3.31 3.19 3.34	4.06 4.51 4.06 3.87 3.54 3.68 4.14 3.68 3.50 3.31 3.49	4.05 4.19 4.05 3.92 3.62 3.47 3.60 3.47 3.34 3.27 3.41	6.61 6.69 6.61 6.49 4.84 4.56 4.64 4.56 4.44 4.14	6.27 6.60 6.27 6.26 4.75 4.37 4.69 4.37 4.35 4.01	5.33 5.56 5.33 5.32 3.97 3.82 4.05 3.82 3.81 3.70 3.71
Day Ahead Market 10 Min Spin Long Island (K) 10 Min Spin NYC (J) 10 Min Spin SENY (GHI) 10 Min Spin East (F) 10 Min Spin West (ABCDE) 10 Min Non Synch Long Island (K) 10 Min Non Synch NYC (J) 10 Min Non Synch SENY (GHI) 10 Min Non Synch East (F) 10 Min Non Synch West (ABCDE) 30 Min Long Island (K) 30 Min NYC (J)	4.61 4.68 4.61 4.61 4.01 3.32 3.40 3.32 3.32 3.22 3.22 3.22	7.85 8.01 7.85 7.85 6.68 5.58 5.74 5.58 5.58 5.25 5.25	4.46 4.46 4.46 4.47 3.60 3.60 3.60 3.60 3.57 3.57	3.80 3.81 3.80 3.56 3.25 3.26 3.25 3.25 3.19 3.19 3.19	3.78 3.80 3.78 3.78 3.43 3.27 3.30 3.27 3.27 3.17 3.17	3.91 4.38 3.91 3.89 3.64 3.47 3.93 3.47 3.45 3.31 3.33 3.53	3.80 4.14 3.80 3.64 3.40 3.46 3.31 3.19 3.34 3.40	4.06 4.51 4.06 3.87 3.54 3.68 4.14 3.68 3.50 3.31 3.49 3.62	4.05 4.19 4.05 3.92 3.62 3.47 3.60 3.47 3.34 3.27 3.41 3.41	6.61 6.69 6.61 6.49 4.84 4.56 4.64 4.56 4.44 4.14 4.25 4.27	6.27 6.60 6.27 6.26 4.75 4.37 4.69 4.37 4.35 4.01 4.02	5.33 5.56 5.33 5.32 3.97 3.82 4.05 3.82 3.81 3.70 3.71
Day Ahead Market 10 Min Spin Long Island (K) 10 Min Spin NYC (J) 10 Min Spin SENY (GHI) 10 Min Spin East (F) 10 Min Spin West (ABCDE) 10 Min Non Synch Long Island (K) 10 Min Non Synch NYC (J) 10 Min Non Synch SENY (GHI) 10 Min Non Synch East (F) 10 Min Non Synch West (ABCDE) 30 Min Long Island (K) 30 Min NYC (J) 30 Min SENY (GHI)	4.61 4.68 4.61 4.61 4.01 3.32 3.40 3.32 3.32 3.22 3.22 3.22 3.22	7.85 8.01 7.85 7.85 6.68 5.58 5.74 5.58 5.58 5.25 5.25 5.25	4.46 4.46 4.46 4.47 3.60 3.60 3.60 3.57 3.57 3.57	3.80 3.81 3.80 3.56 3.25 3.26 3.25 3.25 3.19 3.19 3.19 3.19	3.78 3.80 3.78 3.78 3.43 3.27 3.30 3.27 3.27 3.17 3.17 3.18 3.17	3.91 4.38 3.91 3.89 3.64 3.47 3.93 3.47 3.45 3.31 3.33 3.53 3.33	3.80 4.14 3.80 3.64 3.40 3.46 3.80 3.46 3.31 3.19 3.34 3.40 3.34	4.06 4.51 4.06 3.87 3.54 3.68 4.14 3.68 3.50 3.31 3.49 3.62 3.49	4.05 4.19 4.05 3.92 3.62 3.47 3.60 3.47 3.34 3.27 3.41 3.41	6.61 6.69 6.61 6.49 4.84 4.56 4.64 4.56 4.44 4.14 4.25 4.27 4.25	6.27 6.60 6.27 6.26 4.75 4.37 4.69 4.37 4.35 4.01 4.02 4.02	5.33 5.56 5.33 5.32 3.97 3.82 4.05 3.81 3.70 3.71 3.71
Day Ahead Market 10 Min Spin Long Island (K) 10 Min Spin NYC (J) 10 Min Spin SENY (GHI) 10 Min Spin East (F) 10 Min Spin West (ABCDE) 10 Min Non Synch Long Island (K) 10 Min Non Synch NYC (J) 10 Min Non Synch East (F) 10 Min Non Synch East (F) 10 Min Non Synch West (ABCDE) 30 Min Long Island (K) 30 Min NYC (J) 30 Min SENY (GHI) 30 Min SENY (GHI)	4.61 4.68 4.61 4.61 4.01 3.32 3.40 3.32 3.32 3.22 3.22 3.22 3.23 3.22	7.85 8.01 7.85 7.85 6.68 5.58 5.74 5.58 5.25 5.25 5.25 5.25 5.25	4.46 4.46 4.46 4.07 3.60 3.60 3.60 3.57 3.57 3.57 3.57	3.80 3.81 3.80 3.56 3.25 3.26 3.25 3.25 3.19 3.19 3.19 3.19 3.19	3.78 3.80 3.78 3.78 3.43 3.27 3.30 3.27 3.27 3.17 3.17 3.17 3.18 3.17	3.91 4.38 3.91 3.89 3.64 3.47 3.93 3.47 3.45 3.31 3.33 3.53 3.33 3.31	3.80 4.14 3.80 3.64 3.40 3.46 3.31 3.19 3.34 3.40 3.34 3.19	4.06 4.51 4.06 3.87 3.54 3.68 4.14 3.68 3.50 3.31 3.49 3.62 3.49 3.31	4.05 4.19 4.05 3.92 3.62 3.47 3.60 3.47 3.34 3.27 3.41 3.41 3.41 3.27	6.61 6.69 6.61 6.49 4.84 4.56 4.64 4.56 4.44 4.14 4.25 4.27 4.25 4.14	6.27 6.60 6.27 6.26 4.75 4.37 4.69 4.37 4.35 4.01 4.02 4.02 4.02 4.02	5.33 5.56 5.33 5.32 3.97 3.82 4.05 3.82 3.81 3.70 3.71 3.71 3.71
Day Ahead Market 10 Min Spin Long Island (K) 10 Min Spin NYC (J) 10 Min Spin SENY (GHI) 10 Min Spin East (F) 10 Min Spin West (ABCDE) 10 Min Non Synch Long Island (K) 10 Min Non Synch NYC (J) 10 Min Non Synch SENY (GHI) 10 Min Non Synch East (F) 10 Min Non Synch West (ABCDE) 30 Min Long Island (K) 30 Min NYC (J) 30 Min SENY (GHI)	4.61 4.68 4.61 4.61 4.01 3.32 3.40 3.32 3.32 3.22 3.22 3.22 3.22	7.85 8.01 7.85 7.85 6.68 5.58 5.74 5.58 5.58 5.25 5.25 5.25	4.46 4.46 4.46 4.47 3.60 3.60 3.60 3.57 3.57 3.57	3.80 3.81 3.80 3.56 3.25 3.26 3.25 3.25 3.19 3.19 3.19 3.19	3.78 3.80 3.78 3.78 3.43 3.27 3.30 3.27 3.27 3.17 3.17 3.18 3.17	3.91 4.38 3.91 3.89 3.64 3.47 3.93 3.47 3.45 3.31 3.33 3.53 3.33	3.80 4.14 3.80 3.64 3.40 3.46 3.80 3.46 3.31 3.19 3.34 3.40 3.34	4.06 4.51 4.06 3.87 3.54 3.68 4.14 3.68 3.50 3.31 3.49 3.62 3.49	4.05 4.19 4.05 3.92 3.62 3.47 3.60 3.47 3.34 3.27 3.41 3.41	6.61 6.69 6.61 6.49 4.84 4.56 4.64 4.56 4.44 4.14 4.25 4.27 4.25	6.27 6.60 6.27 6.26 4.75 4.37 4.69 4.37 4.35 4.01 4.02 4.02	5.33 5.56 5.33 5.32 3.97 3.82 4.05 3.81 3.70 3.71 3.71

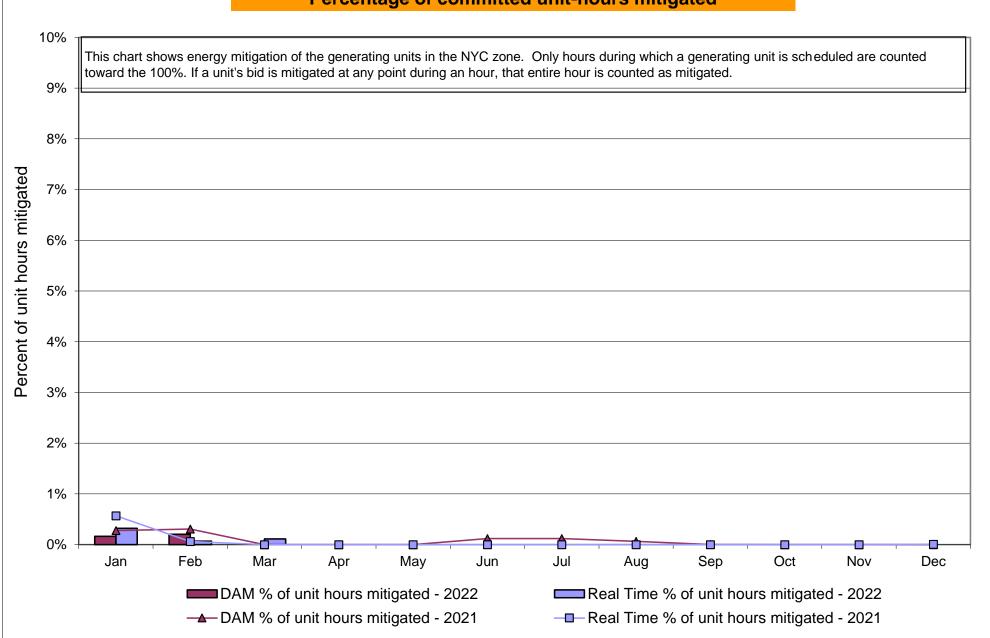
NYISO Markets Ancillary Services Statistics - Unweighted Price (\$/MWH) - RTC

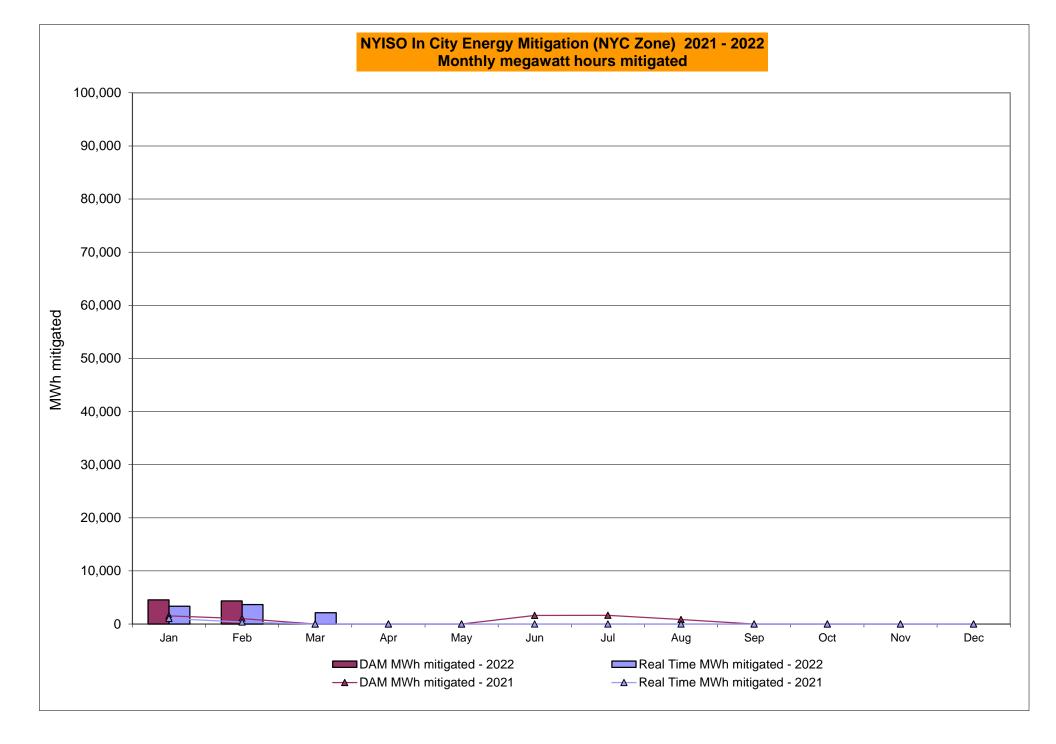
2022 RTC Market	<u>January</u>	<u>February</u>	<u>March</u>	<u>April</u>	<u>May</u>	<u>June</u>	<u>July</u>	<u>August</u>	September	<u>October</u>	November	<u>December</u>
10 Min Spin Long Island (K)	11.75	7.55	4.73									
10 Min Spin Long Island (K)	11.75	7.55 7.81	4.73 4.92									
10 Min Spin NFC (3)	11.75	7.55	4.92 4.73									
10 Min Spin East (F)	11.68	7.55 7.55	4.73 4.71									
10 Min Spin West (ABCDE)	7.59	7.55 5.49	1.27									
10 Min Non Synch Long Island (K)			2.97									
	3.67	0.69										
10 Min Non Synch NYC (J)	3.67	0.95	3.16									
10 Min Non Synch SENY (GHI)	3.67	0.69	2.97									
10 Min Non Synch East (F)	3.60	0.69	2.96									
10 Min Non Synch West (ABCDE)	1.79	0.24	0.29									
30 Min Long Island (K)	1.55	0.24	0.31									
30 Min NYC (J)	1.55	0.24	0.31									
30 Min SENY (GHI)	1.55	0.24	0.31									
30 Min East (F)	1.48	0.24	0.29									
30 Min West (ABCDE)	1.48	0.24	0.29									
Regulation	31.59	17.95	12.23									
NYCA Regulation Movement	0.16	0.17	0.14									
2021	<u>January</u>	<u>February</u>	<u>March</u>	<u>April</u>	<u>May</u>	<u>June</u>	<u>July</u>	<u>August</u>	<u>September</u>	October	November	<u>December</u>
RTC Market	· <u></u>	<u>-</u>				· 				·		·
RTC Market 10 Min Spin Long Island (K)	1.65	1.53	1.29	0.58	0.61	2.86	1.25	2.21	1.04	1.59	2.18	2.42
RTC Market 10 Min Spin Long Island (K) 10 Min Spin NYC (J)	1.65 1.65	1.53 1.53	1.29 1.29	0.58 0.58	0.61 0.91	2.86 4.26	1.25 1.34	2.21 2.59	1.04 1.37	1.59 1.63	2.18 2.48	2.42 2.48
RTC Market 10 Min Spin Long Island (K) 10 Min Spin NYC (J) 10 Min Spin SENY (GHI)	1.65 1.65 1.65	1.53 1.53 1.53	1.29 1.29 1.29	0.58 0.58 0.58	0.61 0.91 0.61	2.86 4.26 2.86	1.25 1.34 1.25	2.21 2.59 2.21	1.04 1.37 1.04	1.59 1.63 1.59	2.18 2.48 2.18	2.42 2.48 2.42
RTC Market 10 Min Spin Long Island (K) 10 Min Spin NYC (J) 10 Min Spin SENY (GHI) 10 Min Spin East (F)	1.65 1.65 1.65 1.65	1.53 1.53 1.53 1.53	1.29 1.29 1.29 1.29	0.58 0.58 0.58 0.58	0.61 0.91 0.61 0.61	2.86 4.26 2.86 2.73	1.25 1.34 1.25 1.14	2.21 2.59 2.21 2.01	1.04 1.37 1.04 0.64	1.59 1.63 1.59 1.57	2.18 2.48 2.18 2.18	2.42 2.48 2.42 2.42
RTC Market 10 Min Spin Long Island (K) 10 Min Spin NYC (J) 10 Min Spin SENY (GHI) 10 Min Spin East (F) 10 Min Spin West (ABCDE)	1.65 1.65 1.65 1.65 1.16	1.53 1.53 1.53 1.53 0.93	1.29 1.29 1.29 1.29 0.88	0.58 0.58 0.58 0.58 0.22	0.61 0.91 0.61 0.61 0.07	2.86 4.26 2.86 2.73 1.51	1.25 1.34 1.25 1.14 0.32	2.21 2.59 2.21 2.01 1.69	1.04 1.37 1.04 0.64 0.11	1.59 1.63 1.59 1.57 0.30	2.18 2.48 2.18 2.18 0.82	2.42 2.48 2.42 2.42 1.22
RTC Market 10 Min Spin Long Island (K) 10 Min Spin NYC (J) 10 Min Spin SENY (GHI) 10 Min Spin East (F) 10 Min Spin West (ABCDE) 10 Min Non Synch Long Island (K)	1.65 1.65 1.65 1.65 1.16 0.49	1.53 1.53 1.53 1.53 1.53 0.93 0.00	1.29 1.29 1.29 1.29 0.88 0.02	0.58 0.58 0.58 0.58 0.22 0.00	0.61 0.91 0.61 0.61 0.07 0.05	2.86 4.26 2.86 2.73 1.51 2.40	1.25 1.34 1.25 1.14 0.32 1.11	2.21 2.59 2.21 2.01 1.69 2.02	1.04 1.37 1.04 0.64 0.11 0.45	1.59 1.63 1.59 1.57 0.30 0.09	2.18 2.48 2.18 2.18 0.82 0.29	2.42 2.48 2.42 2.42 1.22 0.05
RTC Market 10 Min Spin Long Island (K) 10 Min Spin NYC (J) 10 Min Spin SENY (GHI) 10 Min Spin East (F) 10 Min Spin West (ABCDE) 10 Min Non Synch Long Island (K) 10 Min Non Synch NYC (J)	1.65 1.65 1.65 1.65 1.16 0.49 0.49	1.53 1.53 1.53 1.53 0.93 0.00 0.00	1.29 1.29 1.29 1.29 0.88 0.02 0.02	0.58 0.58 0.58 0.58 0.22 0.00	0.61 0.91 0.61 0.61 0.07 0.05 0.35	2.86 4.26 2.86 2.73 1.51 2.40 3.80	1.25 1.34 1.25 1.14 0.32 1.11 1.20	2.21 2.59 2.21 2.01 1.69 2.02 2.40	1.04 1.37 1.04 0.64 0.11 0.45 0.79	1.59 1.63 1.59 1.57 0.30 0.09 0.13	2.18 2.48 2.18 2.18 0.82 0.29 0.59	2.42 2.48 2.42 2.42 1.22 0.05 0.11
RTC Market 10 Min Spin Long Island (K) 10 Min Spin NYC (J) 10 Min Spin SENY (GHI) 10 Min Spin East (F) 10 Min Spin West (ABCDE) 10 Min Non Synch Long Island (K) 10 Min Non Synch NYC (J) 10 Min Non Synch SENY (GHI)	1.65 1.65 1.65 1.65 1.16 0.49 0.49	1.53 1.53 1.53 1.53 0.93 0.00 0.00	1.29 1.29 1.29 1.29 0.88 0.02 0.02	0.58 0.58 0.58 0.58 0.58 0.22 0.00 0.00	0.61 0.91 0.61 0.61 0.07 0.05 0.35 0.05	2.86 4.26 2.86 2.73 1.51 2.40 3.80 2.40	1.25 1.34 1.25 1.14 0.32 1.11	2.21 2.59 2.21 2.01 1.69 2.02 2.40 2.02	1.04 1.37 1.04 0.64 0.11 0.45	1.59 1.63 1.59 1.57 0.30 0.09 0.13 0.09	2.18 2.48 2.18 2.18 0.82 0.29 0.59 0.29	2.42 2.48 2.42 2.42 1.22 0.05 0.11 0.05
RTC Market 10 Min Spin Long Island (K) 10 Min Spin NYC (J) 10 Min Spin SENY (GHI) 10 Min Spin East (F) 10 Min Spin West (ABCDE) 10 Min Non Synch Long Island (K) 10 Min Non Synch NYC (J) 10 Min Non Synch SENY (GHI) 10 Min Non Synch East (F)	1.65 1.65 1.65 1.65 1.16 0.49 0.49 0.49	1.53 1.53 1.53 1.53 0.93 0.00 0.00	1.29 1.29 1.29 1.29 0.88 0.02 0.02	0.58 0.58 0.58 0.58 0.22 0.00	0.61 0.91 0.61 0.61 0.07 0.05 0.35	2.86 4.26 2.86 2.73 1.51 2.40 3.80 2.40 2.27	1.25 1.34 1.25 1.14 0.32 1.11 1.20	2.21 2.59 2.21 2.01 1.69 2.02 2.40 2.02 1.83	1.04 1.37 1.04 0.64 0.11 0.45 0.79	1.59 1.63 1.59 1.57 0.30 0.09 0.13 0.09 0.07	2.18 2.48 2.18 2.18 0.82 0.29 0.59	2.42 2.48 2.42 2.42 1.22 0.05 0.11
RTC Market 10 Min Spin Long Island (K) 10 Min Spin NYC (J) 10 Min Spin SENY (GHI) 10 Min Spin East (F) 10 Min Spin West (ABCDE) 10 Min Non Synch Long Island (K) 10 Min Non Synch NYC (J) 10 Min Non Synch SENY (GHI) 10 Min Non Synch East (F) 10 Min Non Synch West (ABCDE)	1.65 1.65 1.65 1.65 1.16 0.49 0.49 0.49 0.49	1.53 1.53 1.53 1.53 0.93 0.00 0.00 0.00 0.00 0.00	1.29 1.29 1.29 1.29 0.88 0.02 0.02 0.02 0.02 0.02	0.58 0.58 0.58 0.58 0.22 0.00 0.00 0.00 0.00	0.61 0.91 0.61 0.61 0.07 0.05 0.35 0.05 0.05	2.86 4.26 2.86 2.73 1.51 2.40 3.80 2.40 2.27 1.42	1.25 1.34 1.25 1.14 0.32 1.11 1.20 1.11 1.01 0.30	2.21 2.59 2.21 2.01 1.69 2.02 2.40 2.02 1.83 1.67	1.04 1.37 1.04 0.64 0.11 0.45 0.79 0.45 0.06	1.59 1.63 1.59 1.57 0.30 0.09 0.13 0.09 0.07 0.05	2.18 2.48 2.18 2.18 0.82 0.29 0.59 0.29 0.29 0.05	2.42 2.48 2.42 2.42 1.22 0.05 0.11 0.05 0.05 0.00
RTC Market 10 Min Spin Long Island (K) 10 Min Spin NYC (J) 10 Min Spin SENY (GHI) 10 Min Spin East (F) 10 Min Spin West (ABCDE) 10 Min Non Synch Long Island (K) 10 Min Non Synch NYC (J) 10 Min Non Synch SENY (GHI) 10 Min Non Synch East (F) 10 Min Non Synch West (ABCDE) 30 Min Long Island (K)	1.65 1.65 1.65 1.65 1.16 0.49 0.49 0.49	1.53 1.53 1.53 1.53 0.93 0.00 0.00 0.00 0.00	1.29 1.29 1.29 1.29 0.88 0.02 0.02 0.02	0.58 0.58 0.58 0.58 0.22 0.00 0.00 0.00	0.61 0.91 0.61 0.61 0.07 0.05 0.35 0.05	2.86 4.26 2.86 2.73 1.51 2.40 3.80 2.40 2.27	1.25 1.34 1.25 1.14 0.32 1.11 1.20 1.11	2.21 2.59 2.21 2.01 1.69 2.02 2.40 2.02 1.83	1.04 1.37 1.04 0.64 0.11 0.45 0.79 0.45 0.06	1.59 1.63 1.59 1.57 0.30 0.09 0.13 0.09 0.07	2.18 2.48 2.18 2.18 0.82 0.29 0.59 0.29	2.42 2.48 2.42 2.42 1.22 0.05 0.11 0.05 0.05
RTC Market 10 Min Spin Long Island (K) 10 Min Spin NYC (J) 10 Min Spin SENY (GHI) 10 Min Spin East (F) 10 Min Spin West (ABCDE) 10 Min Non Synch Long Island (K) 10 Min Non Synch NYC (J) 10 Min Non Synch SENY (GHI) 10 Min Non Synch East (F) 10 Min Non Synch West (ABCDE) 30 Min Long Island (K) 30 Min NYC (J)	1.65 1.65 1.65 1.65 1.16 0.49 0.49 0.49 0.49	1.53 1.53 1.53 1.53 0.93 0.00 0.00 0.00 0.00 0.00	1.29 1.29 1.29 1.29 0.88 0.02 0.02 0.02 0.02 0.02	0.58 0.58 0.58 0.58 0.22 0.00 0.00 0.00 0.00	0.61 0.91 0.61 0.61 0.07 0.05 0.35 0.05 0.05	2.86 4.26 2.86 2.73 1.51 2.40 3.80 2.40 2.27 1.42	1.25 1.34 1.25 1.14 0.32 1.11 1.20 1.11 1.01 0.30	2.21 2.59 2.21 2.01 1.69 2.02 2.40 2.02 1.83 1.67	1.04 1.37 1.04 0.64 0.11 0.45 0.79 0.45 0.06	1.59 1.63 1.59 1.57 0.30 0.09 0.13 0.09 0.07 0.05	2.18 2.48 2.18 2.18 0.82 0.29 0.59 0.29 0.29 0.05	2.42 2.48 2.42 2.42 1.22 0.05 0.11 0.05 0.05 0.00
RTC Market 10 Min Spin Long Island (K) 10 Min Spin NYC (J) 10 Min Spin SENY (GHI) 10 Min Spin East (F) 10 Min Spin West (ABCDE) 10 Min Non Synch Long Island (K) 10 Min Non Synch NYC (J) 10 Min Non Synch SENY (GHI) 10 Min Non Synch East (F) 10 Min Non Synch West (ABCDE) 30 Min Long Island (K) 30 Min NYC (J) 30 Min SENY (GHI)	1.65 1.65 1.65 1.65 1.16 0.49 0.49 0.49 0.49 0.26 0.10	1.53 1.53 1.53 1.53 0.93 0.00 0.00 0.00 0.00 0.00 0.00	1.29 1.29 1.29 1.29 0.88 0.02 0.02 0.02 0.02 0.01	0.58 0.58 0.58 0.58 0.22 0.00 0.00 0.00 0.00 0.00 0.00 0.0	0.61 0.91 0.61 0.61 0.07 0.05 0.35 0.05 0.05 0.00 0.00 0.12	2.86 4.26 2.86 2.73 1.51 2.40 3.80 2.40 2.27 1.42 1.56 2.34 1.56	1.25 1.34 1.25 1.14 0.32 1.11 1.20 1.11 1.01 0.30 0.36 0.37 0.36	2.21 2.59 2.21 2.01 1.69 2.02 2.40 2.02 1.83 1.67 1.86 1.90	1.04 1.37 1.04 0.64 0.11 0.45 0.79 0.45 0.06 0.04	1.59 1.63 1.59 1.57 0.30 0.09 0.13 0.09 0.07 0.05 0.07	2.18 2.48 2.18 0.82 0.29 0.59 0.29 0.05 0.05 0.05	2.42 2.48 2.42 2.42 1.22 0.05 0.11 0.05 0.05 0.00 0.00
RTC Market 10 Min Spin Long Island (K) 10 Min Spin NYC (J) 10 Min Spin SENY (GHI) 10 Min Spin East (F) 10 Min Spin West (ABCDE) 10 Min Non Synch Long Island (K) 10 Min Non Synch NYC (J) 10 Min Non Synch SENY (GHI) 10 Min Non Synch East (F) 10 Min Non Synch West (ABCDE) 30 Min Long Island (K) 30 Min NYC (J) 30 Min SENY (GHI) 30 Min SENY (GHI)	1.65 1.65 1.65 1.65 1.16 0.49 0.49 0.49 0.49 0.26 0.10	1.53 1.53 1.53 1.53 0.93 0.00 0.00 0.00 0.00 0.00 0.00 0.0	1.29 1.29 1.29 1.29 0.88 0.02 0.02 0.02 0.02 0.01 0.01	0.58 0.58 0.58 0.58 0.22 0.00 0.00 0.00 0.00 0.00 0.00	0.61 0.91 0.61 0.61 0.07 0.05 0.35 0.05 0.05 0.00 0.00	2.86 4.26 2.86 2.73 1.51 2.40 3.80 2.40 2.27 1.42 1.56 2.34	1.25 1.34 1.25 1.14 0.32 1.11 1.20 1.11 1.01 0.30 0.36 0.37	2.21 2.59 2.21 2.01 1.69 2.02 2.40 2.02 1.83 1.67 1.86 1.90	1.04 1.37 1.04 0.64 0.11 0.45 0.79 0.45 0.06 0.04 0.44	1.59 1.63 1.59 1.57 0.30 0.09 0.13 0.09 0.07 0.05 0.07	2.18 2.48 2.18 2.18 0.82 0.29 0.59 0.29 0.05 0.05	2.42 2.48 2.42 2.42 1.22 0.05 0.11 0.05 0.05 0.00 0.00
RTC Market 10 Min Spin Long Island (K) 10 Min Spin NYC (J) 10 Min Spin SENY (GHI) 10 Min Spin East (F) 10 Min Spin West (ABCDE) 10 Min Non Synch Long Island (K) 10 Min Non Synch NYC (J) 10 Min Non Synch SENY (GHI) 10 Min Non Synch East (F) 10 Min Non Synch West (ABCDE) 30 Min Long Island (K) 30 Min NYC (J) 30 Min SENY (GHI)	1.65 1.65 1.65 1.65 1.16 0.49 0.49 0.49 0.49 0.26 0.10	1.53 1.53 1.53 1.53 0.93 0.00 0.00 0.00 0.00 0.00 0.00 0.0	1.29 1.29 1.29 1.29 0.88 0.02 0.02 0.02 0.02 0.01 0.01	0.58 0.58 0.58 0.58 0.22 0.00 0.00 0.00 0.00 0.00 0.00 0.0	0.61 0.91 0.61 0.61 0.07 0.05 0.35 0.05 0.05 0.00 0.00 0.12	2.86 4.26 2.86 2.73 1.51 2.40 3.80 2.40 2.27 1.42 1.56 2.34 1.56	1.25 1.34 1.25 1.14 0.32 1.11 1.20 1.11 1.01 0.30 0.36 0.37 0.36	2.21 2.59 2.21 2.01 1.69 2.02 2.40 2.02 1.83 1.67 1.86 1.90	1.04 1.37 1.04 0.64 0.11 0.45 0.79 0.45 0.06 0.04 0.44	1.59 1.63 1.59 1.57 0.30 0.09 0.13 0.09 0.07 0.05 0.07	2.18 2.48 2.18 0.82 0.29 0.59 0.29 0.05 0.05 0.05	2.42 2.48 2.42 2.42 1.22 0.05 0.11 0.05 0.05 0.00 0.00
RTC Market 10 Min Spin Long Island (K) 10 Min Spin NYC (J) 10 Min Spin SENY (GHI) 10 Min Spin East (F) 10 Min Spin West (ABCDE) 10 Min Non Synch Long Island (K) 10 Min Non Synch NYC (J) 10 Min Non Synch SENY (GHI) 10 Min Non Synch East (F) 10 Min Non Synch West (ABCDE) 30 Min Long Island (K) 30 Min NYC (J) 30 Min SENY (GHI) 30 Min SENY (GHI)	1.65 1.65 1.65 1.65 1.16 0.49 0.49 0.49 0.26 0.10 0.10 0.10 0.10 0.10	1.53 1.53 1.53 1.53 0.93 0.00 0.00 0.00 0.00 0.00 0.00 0.0	1.29 1.29 1.29 1.29 0.88 0.02 0.02 0.02 0.02 0.01 0.01 0.01	0.58 0.58 0.58 0.58 0.22 0.00 0.00 0.00 0.00 0.00 0.00 0.0	0.61 0.91 0.61 0.61 0.07 0.05 0.35 0.05 0.05 0.00 0.00 0.12 0.00	2.86 4.26 2.86 2.73 1.51 2.40 3.80 2.40 2.27 1.42 1.56 2.34 1.56 1.42 1.42 6.69	1.25 1.34 1.25 1.14 0.32 1.11 1.20 1.11 1.01 0.30 0.36 0.37 0.36 0.26	2.21 2.59 2.21 2.01 1.69 2.02 2.40 2.02 1.83 1.67 1.86 1.90	1.04 1.37 1.04 0.64 0.11 0.45 0.79 0.45 0.06 0.04 0.44 0.46 0.44	1.59 1.63 1.59 1.57 0.30 0.09 0.13 0.09 0.07 0.05 0.07 0.07	2.18 2.48 2.18 2.18 0.82 0.29 0.59 0.29 0.05 0.05 0.05 0.05 0.05 0.05 9.37	2.42 2.48 2.42 2.42 1.22 0.05 0.11 0.05 0.05 0.00 0.00 0.00 0.00
RTC Market 10 Min Spin Long Island (K) 10 Min Spin NYC (J) 10 Min Spin SENY (GHI) 10 Min Spin East (F) 10 Min Spin West (ABCDE) 10 Min Non Synch Long Island (K) 10 Min Non Synch NYC (J) 10 Min Non Synch SENY (GHI) 10 Min Non Synch East (F) 10 Min Non Synch West (ABCDE) 30 Min Long Island (K) 30 Min NYC (J) 30 Min SENY (GHI) 30 Min SENY (GHI) 30 Min SENY (GHI)	1.65 1.65 1.65 1.65 1.16 0.49 0.49 0.49 0.26 0.10 0.10 0.10	1.53 1.53 1.53 1.53 0.93 0.00 0.00 0.00 0.00 0.00 0.00 0.0	1.29 1.29 1.29 1.29 0.88 0.02 0.02 0.02 0.01 0.01 0.01 0.01	0.58 0.58 0.58 0.58 0.58 0.22 0.00 0.00 0.00 0.00 0.00 0.00 0.0	0.61 0.91 0.61 0.61 0.07 0.05 0.35 0.05 0.05 0.00 0.00 0.12 0.00 0.00	2.86 4.26 2.86 2.73 1.51 2.40 3.80 2.40 2.27 1.42 1.56 2.34 1.56 1.42	1.25 1.34 1.25 1.14 0.32 1.11 1.20 1.11 1.01 0.30 0.36 0.37 0.36 0.26 0.26	2.21 2.59 2.21 2.01 1.69 2.02 2.40 2.02 1.83 1.67 1.86 1.90 1.86 1.67	1.04 1.37 1.04 0.64 0.11 0.45 0.79 0.45 0.06 0.04 0.44 0.46 0.44	1.59 1.63 1.59 1.57 0.30 0.09 0.13 0.09 0.07 0.05 0.07 0.07	2.18 2.48 2.18 2.18 0.82 0.29 0.59 0.29 0.05 0.05 0.05 0.05	2.42 2.48 2.42 2.42 1.22 0.05 0.11 0.05 0.00 0.00 0.00 0.00 0.00

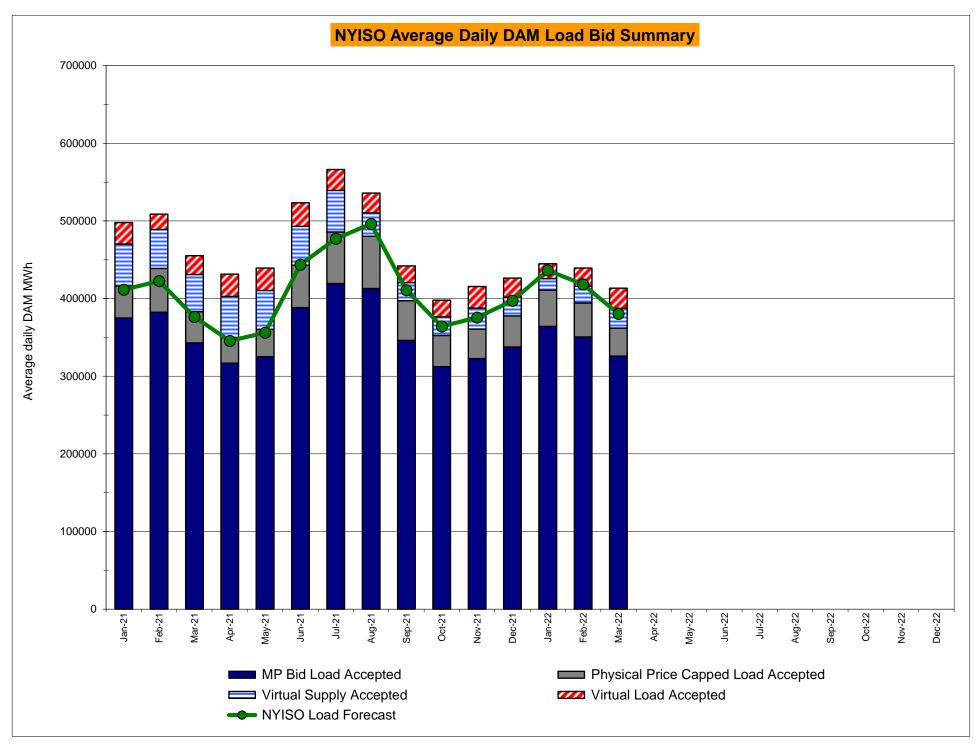
NYISO Markets Ancillary Services Statistics - Unweighted Price (\$/MWH) - RT

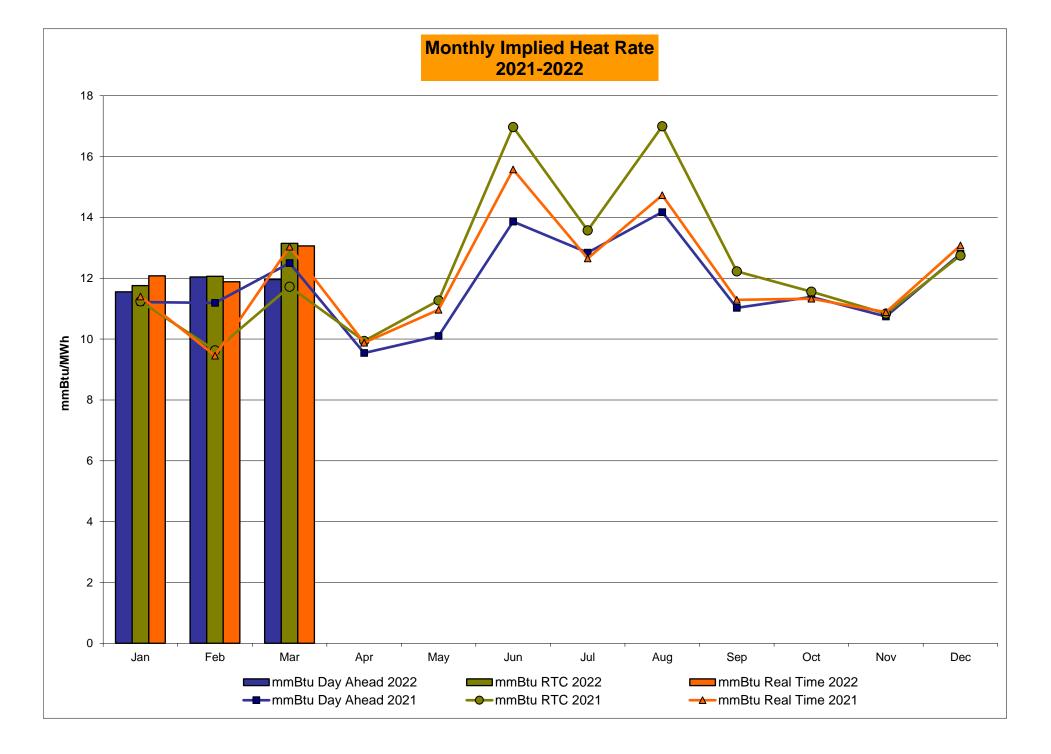
2022	<u>January</u>	<u>February</u>	<u>March</u>	<u>April</u>	<u>May</u>	<u>June</u>	<u>July</u>	<u>August</u>	<u>September</u>	October	<u>November</u>	December
Real Time Market												
10 Min Spin Long Island (K)	17.99	9.02	6.90									
10 Min Spin NYC (J)	18.04	9.27	7.04									
10 Min Spin SENY (GHI)	17.99	9.02	6.90									
10 Min Spin East (F)	17.97	9.02	6.90									
10 Min Spin West (ABCDE)	13.47	7.56	2.14									
10 Min Non Synch Long Island (K)	5.34	0.59	4.05									
10 Min Non Synch NYC (J)	5.40	0.84	4.19									
10 Min Non Synch SENY (GHI)	5.34	0.59	4.05									
10 Min Non Synch East (F)	5.33	0.59	4.05									
10 Min Non Synch West (ABCDE)	2.46	0.20	0.19									
30 Min Long Island (K)	1.42	0.20	0.16									
30 Min NYC (J)	1.42	0.20	0.16									
30 Min SENY (GHI)	1.42	0.20	0.16									
30 Min East (F)	1.41	0.20	0.16									
30 Min West (ABCDE)	1.41	0.20	0.16									
Regulation	33.92	18.10	11.81									
NYCA Regulation Movement	0.16	0.17	0.15									
2021	January	February	March	April	Mav	June	July	August	September	October	November	December
2021 Real Time Market	<u>January</u>	<u>February</u>	<u>March</u>	<u>April</u>	<u>May</u>	<u>June</u>	<u>July</u>	<u>August</u>	September	<u>October</u>	November	<u>December</u>
Real Time Market	· <u></u>		<u> </u>							· <u></u>		
Real Time Market 10 Min Spin Long Island (K)	3.75	2.96	3.57	1.51	0.90	2.38	1.67	1.38	0.80	2.62	4.53	4.99
Real Time Market 10 Min Spin Long Island (K) 10 Min Spin NYC (J)	3.75 3.75	2.96 2.96	3.57 3.57	1.51 1.51	0.90 1.16	2.38 3.77	1.67 1.78	1.38 1.71	0.80 1.13	2.62 2.70	4.53 4.90	4.99 5.07
Real Time Market 10 Min Spin Long Island (K) 10 Min Spin NYC (J) 10 Min Spin SENY (GHI)	3.75 3.75 3.75	2.96 2.96 2.96	3.57 3.57 3.57	1.51 1.51 1.51	0.90 1.16 0.90	2.38 3.77 2.38	1.67 1.78 1.67	1.38 1.71 1.38	0.80 1.13 0.80	2.62 2.70 2.62	4.53 4.90 4.53	4.99 5.07 4.99
Real Time Market 10 Min Spin Long Island (K) 10 Min Spin NYC (J) 10 Min Spin SENY (GHI) 10 Min Spin East (F)	3.75 3.75 3.75 3.75	2.96 2.96 2.96 2.96	3.57 3.57 3.57 3.57	1.51 1.51 1.51 1.51	0.90 1.16 0.90 0.90	2.38 3.77 2.38 2.35	1.67 1.78 1.67 1.60	1.38 1.71 1.38 1.28	0.80 1.13 0.80 0.52	2.62 2.70 2.62 2.59	4.53 4.90 4.53 4.53	4.99 5.07 4.99 4.99
Real Time Market 10 Min Spin Long Island (K) 10 Min Spin NYC (J) 10 Min Spin SENY (GHI) 10 Min Spin East (F) 10 Min Spin West (ABCDE)	3.75 3.75 3.75 3.75 2.64	2.96 2.96 2.96 2.96 2.03	3.57 3.57 3.57 3.57 2.78	1.51 1.51 1.51 1.51 0.49	0.90 1.16 0.90 0.90 0.15	2.38 3.77 2.38 2.35 1.25	1.67 1.78 1.67 1.60 0.39	1.38 1.71 1.38 1.28 0.99	0.80 1.13 0.80 0.52 0.16	2.62 2.70 2.62 2.59 1.01	4.53 4.90 4.53 4.53 2.75	4.99 5.07 4.99 4.99 3.49
Real Time Market 10 Min Spin Long Island (K) 10 Min Spin NYC (J) 10 Min Spin SENY (GHI) 10 Min Spin East (F) 10 Min Spin West (ABCDE) 10 Min Non Synch Long Island (K)	3.75 3.75 3.75 3.75 2.64 1.13	2.96 2.96 2.96 2.96 2.03 0.02	3.57 3.57 3.57 3.57 2.78 0.03	1.51 1.51 1.51 1.51 0.49 0.12	0.90 1.16 0.90 0.90 0.15 0.16	2.38 3.77 2.38 2.35 1.25 1.68	1.67 1.78 1.67 1.60 0.39 1.44	1.38 1.71 1.38 1.28 0.99 1.06	0.80 1.13 0.80 0.52 0.16 0.32	2.62 2.70 2.62 2.59 1.01 0.10	4.53 4.90 4.53 4.53 2.75 0.26	4.99 5.07 4.99 4.99 3.49 0.21
Real Time Market 10 Min Spin Long Island (K) 10 Min Spin NYC (J) 10 Min Spin SENY (GHI) 10 Min Spin East (F) 10 Min Spin West (ABCDE) 10 Min Non Synch Long Island (K) 10 Min Non Synch NYC (J)	3.75 3.75 3.75 3.75 2.64 1.13 1.13	2.96 2.96 2.96 2.96 2.03 0.02 0.02	3.57 3.57 3.57 3.57 2.78 0.03 0.03	1.51 1.51 1.51 1.51 0.49 0.12 0.12	0.90 1.16 0.90 0.90 0.15 0.16 0.42	2.38 3.77 2.38 2.35 1.25 1.68 3.07	1.67 1.78 1.67 1.60 0.39 1.44 1.56	1.38 1.71 1.38 1.28 0.99 1.06 1.39	0.80 1.13 0.80 0.52 0.16 0.32 0.64	2.62 2.70 2.62 2.59 1.01 0.10 0.18	4.53 4.90 4.53 4.53 2.75 0.26 0.63	4.99 5.07 4.99 4.99 3.49 0.21 0.29
Real Time Market 10 Min Spin Long Island (K) 10 Min Spin NYC (J) 10 Min Spin SENY (GHI) 10 Min Spin East (F) 10 Min Spin West (ABCDE) 10 Min Non Synch Long Island (K) 10 Min Non Synch NYC (J) 10 Min Non Synch SENY (GHI)	3.75 3.75 3.75 3.75 2.64 1.13 1.13	2.96 2.96 2.96 2.96 2.03 0.02 0.02	3.57 3.57 3.57 3.57 2.78 0.03 0.03	1.51 1.51 1.51 1.51 0.49 0.12 0.12 0.12	0.90 1.16 0.90 0.90 0.15 0.16 0.42 0.16	2.38 3.77 2.38 2.35 1.25 1.68 3.07 1.68	1.67 1.78 1.67 1.60 0.39 1.44 1.56	1.38 1.71 1.38 1.28 0.99 1.06 1.39	0.80 1.13 0.80 0.52 0.16 0.32 0.64 0.32	2.62 2.70 2.62 2.59 1.01 0.10 0.18 0.10	4.53 4.90 4.53 4.53 2.75 0.26 0.63 0.26	4.99 5.07 4.99 4.99 3.49 0.21 0.29
Real Time Market 10 Min Spin Long Island (K) 10 Min Spin NYC (J) 10 Min Spin SENY (GHI) 10 Min Spin East (F) 10 Min Spin West (ABCDE) 10 Min Non Synch Long Island (K) 10 Min Non Synch NYC (J) 10 Min Non Synch SENY (GHI) 10 Min Non Synch East (F)	3.75 3.75 3.75 3.75 2.64 1.13 1.13 1.13	2.96 2.96 2.96 2.96 2.03 0.02 0.02 0.02	3.57 3.57 3.57 3.57 2.78 0.03 0.03 0.03	1.51 1.51 1.51 1.51 0.49 0.12 0.12 0.12 0.12	0.90 1.16 0.90 0.90 0.15 0.16 0.42 0.16	2.38 3.77 2.38 2.35 1.25 1.68 3.07 1.68 1.65	1.67 1.78 1.67 1.60 0.39 1.44 1.56 1.44	1.38 1.71 1.38 1.28 0.99 1.06 1.39 1.06 0.97	0.80 1.13 0.80 0.52 0.16 0.32 0.64 0.32 0.04	2.62 2.70 2.62 2.59 1.01 0.10 0.18 0.10 0.07	4.53 4.90 4.53 4.53 2.75 0.26 0.63 0.26 0.26	4.99 5.07 4.99 4.99 3.49 0.21 0.29 0.21
Real Time Market 10 Min Spin Long Island (K) 10 Min Spin NYC (J) 10 Min Spin SENY (GHI) 10 Min Spin East (F) 10 Min Spin West (ABCDE) 10 Min Non Synch Long Island (K) 10 Min Non Synch NYC (J) 10 Min Non Synch SENY (GHI) 10 Min Non Synch East (F) 10 Min Non Synch West (ABCDE)	3.75 3.75 3.75 3.75 2.64 1.13 1.13 1.13 0.40	2.96 2.96 2.96 2.03 0.02 0.02 0.02 0.02 0.02	3.57 3.57 3.57 3.57 2.78 0.03 0.03 0.03 0.03 0.03	1.51 1.51 1.51 1.51 0.49 0.12 0.12 0.12 0.12 0.12	0.90 1.16 0.90 0.90 0.15 0.16 0.42 0.16 0.16 0.02	2.38 3.77 2.38 2.35 1.25 1.68 3.07 1.68 1.65 1.04	1.67 1.78 1.67 1.60 0.39 1.44 1.56 1.44 1.38 0.27	1.38 1.71 1.38 1.28 0.99 1.06 1.39 1.06 0.97 0.82	0.80 1.13 0.80 0.52 0.16 0.32 0.64 0.32 0.04	2.62 2.70 2.62 2.59 1.01 0.10 0.18 0.10 0.07 0.05	4.53 4.90 4.53 4.53 2.75 0.26 0.63 0.26 0.26 0.08	4.99 5.07 4.99 4.99 3.49 0.21 0.29 0.21 0.21 0.00
Real Time Market 10 Min Spin Long Island (K) 10 Min Spin NYC (J) 10 Min Spin SENY (GHI) 10 Min Spin East (F) 10 Min Spin West (ABCDE) 10 Min Non Synch Long Island (K) 10 Min Non Synch NYC (J) 10 Min Non Synch SENY (GHI) 10 Min Non Synch East (F) 10 Min Non Synch West (ABCDE) 30 Min Long Island (K)	3.75 3.75 3.75 3.75 2.64 1.13 1.13 1.13 0.40 0.05	2.96 2.96 2.96 2.03 0.02 0.02 0.02 0.02 0.00 0.00	3.57 3.57 3.57 3.57 2.78 0.03 0.03 0.03 0.03 0.02	1.51 1.51 1.51 1.51 0.49 0.12 0.12 0.12 0.12 0.00 0.00	0.90 1.16 0.90 0.90 0.15 0.16 0.42 0.16 0.16 0.02	2.38 3.77 2.38 2.35 1.25 1.68 3.07 1.68 1.65 1.04	1.67 1.78 1.67 1.60 0.39 1.44 1.56 1.44 1.38 0.27	1.38 1.71 1.38 1.28 0.99 1.06 1.39 1.06 0.97 0.82 0.91	0.80 1.13 0.80 0.52 0.16 0.32 0.64 0.32 0.04 0.03	2.62 2.70 2.62 2.59 1.01 0.10 0.18 0.10 0.07 0.05 0.08	4.53 4.90 4.53 4.53 2.75 0.26 0.63 0.26 0.26 0.08 0.08	4.99 5.07 4.99 4.99 3.49 0.21 0.29 0.21 0.21 0.00 0.00
Real Time Market 10 Min Spin Long Island (K) 10 Min Spin NYC (J) 10 Min Spin SENY (GHI) 10 Min Spin East (F) 10 Min Spin West (ABCDE) 10 Min Non Synch Long Island (K) 10 Min Non Synch NYC (J) 10 Min Non Synch SENY (GHI) 10 Min Non Synch East (F) 10 Min Non Synch West (ABCDE) 30 Min Long Island (K) 30 Min NYC (J)	3.75 3.75 3.75 3.75 2.64 1.13 1.13 1.13 0.40 0.05 0.05	2.96 2.96 2.96 2.96 2.03 0.02 0.02 0.02 0.02 0.00 0.00	3.57 3.57 3.57 3.57 2.78 0.03 0.03 0.03 0.03 0.02 0.02	1.51 1.51 1.51 1.51 0.49 0.12 0.12 0.12 0.12 0.00 0.00	0.90 1.16 0.90 0.90 0.15 0.16 0.42 0.16 0.16 0.02 0.02	2.38 3.77 2.38 2.35 1.25 1.68 3.07 1.68 1.65 1.04 1.06	1.67 1.78 1.67 1.60 0.39 1.44 1.56 1.44 1.38 0.27 0.35	1.38 1.71 1.38 1.28 0.99 1.06 1.39 1.06 0.97 0.82 0.91	0.80 1.13 0.80 0.52 0.16 0.32 0.64 0.32 0.04 0.03 0.31	2.62 2.70 2.62 2.59 1.01 0.10 0.18 0.10 0.07 0.05 0.08	4.53 4.90 4.53 4.53 2.75 0.26 0.63 0.26 0.26 0.08 0.08	4.99 5.07 4.99 4.99 3.49 0.21 0.29 0.21 0.21 0.00 0.00
Real Time Market 10 Min Spin Long Island (K) 10 Min Spin NYC (J) 10 Min Spin SENY (GHI) 10 Min Spin East (F) 10 Min Spin West (ABCDE) 10 Min Non Synch Long Island (K) 10 Min Non Synch NYC (J) 10 Min Non Synch SENY (GHI) 10 Min Non Synch East (F) 10 Min Non Synch West (ABCDE) 30 Min Long Island (K) 30 Min SENY (J)	3.75 3.75 3.75 3.75 2.64 1.13 1.13 1.13 0.40 0.05 0.05	2.96 2.96 2.96 2.96 2.03 0.02 0.02 0.02 0.02 0.00 0.00 0.00	3.57 3.57 3.57 3.57 2.78 0.03 0.03 0.03 0.03 0.02 0.02	1.51 1.51 1.51 1.51 0.49 0.12 0.12 0.12 0.12 0.00 0.00 0.00	0.90 1.16 0.90 0.90 0.15 0.16 0.42 0.16 0.16 0.02 0.02	2.38 3.77 2.38 2.35 1.25 1.68 3.07 1.68 1.65 1.04 1.06	1.67 1.78 1.67 1.60 0.39 1.44 1.56 1.44 1.38 0.27 0.35 0.36	1.38 1.71 1.38 1.28 0.99 1.06 1.39 1.06 0.97 0.82 0.91 0.93	0.80 1.13 0.80 0.52 0.16 0.32 0.64 0.32 0.04 0.03 0.31	2.62 2.70 2.62 2.59 1.01 0.10 0.18 0.10 0.07 0.05 0.08 0.08	4.53 4.90 4.53 4.53 2.75 0.26 0.63 0.26 0.26 0.08 0.08	4.99 5.07 4.99 4.99 3.49 0.21 0.29 0.21 0.00 0.00 0.00
Real Time Market 10 Min Spin Long Island (K) 10 Min Spin NYC (J) 10 Min Spin SENY (GHI) 10 Min Spin East (F) 10 Min Spin West (ABCDE) 10 Min Non Synch Long Island (K) 10 Min Non Synch NYC (J) 10 Min Non Synch SENY (GHI) 10 Min Non Synch East (F) 10 Min Non Synch West (ABCDE) 30 Min Long Island (K) 30 Min NYC (J) 30 Min SENY (GHI) 30 Min SENY (GHI)	3.75 3.75 3.75 3.75 2.64 1.13 1.13 1.13 0.40 0.05 0.05 0.05	2.96 2.96 2.96 2.96 2.03 0.02 0.02 0.02 0.02 0.00 0.00 0.00	3.57 3.57 3.57 3.57 2.78 0.03 0.03 0.03 0.03 0.02 0.02 0.02	1.51 1.51 1.51 1.51 0.49 0.12 0.12 0.12 0.12 0.00 0.00 0.00 0.00	0.90 1.16 0.90 0.90 0.15 0.16 0.42 0.16 0.016 0.02 0.02 0.02	2.38 3.77 2.38 2.35 1.25 1.68 3.07 1.68 1.65 1.04 1.06 1.84 1.06	1.67 1.78 1.67 1.60 0.39 1.44 1.56 1.44 1.38 0.27 0.35 0.35 0.36	1.38 1.71 1.38 1.28 0.99 1.06 1.39 1.06 0.97 0.82 0.91 0.93 0.91 0.82	0.80 1.13 0.80 0.52 0.16 0.32 0.64 0.32 0.04 0.03 0.31 0.31	2.62 2.70 2.62 2.59 1.01 0.10 0.18 0.10 0.07 0.05 0.08 0.08 0.08	4.53 4.90 4.53 4.53 2.75 0.26 0.63 0.26 0.08 0.08 0.08 0.08	4.99 5.07 4.99 4.99 3.49 0.21 0.29 0.21 0.00 0.00 0.00 0.00
Real Time Market 10 Min Spin Long Island (K) 10 Min Spin NYC (J) 10 Min Spin SENY (GHI) 10 Min Spin East (F) 10 Min Spin West (ABCDE) 10 Min Non Synch Long Island (K) 10 Min Non Synch NYC (J) 10 Min Non Synch SENY (GHI) 10 Min Non Synch East (F) 10 Min Non Synch West (ABCDE) 30 Min Long Island (K) 30 Min NYC (J) 30 Min SENY (GHI) 30 Min SENY (GHI) 30 Min SENY (GHI)	3.75 3.75 3.75 3.75 2.64 1.13 1.13 1.13 0.40 0.05 0.05 0.05	2.96 2.96 2.96 2.96 2.03 0.02 0.02 0.02 0.00 0.00 0.00 0.00	3.57 3.57 3.57 3.57 2.78 0.03 0.03 0.03 0.03 0.02 0.02 0.02	1.51 1.51 1.51 1.51 0.49 0.12 0.12 0.12 0.12 0.00 0.00 0.00 0.00	0.90 1.16 0.90 0.90 0.15 0.16 0.42 0.16 0.16 0.02 0.02 0.02	2.38 3.77 2.38 2.35 1.25 1.68 3.07 1.68 1.65 1.04 1.06 1.84 1.06 1.04	1.67 1.78 1.67 1.60 0.39 1.44 1.56 1.44 1.38 0.27 0.35 0.36 0.35 0.28	1.38 1.71 1.38 1.28 0.99 1.06 1.39 1.06 0.97 0.82 0.91 0.93 0.91 0.82 0.82	0.80 1.13 0.80 0.52 0.16 0.32 0.64 0.32 0.04 0.03 0.31 0.31 0.31 0.03	2.62 2.70 2.62 2.59 1.01 0.10 0.18 0.10 0.07 0.05 0.08 0.08 0.08 0.05	4.53 4.90 4.53 4.53 2.75 0.26 0.63 0.26 0.08 0.08 0.08 0.08 0.08	4.99 5.07 4.99 4.99 3.49 0.21 0.29 0.21 0.00 0.00 0.00 0.00 0.00
Real Time Market 10 Min Spin Long Island (K) 10 Min Spin NYC (J) 10 Min Spin SENY (GHI) 10 Min Spin East (F) 10 Min Spin West (ABCDE) 10 Min Non Synch Long Island (K) 10 Min Non Synch NYC (J) 10 Min Non Synch SENY (GHI) 10 Min Non Synch East (F) 10 Min Non Synch West (ABCDE) 30 Min Long Island (K) 30 Min NYC (J) 30 Min SENY (GHI) 30 Min SENY (GHI)	3.75 3.75 3.75 3.75 2.64 1.13 1.13 1.13 0.40 0.05 0.05 0.05	2.96 2.96 2.96 2.96 2.03 0.02 0.02 0.02 0.02 0.00 0.00 0.00	3.57 3.57 3.57 3.57 2.78 0.03 0.03 0.03 0.03 0.02 0.02 0.02	1.51 1.51 1.51 1.51 0.49 0.12 0.12 0.12 0.12 0.00 0.00 0.00 0.00	0.90 1.16 0.90 0.90 0.15 0.16 0.42 0.16 0.016 0.02 0.02 0.02	2.38 3.77 2.38 2.35 1.25 1.68 3.07 1.68 1.65 1.04 1.06 1.84 1.06	1.67 1.78 1.67 1.60 0.39 1.44 1.56 1.44 1.38 0.27 0.35 0.35 0.36	1.38 1.71 1.38 1.28 0.99 1.06 1.39 1.06 0.97 0.82 0.91 0.93 0.91 0.82	0.80 1.13 0.80 0.52 0.16 0.32 0.64 0.32 0.04 0.03 0.31 0.31	2.62 2.70 2.62 2.59 1.01 0.10 0.18 0.10 0.07 0.05 0.08 0.08 0.08	4.53 4.90 4.53 4.53 2.75 0.26 0.63 0.26 0.08 0.08 0.08 0.08	4.99 5.07 4.99 4.99 3.49 0.21 0.29 0.21 0.00 0.00 0.00 0.00

NYISO In City Energy Mitigation - AMP (NYC Zone) 2021 - 2022 Percentage of committed unit-hours mitigated

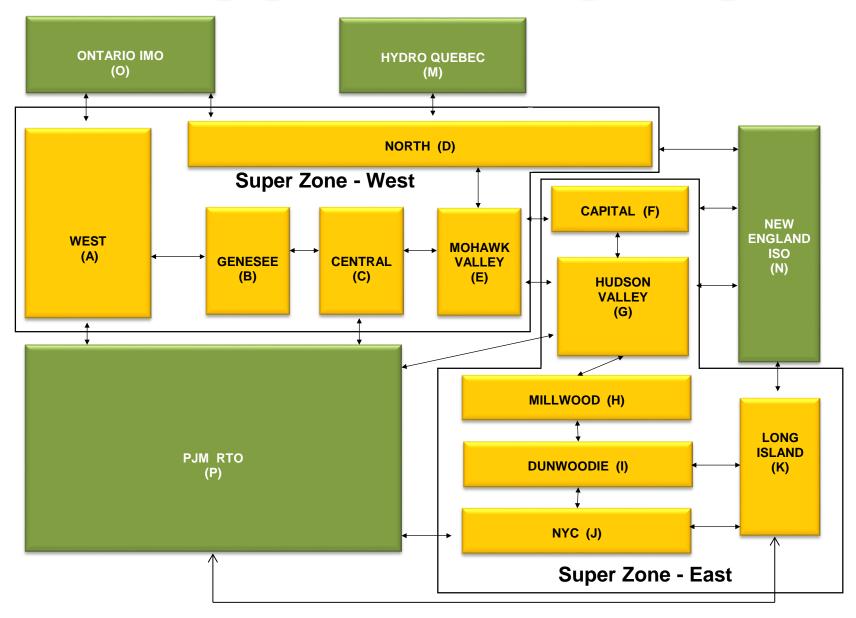








NYISO LBMP ZONES



Market Mitigation and Analysis Prepared: 4/7/2022 12:41 PM

Billing Codes for Chart C

Chart - C Category Name	Billing Code	Billing Category Name
Bid Production Cost Guarantee Balancing	81203	Balancing NYISO Bid Production Cost Guarantee - Internal Units
Bid Production Cost Guarantee Balancing	81204	Balancing NYISO Bid Production Cost Guarantee - External Units
Bid Production Cost Guarantee Balancing	81205	Balancing NYISO Bid Production Cost Guarantee Expenditure due to Curtailed Imports
Bid Production Cost Guarantee Balancing	81208	Balancing NYISO Bid Production Cost Guarantee - Internal Units
Bid Production Cost Guarantee Balancing	81209	Balancing NYISO Bid Production Cost Guarantee - External Units
Bid Production Cost Guarantee Balancing	81213	Balancing NYISO Bid Production Cost Guarantee Expenditure due to Curtailed Imports
Bid Production Cost Guarantee DAM	81201	DAM NYISO Bid Production Cost Guarantee - Internal Units
Bid Production Cost Guarantee DAM	84001	EDRP/SCR Demand Response - Local
Bid Production Cost Guarantee DAM	84101	EDRP/SCR Demand Response - NYISO Wide
Bid Production Cost Guarantee DAM	81401	DAM Price Responsive Load Program
Bid Production Cost Guarantee DAM	81202	DAM NYISO Bid Production Cost Guarantee - External Units
Bid Production Cost Guarantee DAM	81206	DAM NYISO Bid Production Cost Guarantee - Internal Units
Bid Production Cost Guarantee DAM	81207	DAM NYISO Bid Production Cost Guarantee - External Units
Bid Production Cost Guarantee DAM Virtual	81501	DAM Virtual Bid Production Cost Guarantee
DAM Contract Balancing	81315	DAM Contract Balancing
DAM Contract Balancing	81317	DAM Contract Balancing
Local Reliability Balancing	81002	Balancing Local Reliability Bid Production Cost Guarantee
Local Reliability Balancing	83901	Margin Restoration (MOB) Revenue
Local Reliability DAM	81001	DAM Local Reliability Bid Production Cost Guarantee
NYISO Cost of Operations	80901	NYISO Cost Of Operations
NYISO Cost of Operations	80902	NYISO Cost Of Operations
NYISO Cost of Operations	83501	NYISO Cost Of Operations
NYISO Cost of Operations	83502	NYISO Cost Of Operations
Residuals Balancing	81302	Balancing Market Energy Residual
Residuals Balancing	81304	Balancing Market Loss Residual
Residuals Balancing	81305	Balancing Market Congestion Balancing
Residuals Balancing	81306	Emergency Energy Purchases
Residuals Balancing	81307	Emergency Energy Sales
Residuals Balancing	81309	Balancing Market Energy Residual
Residuals Balancing	81311	Balancing Market Loss Residual
Residuals Balancing	81312	Balancing Market Congestion Balancing
Residuals Balancing	81313	Emergency Energy Purchases
Residuals Balancing	81314	Emergency Energy Sales
Residuals DAM	81301	Day Ahead Market Energy Residual
Residuals DAM	81303	Day Ahead Market Loss Residual
Residuals DAM	81308	Day Ahead Market Energy Residual
Residuals DAM	81310	Day Ahead Market Loss Residual

Our Mission & Vision



Mission

Ensure power system reliability and competitive markets for New York in a clean energy future



Vision

Working together with stakeholders to build the cleanest, most reliable electric system in the nation

